

# Can heterogeneous preferences stabilize endogenous fluctuations?

Stefano Bosi, Thomas Seegmuller

#### ▶ To cite this version:

Stefano Bosi, Thomas Seegmuller. Can heterogeneous preferences stabilize endogenous fluctuations?. 2006. halshs-00130200

### HAL Id: halshs-00130200 https://shs.hal.science/halshs-00130200

Submitted on 9 Feb 2007

**HAL** is a multi-disciplinary open access archive for the deposit and dissemination of scientific research documents, whether they are published or not. The documents may come from teaching and research institutions in France or abroad, or from public or private research centers. L'archive ouverte pluridisciplinaire **HAL**, est destinée au dépôt et à la diffusion de documents scientifiques de niveau recherche, publiés ou non, émanant des établissements d'enseignement et de recherche français ou étrangers, des laboratoires publics ou privés.



## Centre d'Economie de la Sorbonne UMR 8174





Can Heterogeneous Preferences Stabilize

**Endogenous Fluctuations ?** 

Stefano BOSI

Thomas SEEGMULLER

2006.82

Maison des Sciences Économiques, 106-112 boulevard de L'Hôpital, 75647 Paris Cedex 13 http://mse.univ-paris1.fr/Publicat.htm

## Can Heterogeneous Preferences Stabilize Endogenous Fluctuations?<sup>1</sup>

Stefano Bosi EQUIPPE, Département d'économie, Université de Lille 1, Bât. SH2, Cité Scientifique, 59655 Villeneuve d'Ascq Cedex, France. Tel: (33) 3 20 43 70 12 EPEE, Université d'Evry. E-mail: stefano.bosi@univ-lille1.fr.

Thomas Seegmuller CNRS and Panthéon Sorbonne Economie, Paris School of Economics, Université Paris 1, 106-112 Boulevard de l'Hôpital 75647 Paris Cedex 13, France. Tel: (33) 1 44 07 81 99 Fax: (33) 1 44 07 82 31 E-mail: seegmu@univ-paris1.fr

 $<sup>^1\,\</sup>rm We$  would like to thank Jean-Michel Grandmont for very helpful comments and suggestions. We also thank participants to conferences and seminars where this paper was presented. All remaining errors are our own.

#### Abstract

While most of the literature concerned with indeterminacy and endogenous cycles is based on the questionable assumption of a representative consumer, some recent works have investigated the role of heterogeneous agents on dynamics. This paper adds a contribution to the debate, highlighting the effects of heterogeneity in consumers' preferences within an overlapping generations economy with capital accumulation, endogenous labor supply and consumption in both periods. Using a mean-preserving approach to heterogeneity, we show that increasing the dispersion of propensities to save turns out to stabilize the macroeconomic volatility, by reducing the range of parameters compatible with indeterminacy and ruling out expectations-driven fluctuations under a sufficiently large heterogeneity.

*Keywords*: Endogenous fluctuations, heterogeneous preferences, mean-preserving dispersion, overlapping generations.

#### Résumé

Alors que la plus grande partie de la littérature sur l'indétermination et les cycles endogènes est basée sur l'hypothèse d'un consommateur représentatif, certains travaux récents se sont intéressés au rôle de l'hétérogénéité des agents sur la dynamique. Ce papier ajoute une contribution à ce débat, en mettant en lumière les effets de l'hétérogénéité des préférences dans un modèle à générations imbriquées avec accumulation de capital, offre de travail endogène et consommation aux deux périodes de vie. En utilisant une mesure de la dispersion qui garde la moyennne constante, nous montrons qu'une augmentation de la dispersion des propensions à épargner stabilise la volatilité macroéconomique, en réduisant l'espace des paramètres compatible avec l'indétermination de l'équilibre et en éliminant les fluctuations dues à la volatilité des anticipations des agents lorsque l'hétérogénéité est suffisamment importante.

*Mots-clés*: Fluctuations endogènes, préférences hétérogènes, dispersion préservant la moyenne, générations imbriquées.

JEL classification: C62, E32.

#### 1 Introduction

In the last two decades, several papers have been devoted to find conditions for indeterminacy and endogenous cycles in intertemporal general equilibrium models, and shed light on the relevant mechanisms.<sup>2</sup> One of the criticisms addressed to this literature concerns the assumption of a representative agent as average behavior either of an infinite-lived population or of a finite-horizon generation. How the dynamic properties of the model depend on such a reductive approach has been seldom accounted for.

Nevertheless, some recent papers have introduced heterogeneous infinitelived agents in dynamic models with capital accumulation. Ghiglino and Olszak-Duquenne (2001), Ghiglino (2005), Bosi and Seegmuller (2006) and Ghiglino and Venditti (2006) have focused on the role of consumers' diversity on the occurrence of optimal cycles, whereas Ghiglino and Sorger (2002) and Ghiglino and Olszak-Duquenne (2005) were mainly concerned with its influence on indeterminacy.<sup>3</sup> All these papers prove that heterogeneity matters for endogenous fluctuations, but no clear-cut results seem to emerge.

Similar conclusions hold in the overlapping generations literature. A reference is, for instance, Ghiglino and Tvede (1995) who study an exchange economy with many consumers and commodities.

In this paper, we take a step forward by analyzing an overlapping generations model with heterogeneous consumers and capital accumulation, and therefore connect the two previous types of contributions. The economy we care about is competitive, populated by consumers living two periods, supplying labor when young and consuming during their whole life span. As in d'Aspremont, Dos Santos Ferreira and Gérard-Varet (1995), Seegmuller (2004) and Lloyd-Braga, Nourry and Venditti (2006), preferences are homogeneous and non-separable in current and future consumption, but separable in leisure. These restrictions allow us to bring out parameters with economic significance and interpretation, such as the propensity to save or the elasticity of labor supply.

Heterogeneity in preferences has been less studied than heterogeneity in fundamentals such as technology or endowments in regard to dynamic consequences. To keep things as simple as possible, we introduce heterogeneity through two types of consumers who differ in their propensities to save. In order to assess the pure effect of heterogeneity on the occurrence of endogenous fluctuations, we adopt a mean-preserving approach, while increasing the consumers' dispersion. In a way, we also contribute to a recent debate on the existing link between indeterminacy and the degree of propensity to save in overlapping generations economies characterized by a representative consumer.<sup>4</sup>

<sup>&</sup>lt;sup>2</sup> For a survey, the reader is referred to Benhabib and Farmer (1999).

<sup>&</sup>lt;sup>3</sup>In order to account for binding finance or borrowing constraints, some economists have introduced another kind of heterogeneity, through the discount rates, in infinite-horizon models. See, among others, Woodford (1986), Becker and Foias (1987, 1994) and Sorger (1994).

<sup>&</sup>lt;sup>4</sup>Indeed, as it has been established by Cazzavillan and Pintus (2004, 2006), indeterminacy requires a sufficiently high propensity to save in economies with constant returns to scale or capital externalities, whereas it is no longer the case when labor externalities are at stake (Lloyd-Braga, Nourry and Venditti (2006)).

The geometrical method developed by Grandmont, Pintus and de Vilder (1998) is worthwhile to analyze the role of heterogeneity on the occurrence of local indeterminacy and local bifurcations. Under constant returns to scale, we find that increasing heterogeneity reduces the range of parameters (elasticity of labor supply, capital-labor substitution) such that indeterminacy occurs. In particular, fluctuations due to self-fulfilling prophecies no longer occur when the labor supply is sufficiently elastic. In addition, we prove that, beyond a threshold of saving rate dispersion, indeterminacy is definitely ruled out. We conclude that under constant returns, heterogeneity stabilizes endogenous fluctuations.

However, under constant returns and without heterogeneity, the emergence of endogenous fluctuations requires two quite restrictive conditions in overlapping generations economies: Namely, a weak substitution between capital and labor<sup>5</sup> and a high propensity to save<sup>6</sup>. Fortunately, Lloyd-Braga, Nourry and Venditti (2006) prove that these restrictions are no more needed in presence of productive labor externalities. So, on the one side, (mild) labor externalities make the parameters range more plausible, and on the other side, it allows us to check the robustness of results in economies characterized by increasing returns, even if expectations-driven fluctuations require slightly different conditions.

As a matter of fact, we show that indeterminacy becomes less likely under a higher degree of heterogeneity, because the range of parameters for indeterminacy shrinks. Moreover, as under constant returns, indeterminacy no longer occurs for a sufficiently elastic labor supply and it is ruled out when the dispersion of the propensities to save becomes large enough. Therefore, in contrast to most of the existing results, we provide clear-cut conditions about the influence of heterogeneity on endogenous fluctuations.

The paper is organized as follows. In the next section, we present the model and define the intertemporal equilibrium. Section 3 is devoted to the existence of a steady state. In section 4, we analyze the local dynamics assuming, at first, constant returns and, then, increasing returns. Concluding remarks are provided in section 5, while computational details are gathered in the Appendix.

#### 2 The model

Heterogeneity in consumers' preferences is introduced in a discrete time overlapping generations model with capital accumulation (t = 1, 2, ...). Markets are supposed to be perfectly competitive.

In contrast to the consumers' side, the production sector is homogeneous: A representative firm is supposed to produce a unique final good by means of a constant returns to scale technology which employs capital  $(k_{t-1})$  and labor  $(l_t)$ . Production is also affected by aggregate labor externalities  $\psi(l)$ .<sup>7</sup> The

 $<sup>^5\,{\</sup>rm This}$  assumption is not in accordance with some recent empirical studies. See, in particular, Duffy and Papageorgiou (2000).

<sup>&</sup>lt;sup>6</sup>This condition has been criticized, for instance, by Cazzavillan and Pintus (2004).

<sup>&</sup>lt;sup>7</sup>Capital externalities are not introduced in the economy because, as it is shown by Cazzavillan and Pintus (2006) and Lloyd-Braga, Nourry and Venditti (2006), they fail to promote

amount of final good  $y_t$ , yielded in period t, is given by  $y_t = A\psi(l_t) f(a_t) l_t$ , where A > 0 is a scaling parameter. f and  $a_t \equiv k_{t-1}/l_t$  represent an intensive production function and the capital intensity, respectively. On the technological side, we further assume:

**Assumption 1** The production function f(a) is continuous for  $a \ge 0$ , positivevalued and continuously differentiable as many times as needed for a > 0, with f''(a) < 0 < f'(a).

The externality function  $\psi(l)$  is continuous for  $l \ge 0$ , positive-valued and differentiable as many times as needed for l > 0. Moreover,  $\varepsilon_{\psi}(l) \equiv l\psi'(l)/\psi(l) \ge 0$ .

Notice that when  $\varepsilon_{\psi}(l) = 0$ , there are no externalities and returns to scale become constant, whereas under  $\varepsilon_{\psi}(l) > 0$ , returns to scale are increasing to a degree  $1 + \varepsilon_{\psi}(l)$ .

As usual, the representative firm maximizes the profit, which determines the real interest rate  $r_t$  and the real wage  $w_t$ . If we set  $\rho(a) \equiv f'(a)$  and  $\omega(a) \equiv f(a) - af'(a)$ , we get immediately:

$$r_{t} = A\psi(l_{t})\rho(a_{t}) \equiv r(k_{t-1}, l_{t})$$
  

$$w_{t} = A\psi(l_{t})\omega(a_{t}) \equiv w(k_{t-1}, l_{t})$$

Two identities of interest relate the elasticities of  $\rho$  and  $\omega$  to the capital share in total income  $\alpha(a) \equiv af'(a)/f(a) \in (0,1)$  and to the elasticity of capital-labor substitution  $\sigma(a) > 0$ .<sup>8</sup>

$$a\rho'(a) / \rho(a) = -[1 - \alpha(a)] / \sigma(a)$$
(1)

$$a\omega'(a) / \omega(a) = \alpha(a) / \sigma(a)$$
(2)

On the consumption side, there are overlapping generations of two-periodlived consumers. Population is constant and the total size of a generation is normalized to unity. In order to keep things as simple as possible, but without loosing generality, we reduce consumers' heterogeneity to two types of agents, labeled with i = 1, 2. We note  $\lambda_i \in [0, 1]$  the relative size of the *i*th class of consumers, which is held constant over time. By definition,  $\lambda_1 + \lambda_2 = 1$ . Each agent supplies labor only in the first period of life, saves through productive capital and consumes in both periods.<sup>9</sup> Preferences of a consumer of type *i* are summarized by a non-separable utility function in consumption of both periods, but separable in consumption and labor:

$$U_{i}(c_{i1t}, c_{i2t+1}) / B_{i} - v_{i}(l_{it})$$
(3)

endogenous fluctuations in overlapping generations models with consumption in both periods. <sup>8</sup>Identities (1) and (2) are straightforwardly deduced from  $1/\sigma(a) = a\omega'(a)/\omega(a) - a\rho'(a)/\rho(a)$  and  $\omega'(a) = -a\rho'(a)$ .

 $<sup>^{9}</sup>$  The length of a period (half a life) accounts for the full capital depreciation during the period.

where  $c_{i1t}$  ( $c_{i2t+1}$ ) is the consumption during the first (second) period of life,  $l_{it}$  the labor supply and  $B_i > 0$  a scaling parameter. The properties of the utility function are now specified.<sup>10</sup>

**Assumption 2** The function  $U_i(c_{i1}, c_{i2})$  is continuous for  $c_{i1} \ge 0$  and  $c_{i2} \ge 0$ with continuous derivatives of any required order for  $c_{i1} > 0$  and  $c_{i2} > 0$ . Moreover,  $U_i(c_{i1}, c_{i2})$  is increasing in  $c_{i1}$  and  $c_{i2}$ , strictly quasi-concave, homogeneous of degree one and such that the underlying indifference curves never cross the axes.

The function  $v_i(l_i)$  is continuous for  $0 \le l_i \le L_i$  with continuous derivatives of any required order for  $0 < l_i < L_i$ , where  $L_i$  denotes the positive, finite or even infinite, labor endowment. Furthermore, we assume that  $v_i(l_i)$  is increasing and convex, and satisfies  $\lim_{l_i \to 0} v'_i(l_i) = 0$  and  $\lim_{l_i \to L_i} v'_i(l_i) = +\infty$ .

In the youth, the labor income  $w_t l_{it}$  is consumed  $(c_{i1t})$  and saved  $(k_{it})$ . In the retirement age, the capital income  $r_{t+1}k_{it}$  is consumed  $(c_{i2t+1})$ . So, the *i*th type consumer faces two budget constraints:

$$c_{i1t} + k_{it} = w_t l_{it} \tag{4}$$

$$c_{i2t+1} = r_{t+1}k_{it}$$
 (5)

Consumer computes the optimal levels of consumption and saving by maximizing the utility function (3) under the budget constraints (4) and (5). Using the intertemporal condition:<sup>11</sup>

$$\frac{U_{i1}\left(c_{i1t}, c_{i2t+1}\right)}{U_{i2}\left(c_{i1t}, c_{i2t+1}\right)} = r_{t+1} \tag{6}$$

we find the optimal levels:

$$c_{i1t} = [1 - s_i (r_{t+1})] w_t l_{it}$$
(7)

$$c_{i2t+1} = r_{t+1}s_i(r_{t+1})w_t l_{it}$$
(8)

$$k_{it} = s_i \left( r_{t+1} \right) w_t l_{it} \tag{9}$$

where  $s_i(r_{t+1}) \in (0, 1)$  is the propensity to save and  $1 - s_i(r_{t+1})$  the propensity to consume (when young).<sup>12</sup> The consumption ratio becomes a function, say  $q_i$ , of the real interest rate

$$\frac{c_{i1t}}{c_{i2t+1}} = \frac{1 - s_i \left( r_{t+1} \right)}{s_i \left( r_{t+1} \right) r_{t+1}} \equiv q_i \left( r_{t+1} \right)$$

and the elasticity of intertemporal substitution  $\eta_i > 0$  can be viewed as elasticity of  $q_i$  (in absolute value):

$$\eta_i(r_{t+1}) = -\frac{q_i'(r_{t+1})r_{t+1}}{q_i(r_{t+1})} = 1 + \frac{s_i'(r_{t+1})r_{t+1}}{s_i(r_{t+1})[1 - s_i(r_{t+1})]}$$
(10)

<sup>&</sup>lt;sup>10</sup>Similar preferences have been used, among others, by d'Aspremont, Dos Santos Ferreira and Gérard-Varet (1995), Seegmuller (2004), Lloyd-Braga, Nourry and Venditti (2006).

<sup>&</sup>lt;sup>11</sup><sub>12</sub>Where  $U_{ij} \equiv \partial U_i(x_1, x_2) / \partial x_j$  denotes a marginal utility.

 $<sup>^{12}\,\</sup>mathrm{More}$  details are provided in the Appendix.

Of course,  $s_i$  is decreasing for  $0 < \eta_i < 1$  (intertemporal complementarity), increasing for  $\eta_i > 1$  (intertemporal substitutability) and constant for  $\eta_i = 1$ : Savings increase (decrease) with respect to the interest rate under intertemporal substitutability (complementarity), whereas they don't depend on  $r_{t+1}$  when  $\eta_i = 1$ .

Replacing (7) and (8) into the function  $U_i(c_{i1t}, c_{i2t+1})$ , we get also the consumption utility level for a unit of labor income  $w_t l_{it} = 1$ :  $U_i^*(r_{t+1})/B_i$  with  $U_i^*(r) \equiv U_i(1 - s_i(r), s_i(r)r)$ . As shown in the Appendix, the saving rate is also the elasticity of  $U_i^*$ :

$$rU_i^{*'}(r) / U_i^{*}(r) = s_i(r) \in (0,1)$$
(11)

By definition of  $U_i^*$ , the consumption-leisure arbitrage for a consumer of type i simplifies to:

$$U_i^*(r_{t+1}) w_t = B_i v_i'(l_{it})$$
(12)

Let  $\varepsilon_{v_i}(l_i) \equiv l_i v_i''(l_i) / v_i'(l_i) > 0$  be the elasticity of the marginal disutility of labor (Assumption 2): The labor supply increases in the real wage with elasticity  $1/\varepsilon_{v_i}(l_i)$ .

Since the aggregate capital is given by  $k_t = \lambda_1 k_{1t} + \lambda_2 k_{2t}$ , where  $k_{it}$  is determined by (9), we can define an intertemporal equilibrium as a sequence  $(k_{t-1}, l_t)_{t=1}^{\infty}$  that meets the following conditions:

$$k_{t} = [\lambda_{1}s_{1}(r(k_{t}, l_{t+1}))l_{1t} + \lambda_{2}s_{2}(r(k_{t}, l_{t+1}))l_{2t}]w(k_{t-1}, l_{t})$$
(13)

$$l_t = \lambda_1 l_{1t} + \lambda_2 l_{2t} \tag{14}$$

where the heterogeneous labor supplies are given by:

$$l_{it} \equiv v_i^{\prime -1} \left[ U_i^* \left( r \left( k_t, l_{t+1} \right) \right) w \left( k_{t-1}, l_t \right) / B_i \right] \equiv l_i \left( k_{t-1}, l_t, k_t, l_{t+1} \right)$$
(15)

We remark that the capital  $k_{t-1}$  is the predetermined variable of this twodimensional dynamic system (13)-(14). The intertemporal sequence of  $k_{t-1}$  and  $l_t$ , enables us to determine all the other variables, namely  $l_{it}$ ,  $k_{it}$ ,  $c_{i1t}$ ,  $c_{i2t}$ ,  $y_t$ .

In order to study the local dynamics and analyze the role of heterogeneity in preferences on the stability properties of the economy, we first establish the existence of a steady state and then we linearize the system in a neighborhood.

#### 3 Steady state

A stationary state of dynamic system (13)-(14) is a solution (k, l) of the system:

$$k = [\lambda_1 s_1 (r(k,l)) l_1 + \lambda_2 s_2 (r(k,l)) l_2] w(k,l)$$
(16)

$$l = \lambda_1 l_1 + \lambda_2 l_2 \tag{17}$$

 $\operatorname{with}$ 

$$l_{i} = v_{i}^{\prime - 1} \left[ U_{i}^{*} \left( r \left( k, l \right) \right) w \left( k, l \right) / B_{i} \right]$$
(18)

Following Cazzavillan, Lloyd-Braga and Pintus (1998), we prove the existence of a normalized steady state such that  $k = l_1 = l_2 = 1$ , that is l = 1, by setting appropriately the scaling parameters  $A, B_1, B_2 > 0.^{13}$ 

**Proposition 1** Under Assumptions 1 and 2, there exists a steady state of system (13)-(14) such that  $k = l_1 = l_2 = 1$ , and therefore l = 1, if and only if:

$$\lim_{A \to +\infty} g(A) > 1/(\psi(1)[f(1) - f'(1)])$$
(19)

where

$$g(A) \equiv A \left[ \lambda_1 s_1 \left( A \psi(1) f'(1) \right) + \lambda_2 s_2 \left( A \psi(1) f'(1) \right) \right]$$
(20)

and A,  $B_i$  are the unique solutions of:

$$g(A) = 1/(\psi(1)[f(1) - f'(1)])$$
(21)

$$B_{i} = U_{i}^{*}(r(1,1))w(1,1)/v_{i}'(1)$$
(22)

**Proof.** A steady state  $k = l_1 = l_2 = 1$  is defined by (21)-(22). To establish the existence of this steady state, we need to prove that there is a unique solution A > 0,  $B_i > 0$  to these equations. The function g(A) defined by (20) is continuous and increasing (see the Appendix) and  $\lim_{A\to 0} g(A) = 0$ . Therefore, according to inequality (19), there is a unique solution A > 0 to equation (21). Moreover, since  $U_i^*(r(1,1)) w(1,1) / v_i'(1) > 0$ , one can immediately see that there exist unique solutions  $B_i > 0$  to (22).

Throughout the rest of the paper, Proposition 1 will be supposed to hold and no longer referred.

#### 4 Local dynamics

In order to know how heterogeneity in consumers' preferences could affect the occurrence of endogenous fluctuations, we study the local dynamics. Two main findings deserve attention:

- An increase of heterogeneity in consumers' propensities to save stabilizes the economy by reducing the range of parameters compatible with the equilibrium multiplicity, and hence with fluctuations due to self-fulfilling expectations;
- A sufficiently important heterogeneity can definitely eliminate indeterminacy.

Local analysis consists in differentiating dynamic system (13)-(14) in a neighborhood of the steady state (k, l) = (1, 1) with  $l_1 = l_2 = 1$ . In what follows, we define  $\alpha \equiv \alpha(1), \ \sigma \equiv \sigma(1), \ \varepsilon_{\psi} \equiv \varepsilon_{\psi}(1), \ s_i \equiv s_i (A\psi(1) f'(1))$  and

<sup>&</sup>lt;sup>13</sup>For the sake of simplicity, we focus on the local dynamics around the normalized steady state without characterizing the possible existence of other stationary states.

 $\eta_i \equiv \eta_i (A\psi(1) f'(1))$ , while  $\varepsilon_{v_i}$  denotes the elasticity of  $v'_i(l_i)$  evaluated at the steady state.

Notice that propensities  $s_i$ , elasticities  $\eta_i$  and  $\varepsilon_{v_i}$  sum up the fundamental information about preferences and, therefore, about consumers' heterogeneity. For simplicity, we will focus on the case with no heterogeneity in the elasticities of labor disutility.<sup>14</sup> Finally, we also assume intertemporal substitutability between consumption in both periods for each type of agent.<sup>15</sup>

#### **Assumption 3** $\varepsilon_{v_1} = \varepsilon_{v_2} \equiv \varepsilon_v$ and $\eta_i \ge 1$ .

Denoting by J the Jacobian matrix evaluated at the steady state (k, l) = (1, 1), local dynamics are represented by a linear system  $(dk_t/k, dl_{t+1}/l)^T = J (dk_{t-1}/k, dl_t/l)^T$ .

In the sequel, we exploit the fact that the trace T and the determinant D of the Jacobian matrix are the sum and the product of the eigenvalues, respectively. Following Grandmont, Pintus and de Vilder (1998), the stability properties of the system, that is, the location of the eigenvalues with respect to the unit circle, will be characterized in the (T, D)-plane (see Figures 1-6). More precisely, we evaluate the characteristic polynomial  $P(\mu) \equiv \mu^2 - T\mu + D = 0$  at -1, 0, 1. On the line (AB), one eigenvalue is equal to -1, i.e., P(-1) = 1 + T + D = 0. On the line (AC), one eigenvalue is equal to 1, i.e., P(1) = 1 - T + D = 0. On the segment [BC], the two eigenvalues are complex conjugates with a unit modulus, i.e., D = 1 and |T| < 2. The steady state is a sink when D < 1and |T| < 1 + D. It is a saddle point when |1 + D| < |T|. It is a source otherwise. Therefore, the steady state is locally indeterminate if and only if (T, D) is inside the triangle (ABC) and is locally determinate otherwise. A transcritical bifurcation generically occurs when (T, D) crosses the line (AC), a flip bifurcation generically occurs when (T, D) crosses the line (AB), whereas a Hopf bifurcation generically emerges when (T, D) crosses the segment [BC].

The determinant D and the trace T of matrix J are given by:<sup>16</sup>

$$D = \frac{\alpha}{s} \frac{1 + \varepsilon_v}{1 - \alpha + \sigma \varepsilon_{\psi}} > 0 \tag{23}$$

$$T = \frac{\alpha + s (1 - \alpha) + (s - \sigma - \varepsilon_s) \varepsilon_{\psi} + [\sigma + (1 - \alpha) \varepsilon_s] \varepsilon_v + \left(1 - \alpha - \frac{\varepsilon_{\psi}}{\varepsilon_v}\right) \frac{h}{s}}{s (1 - \alpha + \sigma \varepsilon_{\psi})}$$
(24)

where:

<sup>&</sup>lt;sup>14</sup>Recently, Bosi and Seegmuller (2005) have characterized the role of heterogeneity in labor disutility on the occurrence of local indeterminacy in a closely related framework. Considering an overlapping generations model with consumption only in the second period of life, they have shown that consumers' preferences are summarized by a weighted elasticity of labor supply with respect to the real wage: In other terms, a mean-preserving increase of heterogeneity does not affect local dynamics.

<sup>&</sup>lt;sup>15</sup> A similar assumption is made by Cazzavillan and Pintus (2004, 2006) and Lloyd-Braga, Nourry and Venditti (2006).

<sup>&</sup>lt;sup>16</sup> More details are provided in the Appendix.

- $s \equiv \lambda_1 s_1 + \lambda_2 s_2$  is the average propensity to save weighted by the population sizes;
- $\varepsilon_s = \frac{\lambda_1 s_1}{\lambda_1 s_1 + \lambda_2 s_2} \varepsilon_{s_1} + \frac{\lambda_2 s_2}{\lambda_1 s_1 + \lambda_2 s_2} \varepsilon_{s_2}$  is the elasticity of the average saving rate s and can be reinterpreted as a weighted average of the individual elasticities  $\varepsilon_{s_i} \equiv r s'_i(r) / s_i(r) = (1 s_i) (\eta_i 1);$
- $h \equiv \lambda_1 (s_1 s)^2 + \lambda_2 (s_2 s)^2$  is the variance of the propensities to save.

To understand the role of heterogeneity in preferences on the local dynamics, we need to define a significant measure of heterogeneity and observe the consequences of raising this measure.

The propensity to save  $s_i$  is an informative parameter to capture the dynamic effect of preferences. As stressed by Cazzavillan and Pintus (2004, 2006) and Lloyd-Braga, Nourry and Venditti (2006), this parameter plays a key role on the occurrence of indeterminacy in overlapping generations economies with a representative consumer.<sup>17</sup>

To take one step forward, we address a worthwhile question: What are the implications on local indeterminacy when one raises the dispersion of saving rates in an economy with heterogeneous consumers? Since the most satisfactory way of appreciating the role heterogeneity is to keep the first order moments as given, we preserve explicitly the mean s of the propensities to save and the mean of their elasticities  $\varepsilon_s$ ,<sup>18</sup> while raising their variance h, our significant measure of heterogeneity.

The main results of the paper are proved in the following: More heterogeneity in consumers' preferences reduces the range of parameters for indeterminacy and can rule out endogenous fluctuations. The cases of constant and increasing returns to scale are successively studied.

#### 4.1 Constant returns ( $\varepsilon_{\psi} = 0$ )

Under constant returns to scale, the production sector does not benefit from labor externalities, *i.e.*,  $\varepsilon_{\psi} = 0$ . Local dynamics, that is, the occurrence of indeterminacy and endogenous cycles, are characterized through a raise of heterogeneity in preferences.

According to empirical estimates, the capital share in total income  $\alpha$  is supposed to be smaller than one half. In addition, we pay attention to a sufficiently high average propensity to save s and we assume the elasticities of intertemporal substitution  $\eta_i$  to be sufficiently close to one.

Assumption 4  $\alpha < 1/2$ ,  $\varepsilon_s < \alpha/(1-\alpha) < s$ .

<sup>&</sup>lt;sup>17</sup> In order to obtain indeterminacy, the propensity to save is required to be sufficiently high under constant returns to scale or capital externalities, while such restriction is no longer needed in the presence of labor externalities.

 $<sup>^{18}</sup>$  Note that keeping  $\varepsilon_s$  as constant is possible through an appropriate choice of  $\eta_1$  and  $\eta_2.$ 

Consider the general expressions (23) and (24) and let

$$D_0 \equiv \alpha / \left[ (1 - \alpha) s \right] \tag{25}$$

$$T_0 \equiv 1 + D_0 + h/s^2 \tag{26}$$

be the determinant and the trace when the labor supply is infinitely elastic  $(\varepsilon_v = 0)$  under constant returns  $(\varepsilon_{\psi} = 0)$ . Still using (23) and (24), the trace and the determinant can now be written as:

$$D = D_0 \left( 1 + \varepsilon_v \right) \tag{27}$$

$$T = T_0 + D_0 \varepsilon_v / S(\sigma) \tag{28}$$

where

$$S(\sigma) \equiv \alpha / \left[ \sigma + (1 - \alpha) \varepsilon_s \right]$$
<sup>(29)</sup>

When the bifurcation parameter  $\varepsilon_v$  varies from 0 to  $+\infty$ , the pair (T, D) describes a half-line  $\Delta_0$  in the (T, D)-plane, with origin  $(T_0, D_0)$  and slope  $S(\sigma)$ .

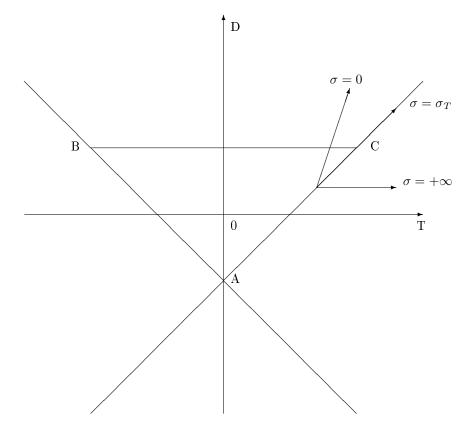


Figure 1: Constant returns ( $\varepsilon_{\psi} = 0$ ) and no heterogeneity (h = 0)

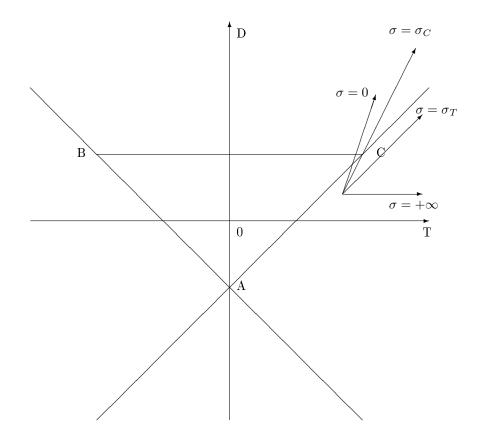


Figure 2: Constant returns ( $\varepsilon_{\psi} = 0$ ) and heterogeneity with h > 0 not too large

The origin  $(T_0, D_0)$  does not depend on  $\sigma$ , while  $D_0$  and the slope S don't depend on h (see (25), (26) and (29)). The two parameters  $\sigma$  and h characterize unambiguously the position of  $\Delta_0$ : When  $\sigma$  increases,  $\Delta_0$  makes a clockwise rotation around the invariant starting point  $(T_0, D_0)$ , while  $\Delta_0$  translates horizontally right toward when h increases.

More precisely, on the one hand, the slope  $S(\sigma)$  decreases from  $S(0) = \alpha / [(1 - \alpha) \varepsilon_s]$ , which is greater than 1 under Assumption 4, to 0, as long as  $\sigma$  tends to  $+\infty$ , and  $S(\sigma) = 1$  for  $\sigma = \alpha - (1 - \alpha) \varepsilon_s \equiv \sigma_T$ . On the other hand,  $T_0$  increases with h, while  $D_0$  remains invariant and belongs to (0, 1) under Assumption 4.

According to (26), without heterogeneity (h = 0) the starting point  $(T_0, D_0)$ is on the line (AC) between the horizontal axis and C. Moreover, when  $\sigma < \sigma_T$ , the half-line  $\Delta_0$  lies above the line (AC) and crosses the segment [BC] for  $\varepsilon_v = s (1 - \alpha) / \alpha - 1 \equiv \varepsilon_{v_H}$ , whereas  $\Delta_0$  lies below the line (AC) for all  $\sigma > \sigma_T$ (see Figure 1).

A degree of heterogeneity in the propensities to save, makes h strictly posi-

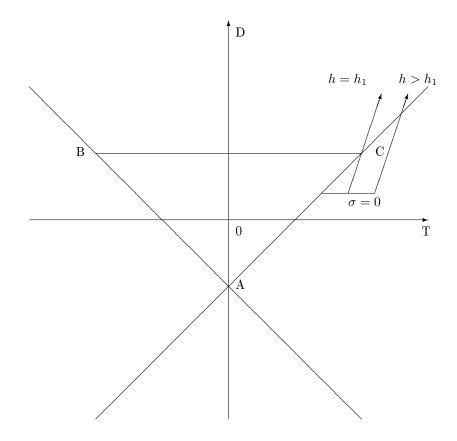


Figure 3: Constant returns ( $\varepsilon_{\psi} = 0$ ) and heterogeneity with  $h > h_1$ 

tive. The origin  $(T_0, D_0)$  turns out to lie below the line (AC).

First consider a slight degree of heterogeneity:

$$h < h_1 \equiv s \frac{1-\alpha}{\alpha} \left(s - \frac{\alpha}{1-\alpha}\right) \left(\frac{\alpha}{1-\alpha} - \varepsilon_s\right)$$

and define  $\varepsilon_{v_T} \equiv h(1-\alpha) / [s(\alpha - (1-\alpha)\varepsilon_s - \sigma)]$  as the bifurcation value for  $\varepsilon_v$  corresponding to the intersection of  $\Delta_0$  and (AC). We also note that the critical value of  $\sigma$  such that  $\Delta_0$  goes through C is given by:

$$\sigma_C \equiv \alpha - (1 - \alpha) \varepsilon_s - \frac{1 - \alpha}{s (1 - \alpha) / \alpha - 1} \frac{h}{s} \in (0, \sigma_T)$$

Therefore, when  $\sigma < \sigma_C$ , the half-line  $\Delta_0$ , which starts below the line (AC), first crosses (AC) below C and then the segment [BC]. When  $\sigma_C < \sigma < \sigma_T$ , the slope  $S(\sigma)$  remains greater than 1, but  $\Delta_0$  crosses now the line (AC) above C. Finally, when  $\sigma > \sigma_T$ , the slope  $S(\sigma)$  becomes smaller than 1 and  $\Delta_0$  lies entirely below the line (AC) (see Figure 2).

Assume now a higher degree of heterogeneity  $h \ge h_1$ : The critical value  $\sigma_C$  becomes negative. This means that, whatever  $\sigma$  (even close to 0), the halfline  $\Delta_0$  lies outside the triangle (ABC), on the right side of C (see Figure 3). Therefore, when  $\sigma < \sigma_T$ , the half-line  $\Delta_0$ , which starts below the line (AC), crosses (AC) above C. When  $\sigma \ge \sigma_T$ , as seen,  $\Delta_0$  lies entirely below (AC).

These results are summarized in the next proposition:

**Proposition 2** (Constant returns) If Assumptions 3-4 are satisfied, the following generically holds.

- 1. No heterogeneity (h = 0).
  - (i) When  $0 < \sigma < \sigma_T$ , the steady state is a sink for  $0 < \varepsilon_v < \varepsilon_{v_H}$ , undergoes a Hopf bifurcation at  $\varepsilon_v = \varepsilon_{v_H}$ , is a source for  $\varepsilon_v > \varepsilon_{v_H}$ .
  - (ii) When  $\sigma > \sigma_T$ , the steady state is a saddle for all  $\varepsilon_v > 0$ .
- 2. Moderate heterogeneity  $(0 < h < h_1)$ .
  - (i) When 0 < σ < σ<sub>C</sub>, the steady state is a saddle for 0 < ε<sub>v</sub> < ε<sub>vT</sub>, undergoes a transcritical bifurcation at ε<sub>v</sub> = ε<sub>vT</sub>, is a sink for ε<sub>vT</sub> < ε<sub>v</sub> < ε<sub>vH</sub>, undergoes a Hopf bifurcation at ε<sub>v</sub> = ε<sub>vH</sub>, is source for ε<sub>v</sub> > ε<sub>vH</sub>.
  - (ii) When  $\sigma_C < \sigma < \sigma_T$ , the steady state is a saddle for  $0 < \varepsilon_v < \varepsilon_{v_T}$ , undergoes a transcritical bifurcation at  $\varepsilon_v = \varepsilon_{v_T}$ , is a source for  $\varepsilon_v > \varepsilon_{v_T}$ .
  - (iii) When  $\sigma \geq \sigma_T$ , the steady state is a saddle for all  $\varepsilon_v > 0$ .
- 3. Large heterogeneity  $(h \ge h_1)$ .
  - (i) When  $0 < \sigma < \sigma_T$ , the steady state is a saddle for  $0 < \varepsilon_v < \varepsilon_{v_T}$ , undergoes a transcritical bifurcation at  $\varepsilon_v = \varepsilon_{v_T}$ , is a source for  $\varepsilon_v > \varepsilon_{v_T}$ .
  - (ii) When  $\sigma \geq \sigma_T$ , the steady state is a saddle for all  $\varepsilon_v > 0$ .

Proposition 2 shows that without heterogeneity in the propensities to save (case 1), expectations-driven fluctuations need not only a weak capital-labor substitution ( $\sigma < \sigma_T \leq \alpha$ ), but also a sufficiently elastic labor supply with respect to the real wage. In particular, indeterminacy can emerge under an infinitely elastic labor supply, that is, a linear disutility of labor ( $\varepsilon_v = 0$ ).

Under a moderate degree of heterogeneity (case 2), on one side, the emergence of endogenous fluctuations requires a weaker substitution between capital and labor ( $\sigma < \sigma_C < \sigma_T$ ). Furthermore, since  $\sigma_C$  linearly decreases with h, the larger the heterogeneity degree, the smaller the range of capital-labor substitution compatible with indeterminacy. On the other side, heterogeneity has also a negative effect on indeterminacy by reducing the range ( $\varepsilon_{v_T}, \varepsilon_{v_H}$ ), given  $\sigma < \sigma_C$ . If the higher bound  $\varepsilon_{v_H}$  does not depend on the degree of heterogeneity,<sup>19</sup> there is now a lower bound  $\varepsilon_{v_T} > 0$ , increasing with the level of heterogeneity. This means that endogenous fluctuations are no longer possible under highly or even infinitely elastic labor supply, in sharp contrast with most of the existing results, mainly found using one-sector models, which suggest that a more elastic labor supply promotes fluctuations due to animal spirits.

Eventually, when heterogeneity becomes sufficiently high (case 3), the occurrence of endogenous fluctuations is ruled out. In fact, indeterminacy (and Hopf bifurcations as well) no longer occurs, when the second order moment his higher than a threshold.<sup>20</sup>

We are now able to provide an interpretation of these results, by focusing on the existence of self-fulfilling expectations. For simplicity, we restrict our attention to the case where the propensities to save are constant, i.e.,  $\eta_1 = \eta_2 =$ 1, so entailing  $\varepsilon_s = 0$ . Assume that agents coordinate their expectations on an increase of the future real interest rate. Since  $dl_{it}/l_i = (s_i/\varepsilon_v) (dr_{t+1}/r)$ , each agent increases his labor supply. Therefore, the effect on the aggregate labor supply is determined by  $dl_t/l = \lambda_1 dl_{1t}/l_1 + \lambda_2 dl_{2t}/l_2 = (s/\varepsilon_v) (dr_{t+1}/r)$ . Noticing

$$k_t = (\lambda_1 s_1 l_{1t} + \lambda_2 s_2 l_{2t}) w_t$$

we observe that an increase of labor supply of each type of agent has two effects on capital accumulation, one through the individual labor supplies and their impacts on the terms in parentheses, another one through the aggregate labor supply and its impact on the wage. Taking into account these two channels and following an increase of the expected real interest rate, the variation of capital accumulation depends on two opposite effects defined by:

1.  $\frac{dk_t}{k} = \left(\frac{s}{\varepsilon_v} + \frac{h}{s\varepsilon_v}\right) \frac{dr_{t+1}}{r};$ 2.  $\frac{dk_t}{k} = -\frac{\alpha}{\sigma} \frac{s}{\varepsilon_v} \frac{dr_{t+1}}{r}.$ 

Expectations are self-fulfilling if capital accumulation reduces, because, in this case, the future real interest rate increases. Therefore, the second (negative) effect has to dominate the first one. Without heterogeneity (h = 0), this requires  $\sigma < \sigma_T = \alpha$ . However, increasing heterogeneity (h > 0) reinforces the first effect which promotes determinacy. This explains why, when consumers are heterogeneous, indeterminacy requires more restrictive conditions and can be even ruled out. One can further notice that, by direct inspection of the first effect, the smaller  $\varepsilon_v$ , the more stringent the impact of heterogeneity.

As we have seen, the occurrence of endogenous fluctuations under constant returns to scale requires at least two demanding conditions. On one hand, one need a sufficiently weak substitution between capital and labor, which is not in accordance with empirical results (see Duffy and Papageorgiou (2000)). As

<sup>&</sup>lt;sup>19</sup>The invariance of  $\varepsilon_{v_H}$  entails also that the instability range  $(\varepsilon_{v_H}, +\infty)$  does not widen.

<sup>&</sup>lt;sup>20</sup>We remark that, since  $0 < s_i < 1$ , h is strictly less than 1/4 and thus the result established in the third case of Proposition 2 matters, if either s or  $\varepsilon_s$  remain close to the bound  $\alpha/(1-\alpha)$ , in order to ensure that  $h_1 < 1/4$ .

shown in Lloyd-Braga, Nourry and Venditti (2006), this condition is no longer required as soon as labor externalities are introduced in the production sector. On the other hand, a too high propensity to save is open to criticism as well.<sup>21</sup> However, as stressed also by Lloyd-Braga, Nourry and Venditti (2006), under productive labor externalities, this assumption is no longer needed.

So there are at least two good reasons to study the case where returns to scale are increasing under the effect of labor externalities and to check the robustness of the findings obtained under constant returns.

#### 4.2 Increasing returns $(\varepsilon_{\psi} > 0)$

Henceforth, we assume  $\varepsilon_{\psi} > 0$  involving positive externalities and increasing returns. In order to verify the robustness of our results, namely the positive role of heterogeneity in preferences for equilibrium determinacy, we study how local dynamics and the stability properties of the steady state vary in response to a mean-preserving change in h, the variance of saving rates.

To keep matters as simple as possible, not only we maintain Assumption 3, but also we assume an average propensity to save neither too low nor too high (as suggested by empirical evidence). In addition, according to the empirical literature, a too weak capital-labor substitution is excluded (see Duffy and Papageorgiou (2000)) and, as under constant returns to scale, a too large intertemporal substitution is not allowed.

Assumption 5 Let  $\varepsilon_s < s < \alpha/(1-\alpha)$  with  $s > 1-(3-\sqrt{1+8\alpha})/[2(1-\alpha)]$ , and  $\sigma > \max \{\alpha - (1-\alpha)\varepsilon_s, (s-\varepsilon_s)/(1-s)\}.$ 

As above, we characterize the stability properties of the steady state and the occurrence of bifurcations in the (T, D)-plane and we choose  $\varepsilon_v \in (0, +\infty)$ as bifurcation parameter to handle.

The analysis is made more difficult by the non-linear term  $\varepsilon_{\psi}/\varepsilon_{v}$  appearing in (24). A direct inspection of (23) and (24) tells us that, as  $\varepsilon_{v}$  varies, (T, D)describes two different kind of curves for h = 0 and h > 0. In the first case, the locus is a half-line, whereas in the second one, it becomes a branch of hyperbole. For the sake of clarity, it is appropriate to study first local dynamics without heterogeneity and then to stress the main differences arising when h becomes strictly positive.

#### 4.2.1 Representative agent (h = 0)

Assuming h = 0, let

$$D_{1} = \alpha / [s (1 - \alpha + \sigma \varepsilon_{\psi})]$$

$$T_{1} = 1 + D_{1} (1 - \varepsilon_{\psi} [\sigma (1 + s) + \varepsilon_{s} - s] / \alpha)$$
(30)

<sup>&</sup>lt;sup>21</sup>See, among others, Cazzavillan and Pintus (2004).

be the trace and the determinant when  $\varepsilon_v = 0$  (infinitely elastic labor supply). Using (23) and (24), the determinant D and the trace T simplify:

$$D = D_1 \left( 1 + \varepsilon_v \right) \tag{31}$$

$$T = T_1 + D_1 \varepsilon_v / S(\sigma) \tag{32}$$

where  $S(\sigma)$  is still given by (29). When  $\varepsilon_v$  increases from 0 to  $+\infty$ , (T, D) describes a half-line  $\Delta_1$  with origin  $(T_1, D_1)$  and slope  $S(\sigma)$ , which is given by (29) and belongs to (0, 1) under Assumption 5.

We compute two critical degrees of externality:

$$\begin{array}{ll} \varepsilon_{\psi_{H}} & \equiv & \left[\alpha - s\left(1 - \alpha\right)\right] / \left(\sigma s\right) \\ \varepsilon_{\psi_{F}} & \equiv & 2\left[\alpha + s\left(1 - \alpha\right)\right] / \left[\sigma\left(1 - s\right) + \varepsilon_{s} - s\right] \end{array}$$

First we notice that Assumption 5 ensures  $\varepsilon_{\psi_H} < \varepsilon_{\psi_F}$ .<sup>22</sup> Moreover,

$$1 - T_1 + D_1 = \varepsilon_{\psi} \left[ \sigma \left( 1 + s \right) + \varepsilon_s - s \right] D_1 / \alpha \tag{33}$$

$$1 + T_1 + D_1 = \left(\varepsilon_{\psi_F} - \varepsilon_{\psi}\right) \left[\sigma \left(1 - s\right) + \varepsilon_s - s\right] D_1 / \alpha \tag{34}$$

In order to locate the origin of  $\Delta_1$ , we find from (31) that  $D_1$  belongs to (0, 1) when  $\varepsilon_{\psi_H} < \varepsilon_{\psi}$ . The last inequality in Assumption 5 implies that the right-hand sides of (33) and (34) are positive if  $\varepsilon_{\psi} > 0$  and  $\varepsilon_{\psi} < \varepsilon_{\psi_F}$ , respectively. So when  $\varepsilon_{\psi_H} < \varepsilon_{\psi} < \varepsilon_{\psi_F}$ , the starting point  $(T_1, D_1)$  lies above the horizontal axis inside (ABC) and, since T and D are both increasing in  $\varepsilon_v$  and the slope of  $\Delta_1$  belongs to (0, 1), the half-line  $\Delta_1$  crosses the line (AC) or the segment [BC].

In what follows, we define  $\varepsilon_{v_H}$  and  $\varepsilon_{v_T}$  the critical values of  $\varepsilon_v$  such that D = 1 and 1 - T + D = 0, respectively. From (31)-(32), it follows that:

$$\varepsilon_{v_H} \equiv s \left(1 - \alpha + \sigma \varepsilon_{\psi}\right) / \alpha - 1 = 1/D_1 - 1$$
 (35)

$$\varepsilon_{v_T} \equiv \varepsilon_{\psi} \left[ \sigma \left( 1 + s \right) + \varepsilon_s - s \right] / \left[ \sigma + \left( 1 - \alpha \right) \varepsilon_s - \alpha \right]$$
(36)

We notice that  $\varepsilon_{v_H} < \varepsilon_{v_T}$  if and only if:

$$\varepsilon_{\psi} \left[ s\sigma - \alpha \frac{\sigma \left( 1 + s \right) + \varepsilon_{s} - s}{\sigma + \left( 1 - \alpha \right) \varepsilon_{s} - \alpha} \right] < \alpha - s \left( 1 - \alpha \right)$$
(37)

Under condition (37), the half-line lies above C, *i.e.*,  $\Delta_1$  crosses the segment [BC] before the line (AC) (see Figure 4).<sup>23</sup>

We can now summarize the conditions for indeterminacy and endogenous cycles when there is no heterogeneity in the propensities to save, *i.e.*, h = 0.

 $<sup>\</sup>overline{\frac{22 \text{ The inequality } \varepsilon_{\psi_H} < \varepsilon_{\psi_F}}_{\sigma \left[(1-\alpha) s^2 + (1+2\alpha) s - \alpha\right]} < \varepsilon_{\psi_F} \text{ is equivalent to } (s-\varepsilon_s) \left[s \left(1-\alpha\right) - \alpha\right] < \sigma \left[(1-\alpha) s^2 + (1+2\alpha) s - \alpha\right].$  Under Assumption 5, the left-hand side is strictly negative, while the right-hand side is strictly positive.

<sup>&</sup>lt;sup>23</sup>We observe that inequality (37) is compatible with  $\varepsilon_{\psi_H} < \varepsilon_{\psi}$ .

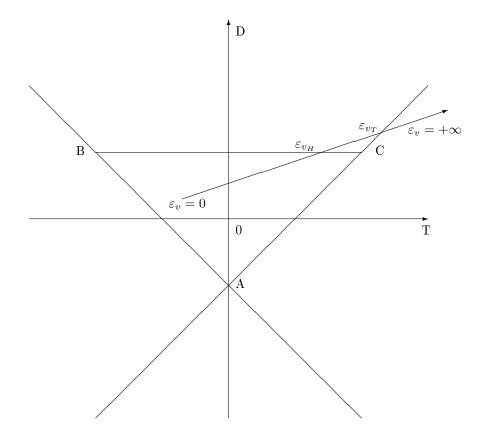


Figure 4: Increasing returns ( $\varepsilon_{\psi} > 0$ ) and no heterogeneity (h = 0)

**Proposition 3** (Increasing returns without heterogeneity (h = 0)) If Assumptions 3 and 5, and inequalities  $\varepsilon_{\psi_H} < \varepsilon_{\psi} < \varepsilon_{\psi_F}$  and (37) are satisfied, the following generically holds.

The steady state is a sink for  $0 < \varepsilon_v < \varepsilon_{v_H}$ , undergoes a Hopf bifurcation at  $\varepsilon_v = \varepsilon_{v_H}$ , is a source for  $\varepsilon_{v_H} < \varepsilon_v < \varepsilon_{v_T}$ , undergoes a transcritical bifurcation at  $\varepsilon_v = \varepsilon_{v_T}$ , is a saddle for  $\varepsilon_v > \varepsilon_{v_T}$ .

Proposition 3 establishes that local indeterminacy and endogenous cycles occur under small increasing returns, a weak propensity to save and substitutable production factors.<sup>24</sup> In this respect, as it has initially been proved by Lloyd-Braga, Nourry and Venditti (2006), endogenous fluctuations arise under mild conditions in such overlapping generations economies. More specifically, we observe that indeterminacy can occur if labor supply is sufficiently elastic ( $\varepsilon_v < \varepsilon_{v_H}$ ).

 $<sup>^{24}</sup>$  If  $\epsilon_{\psi} > \epsilon_{\psi_F}$ , local indeterminacy is not excluded. However, since increasing returns are required to be high, in contrast with empirical studies, we have omitted this case in Proposition 3.

#### 4.2.2 Heterogeneity (h > 0)

Assume now that propensities to save are heterogeneous. By direct inspection of equations (23) and (24), we remark that D does not depend on h, whereas  $\partial T/\partial h > 0$  if and only if  $\varepsilon_v > \varepsilon_v^* \equiv \varepsilon_\psi / (1 - \alpha)$ .

The analysis simplifies under an additional mild restriction.

#### Assumption 6

$$\sigma < \frac{\alpha/s}{1-\alpha} + \frac{1}{\varepsilon_v^*} \left( \frac{\alpha/s}{1-\alpha} - 1 \right)$$
(38)

Condition (38) is not too restrictive: The elasticity of capital-labor substitution is bounded from above by a value that is greater than 1 under Assumption 5. Inequality (38) entails that  $\varepsilon_{v_H} < \varepsilon_v^*$ , where, as before,  $\varepsilon_{v_H}$  is defined by D = 1 and does not depend on h.

In order to characterize local dynamics when heterogeneity matters, we need to know how the pair (T, D) moves in the plane when the bifurcation parameter  $\varepsilon_v$  varies in the range  $(0, +\infty)$ . The new locus, say  $\Delta_2$ , is a branch of hyperbole (instead of a half-line) which depends on the degree of heterogeneity.

Let  $\gamma \equiv \alpha (1 - \sigma) - (1 - \alpha + \varepsilon_{\psi}) (\sigma + \varepsilon_s - s)$ . The system (23)-(24) gives implicitly D as a function of  $T, D \equiv D(T)$ . For simplicity, we define the inverse relation:

$$T(D) = \frac{D_1}{\alpha} \left[ \gamma + \frac{\alpha D/D_1}{S(\sigma)} + \left( 1 - \alpha - \frac{\varepsilon_{\psi}}{D/D_1 - 1} \right) \frac{h}{s} \right], \text{ with } D > D_1 \quad (39)$$

We find easily that D(T) is an increasing and convex function.<sup>25</sup>

In addition, we observe that  $\lim_{\varepsilon_v \to 0} (T, D) = (-\infty, D_1)$ , that is, a horizontal asymptote bounds from below  $\Delta_2$  on the left side. On the right side,  $\lim_{\varepsilon_v \to +\infty} (T, D) = (+\infty, +\infty)$ . Moreover  $\Delta_2$  crosses  $\Delta_1$  from above only once, exactly for  $\varepsilon_v = \varepsilon_v^*$  (see Figure 5). This intersection point is invariant to h.

Two cases matters according to the location of  $\Delta_2$  with respect to B. We notice that  $\Delta_2$  goes through B = (-2, 1), when

$$h_{2} \equiv \frac{\gamma + [\sigma + 2\alpha + (1 - \alpha)\varepsilon_{s}]/D_{1}}{\alpha\varepsilon_{\psi}/s - \sigma\left(\varepsilon_{\psi} - \varepsilon_{\psi_{H}}\right)\left(1 - \alpha\right)} \sigma s\left(\varepsilon_{\psi} - \varepsilon_{\psi_{H}}\right) \tag{40}$$

where  $D_1$  is given by (30).

When heterogeneity is moderate  $(0 < h < h_2)$ ,  $\Delta_2$  lies below *B*. By direct inspection of Figure 5, we deduce that  $\Delta_2$  is below the line (AB) for  $0 < \varepsilon_v < \varepsilon_{v_F}$ 

 $^{25}$  Differentiating (39), we obtain:

$$\begin{array}{lll} T'\left(D\right) & = & \displaystyle \frac{1}{S\left(\sigma\right)} + \displaystyle \frac{\varepsilon_{\psi}}{\alpha\left(D/D_{1}-1\right)^{2}} \displaystyle \frac{h}{s} > 0 \\ \\ T''\left(D\right) & = & \displaystyle - \displaystyle \frac{2\varepsilon_{\psi}}{\alpha D_{1}\left(D/D_{1}-1\right)^{3}} \displaystyle \frac{h}{s} < 0 \end{array}$$

and, finally, D'(T) = 1/T'(D) > 0 and  $D''(T) = -T''(D) / [T'(D)]^3 > 0$ .

(high elasticity of labor supply). When  $\varepsilon_v$  goes through  $\varepsilon_{v_F}$ , (T, D) crosses the line (AB). (T, D) lies inside the triangle (ABC) for  $\varepsilon_{v_F} < \varepsilon_v < \varepsilon_{v_H}$ . (T, D) crosses the segment [BC] when  $\varepsilon_v$  goes through  $\varepsilon_{v_H}$ , and lies above (ABC) for  $\varepsilon_{v_H} < \varepsilon_v < \varepsilon_{v_T}$ . After crossing the line (AC) when  $\varepsilon_v$  goes through  $\varepsilon_{v_T}$ , eventually (T, D) lies on the right of (AC) for  $\varepsilon_v > \varepsilon_{v_T}$  (weak elasticity of labor supply).<sup>26</sup>

On the contrary, when heterogeneity is large  $(h > h_2)$ ,  $\Delta_2$  lies above B (see Figure 6). In this case, as  $\varepsilon_v$  moves from 0 to  $+\infty$ ,  $\Delta_2$  starts on the left side of the line (AB) ( $0 < \varepsilon_v < \varepsilon_{v_F}$ ), crosses (AB) above B ( $\varepsilon_v = \varepsilon_{v_F}$ ), goes through the line (AC) ( $\varepsilon_v = \varepsilon_{v_T}$ ) and definitely lies on the right-hand side of (AC) ( $\varepsilon_v > \varepsilon_{v_T}$ ).

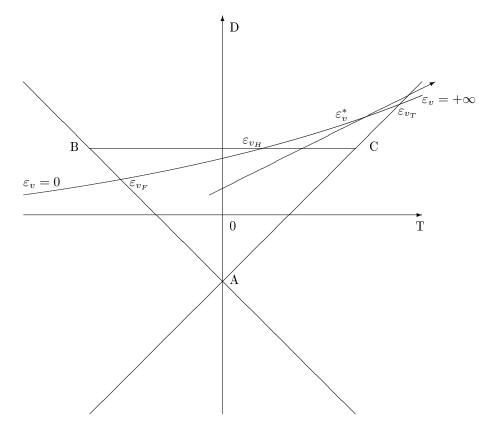


Figure 5: Increasing returns ( $\varepsilon_{\psi} > 0$ ) and heterogeneity with h > 0 not too large

<sup>&</sup>lt;sup>26</sup>As above,  $\varepsilon_{v_F}$ ,  $\varepsilon_{v_H}$  and  $\varepsilon_{v_T}$  are the values of the elasticity  $\varepsilon_v$  corresponding to the intersections of  $\Delta_2$  with (AB), [BC] and (AC), respectively. For briefness, we omit the expression of  $\varepsilon_{v_T}$ , whereas  $\varepsilon_{v_H}$  is given by (35) and  $\varepsilon_{v_F}$  by (48) in the Appendix.

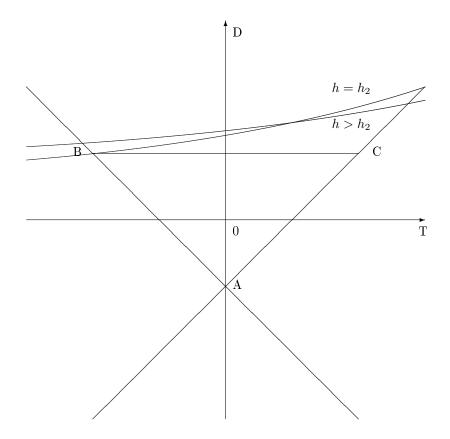


Figure 6: Increasing returns ( $\varepsilon_{\psi} > 0$ ) and heterogeneity with  $h > h_2$ 

Conditions for indeterminacy and endogenous cycles are summarized in the following proposition.

**Proposition 4** (Increasing returns) If Assumptions 3, 5 and 6, and inequalities  $\varepsilon_{\psi_H} < \varepsilon_{\psi} < \varepsilon_{\psi_F}$  and (37) are satisfied, the following generically holds.

1. Moderate heterogeneity  $(0 < h < h_2)$ .

The steady state is a saddle for  $0 < \varepsilon_v < \varepsilon_{v_F}$ , undergoes a flip bifurcation at  $\varepsilon_v = \varepsilon_{v_F}$ , is a sink for  $\varepsilon_{v_F} < \varepsilon_v < \varepsilon_{v_H}$ , undergoes a Hopf bifurcation at  $\varepsilon_v = \varepsilon_{v_H}$ , is a source for  $\varepsilon_{v_H} < \varepsilon_v < \varepsilon_{v_T}$ , undergoes a transcritical bifurcation at  $\varepsilon_v = \varepsilon_{v_T}$ , is a saddle for  $\varepsilon_v > \varepsilon_{v_T}$ .

2. Large heterogeneity  $(h > h_2)$ .

The steady state is a saddle for  $0 < \varepsilon_v < \varepsilon_{v_F}$ , undergoes a flip bifurcation at  $\varepsilon_v = \varepsilon_{v_F}$ , is a source for  $\varepsilon_{v_F} < \varepsilon_v < \varepsilon_{v_T}$ , undergoes a transcritical bifurcation at  $\varepsilon_v = \varepsilon_{v_T}$ , is a saddle for  $\varepsilon_v > \varepsilon_{v_T}$ . When a moderate degree of heterogeneity in the saving rates is introduced (Proposition 4, case 1), indeterminacy no longer emerges for a highly elastic labor supply. There is now a lower bound  $\varepsilon_{v_F}$  for values of  $\varepsilon_v$  compatible with indeterminacy. More precisely, indeterminacy arises if and only if the elasticity  $\varepsilon_v$  belongs to the interval ( $\varepsilon_{v_F}, \varepsilon_{v_H}$ ). This interval shrinks with h, the degree of heterogeneity. Indeed  $\varepsilon_{v_H}$  does not depend on h, while  $\varepsilon_{v_F}$  increases.<sup>27</sup> In other terms, the range of elasticities of labor supply  $(1/\varepsilon_v)$  compatible with indeterminacy shrinks with h and heterogeneity in preferences stabilizes endogenous fluctuations.

Furthermore, as under constant returns, indeterminacy is ruled out and the equilibrium becomes unique when heterogeneity is sufficiently large (Proposition 4, case 2).<sup>28</sup>

Therefore, we are allowed to conclude that, when consumers have heterogeneous preferences, indeterminacy requires more restrictive conditions and can be eventually eliminated. In other words, heterogeneity stabilizes expectationsdriven fluctuations as it does under constant returns to scale, even if conditions for indeterminacy look like quite different.

#### 5 Conclusion

On one side, a few papers have recently analyzed the role of heterogeneity between consumers on the stability properties of capital path, considering models with infinite-lived agents. On the other side, some authors have stressed the crucial role of the propensity to save on the determinacy properties of equilibria in overlapping generations economies with a representative consumer. In this paper, we take a step forward by encompassing both the views: Considering an overlapping generations economy with capital accumulation, consumption in both periods and elastic labor supply, we analyze the influence of heterogeneity in preferences, through propensities to save, on the occurrence of endogenous fluctuations.

Using a mean-preserving measure of dispersion, we show that under constant returns to scale, the introduction of heterogeneous propensities to save reduces the range of parameters such that fluctuations due to self-fulfilling prophecies emerge. In particular, indeterminacy no more occurs for a sufficiently elastic labor supply. Then, one may conclude that heterogeneity stabilizes endogenous fluctuations since they appear for a smaller range of parameters. Moreover, indeterminacy can even be ruled out, when heterogeneity becomes greater than a threshold. Introducing productive labor externalities, we prove the robustness of these results in the case of increasing returns to scale.

Our framework enables us to draw clear-cut conclusions about the influence of heterogeneity in preferences on indeterminacy. In contrast to some existing

 $<sup>^{27}</sup>_{}$  For a proof of  $\partial \varepsilon_{v_F}/\partial h>0,$  see the Appendix.

<sup>&</sup>lt;sup>28</sup> Notice that, since h < 1/4, the second case in Proposition 4 is of interest. In fact  $h_2$  can be strictly less than 1/4 and becomes weak when  $\varepsilon_{\psi}$  is sufficiently close to  $\varepsilon_{\psi_H}$  (see equation (40)).

paper of optimal growth, where the planner's solution is used to study the stability effects of heterogeneity (Ghiglino (2005), Ghiglino and Venditti (2006)), we focus directly on the market regime and make some assumptions on preferences (homogeneity, separability) to be able to provide parameters with economic significance and interpretation, like the propensity to save and the elasticity of labor supply.

In our opinion, a further promising step could be to extend this research line to market economies characterized by other forms of imperfections and study whether heterogeneity robustly reduces the indeterminacy range and can eliminate expectation-driven fluctuations.

#### 6 Appendix

**Existence of**  $s_i(r_{t+1})$ . Equation (6) writes equivalently:

$$z_i \left( c_{i1t} / c_{i2t+1} \right) \equiv \frac{U_{i1} \left( c_{i1t} / c_{i2t+1}, 1 \right)}{U_{i2} \left( 1, c_{i2t+1} / c_{i1t} \right)} = r_{t+1}$$

where  $z_i$  is a strictly decreasing function. Then  $z_i$  is invertible and  $c_{i1t} = z_i^{-1}(r_{t+1})c_{i2t+1}$ . Using the budget constraints (4) and (5), the saving rate  $s_i(r_{t+1})$  becomes:  $s_i(r_{t+1}) = [1 + r_{t+1}z_i^{-1}(r_{t+1})]^{-1}$ .

**Elasticity of**  $U_i^*$ . Under Assumption 2, the Euler identity applies and, jointly with (6), gives<sup>29</sup>:

$$U_i (1 - s_i, s_i r_{t+1}) = (1 - s_i) U_{i1} + s_i U_{i2} r_{t+1} = U_{i1}$$
(41)

Using (41) and still (6), we have:

$$U_i^{*'}(r_{t+1}) r_{t+1} = \left[ \left( U_{i2}r_{t+1} - U_{i1} \right) s_i^{\prime} + U_{i2}s_i \right] r_{t+1} = s_i U_{i2}r_{t+1} = s_i U_{i1} = s_i U_i^{*}$$

g(A) is an increasing function. The elasticity of g is computed from (10):

$$\frac{g'(A)A}{g(A)} = 1 - \frac{\lambda_1 s_1 (1 - s_1) (1 - \eta_1) + \lambda_2 s_2 (1 - s_2) (1 - \eta_2)}{\lambda_1 s_1 + \lambda_2 s_2}$$
  
>  $1 - \frac{\lambda_1 s_1 (1 - s_1) + \lambda_2 s_2 (1 - s_2)}{\lambda_1 s_1 + \lambda_2 s_2} > 0$ 

since  $\eta_i > 0$  for i = 1, 2.

**Determinant** D and trace T of the Jacobian matrix J. Using (1), (2) and Assumption 1, we first compute the factor price elasticities. Noting  $r_i$  and

<sup>&</sup>lt;sup>29</sup>In the sequel, we drop the unnecessary arguments of the functions.

 $w_i, i \in \{k, l\}$ , the derivatives of the real interest rate and the real wage with respect to k and l, we have:

$$\begin{bmatrix} kr_k/r & lr_l/r \\ kw_k/w & lw_l/w \end{bmatrix} = \begin{bmatrix} -(1-\alpha)/\sigma & (1-\alpha)/\sigma + \varepsilon_{\psi} \\ \alpha/\sigma & -\alpha/\sigma + \varepsilon_{\psi} \end{bmatrix}$$
(42)

With the notation  $(l_{i1}, l_{i2}, l_{i3}, l_{i4}) \equiv (\partial l_i / \partial k_{t-1}, \partial l_i / \partial l_t, \partial l_i / \partial l_{t+1})$ , the elasticities of labor supply  $\varepsilon_{ij}$ ,  $i = 1, 2, j = 1, \ldots, 4$ , are defined and obtained from equations (15) as follows:

$$\begin{bmatrix} \varepsilon_{i1} & \varepsilon_{i2} \\ \varepsilon_{i3} & \varepsilon_{i4} \end{bmatrix} \equiv \begin{bmatrix} \frac{kl_{i1}}{l_i} & \frac{ll_{i2}}{l_i} \\ \frac{kl_{i3}}{l_i} & \frac{ll_{i4}}{l_i} \end{bmatrix} = \begin{bmatrix} \frac{1}{\varepsilon_{v_i}} \frac{\alpha}{\sigma} & -\frac{1}{\varepsilon_{v_i}} \left( \frac{\alpha}{\sigma} - \varepsilon_{\psi} \right) \\ -\frac{s_i}{\varepsilon_{v_i}} \frac{1-\alpha}{\sigma} & \frac{s_i}{\varepsilon_{v_i}} \left( \frac{1-\alpha}{\sigma} + \varepsilon_{\psi} \right) \end{bmatrix}$$
(43)

after using the elasticities of  $U_{i}^{*}(r)$  and  $v_{i}^{\prime}(l_{i})$ . Finally, define:

$$\tilde{\varepsilon}_{i3} \equiv \varepsilon_{i3} - (1 - s_i) (\eta_i - 1) (1 - \alpha) / \sigma$$
(44)

$$\tilde{\varepsilon}_{i4} \equiv \varepsilon_{i4} + (1 - s_i) \left( \eta_i - 1 \right) \left[ (1 - \alpha) / \sigma + \varepsilon_{\psi} \right]$$
(45)

We linearize system (13)-(14) around the steady state (k, l) = (1, 1) with  $l_1 = l_2 = 1$  and we write the system in terms of elasticities (42). Equations (13) and (14) become, respectively:

$$[1 - (\lambda_1 s_1 \tilde{\varepsilon}_{13} + \lambda_2 s_2 \tilde{\varepsilon}_{23}) w] \frac{dk_t}{k} - (\lambda_1 s_1 \tilde{\varepsilon}_{14} + \lambda_2 s_2 \tilde{\varepsilon}_{24}) w \frac{dl_{t+1}}{l} = [(\lambda_1 s_1 \varepsilon_{11} + \lambda_2 s_2 \varepsilon_{21}) w + \alpha/\sigma] \frac{dk_{t-1}}{k} + [(\lambda_1 s_1 \varepsilon_{12} + \lambda_2 s_2 \varepsilon_{22}) w - (\alpha/\sigma - \varepsilon_{\psi})] \frac{dl_t}{l}$$

$$(46)$$

 $\operatorname{and}$ 

$$- \left(\lambda_{1}\varepsilon_{13} + \lambda_{2}\varepsilon_{23}\right)\frac{dk_{t}}{k} - \left(\lambda_{1}\varepsilon_{14} + \lambda_{2}\varepsilon_{24}\right)\frac{dl_{t+1}}{l}$$
$$= \left(\lambda_{1}\varepsilon_{11} + \lambda_{2}\varepsilon_{21}\right)\frac{dk_{t-1}}{k} + \left(\lambda_{1}\varepsilon_{12} + \lambda_{2}\varepsilon_{22} - 1\right)\frac{dl_{t}}{l}$$
(47)

where w = 1/s is the stationary wage. Define now  $m_n \equiv \mu_1 s_1^n / \varepsilon_{v_1} + \mu_2 s_2^n / \varepsilon_{v_2}$ , with  $\mu_i \equiv \lambda_i s_i / (\lambda_1 s_1 + \lambda_2 s_2)$  and n = -1, 0, 1. Substituting (43), (44) and (45) in (46)-(47), we obtain the system  $(dk_t/k, dl_{t+1}/l)^T = J (dk_{t-1}/k, dl_t/l)^T$ , where:

$$J = \begin{bmatrix} \frac{1-\alpha}{\sigma} + \frac{1}{\varepsilon_s + m_1} & -\frac{1-\alpha}{\sigma} - \varepsilon_{\psi} \\ \frac{1-\alpha}{\sigma} & -\frac{1-\alpha}{\sigma} - \varepsilon_{\psi} \end{bmatrix}^{-1} \begin{bmatrix} \frac{\alpha}{\sigma} \frac{m_0 + 1}{m_1 + \varepsilon_s} & \left(\varepsilon_{\psi} - \frac{\alpha}{\sigma}\right) \frac{m_0 + 1}{m_1 + \varepsilon_s} \\ \frac{\alpha}{\sigma} \frac{m_{-1}}{m_0} & \left(\varepsilon_{\psi} - \frac{\alpha}{\sigma}\right) \frac{m_{-1}}{m_0} - \frac{1}{sm_0} \end{bmatrix}$$

is the Jacobian matrix. The determinant and the trace of this matrix are:

$$D = \frac{1+m_0}{sm_0} \frac{\alpha}{1-\alpha+\sigma\varepsilon_{\psi}}$$
  

$$T = D - \frac{m_{-1}}{m_0}$$
  

$$+ \frac{\sigma + sm_{-1} - (m_0+1)(\alpha - sm_0\varepsilon_{\psi}) + (m_1 + \varepsilon_s)(1-\alpha - sm_{-1}\varepsilon_{\psi})}{sm_0(1-\alpha+\sigma\varepsilon_{\psi})}$$

In particular, according to Assumption 3,  $\varepsilon_{v_1} = \varepsilon_{v_2} \equiv \varepsilon_v$  which implies  $m_{-1} = s^{-1}/\varepsilon_v$ ,  $m_0 = 1/\varepsilon_v$ ,  $m_1 = (\mu_1 s_1 + \mu_2 s_2)/\varepsilon_v$ . Using these expressions, we finally obtain:

$$D = \frac{w\alpha (1 + \varepsilon_v)}{1 - \alpha + \sigma \varepsilon_{\psi}}$$
  

$$T = D - w$$
  

$$+ \frac{\varepsilon_{\psi} (1 + 1/\varepsilon_v) + w (1 - \alpha + (\sigma - \alpha) \varepsilon_v + (m_1 + \varepsilon_s) [(1 - \alpha) \varepsilon_v - \varepsilon_{\psi}])}{1 - \alpha + \sigma \varepsilon_{\psi}}$$

or, equivalently, (23)-(24).

**Proof of**  $\partial \varepsilon_{v_F} / \partial h > 0$ .  $\varepsilon_{v_F}$  is defined by 1 + T + D = 0. Let

$$a \equiv \sigma + \alpha + \varepsilon_s (1 - \alpha) > 0$$
  
$$b \equiv 2 [\alpha + s (1 - \alpha)] + \varepsilon_{\psi} [s - \varepsilon_s - \sigma (1 - s)]$$

Using (23) and (24),  $\varepsilon_{v_F}$  is solution of the following equation:

$$\varepsilon_v^2 a + \varepsilon_v \left[ b + (1 - \alpha) h/s \right] - \varepsilon_\psi h/s = 0$$

More explicitly,

$$\varepsilon_{v_F} = \frac{-b - (1 - \alpha)\frac{h}{s} + \sqrt{\left[b + (1 - \alpha)\frac{h}{s}\right]^2 + 4a\varepsilon_{\psi}\frac{h}{s}}}{2a}$$

$$\frac{\partial\varepsilon_{v_F}}{\partial h} = \frac{1 - \alpha}{2as} \left(\frac{b + (1 - \alpha)\frac{h}{s} + \frac{2a\varepsilon_{\psi}}{1 - \alpha}}{\sqrt{\left[b + (1 - \alpha)\frac{h}{s}\right]^2 + 4a\varepsilon_{\psi}\frac{h}{s}}} - 1\right)$$
(48)

We notice that  $\partial \varepsilon_{v_F} / \partial h > 0$  iff

$$0 < b + \frac{a\varepsilon_{\psi}}{1-\alpha} < b + (1-\alpha)\frac{h}{s} + \frac{2a\varepsilon_{\psi}}{1-\alpha}$$

which is always true.

#### References

- D'Aspremont, C., R. Dos Santos Ferreira and L.-A. Gérard-Varet (1995), "Market Power, Coordination Failures and Endogenous Fluctuations," in *The New Macroeconomics: Imperfect Markets and Policy Effectiveness*, (H. D. Dixon, and N. Rankin, Eds.), Cambridge. Cambridge University Press, 94-138.
- [2] Becker, R. A. and C. Foias (1987), "A Characterization of Ramsey Equilibrium," Journal of Economic Theory, 41, 173-184.

- [3] Becker, R. A. and C. Foias (1994), "The Local Bifurcation of Ramsey Equilibrium," *Economic Theory*, 4, 719-744.
- [4] Benhabib, J. and R. Farmer, (1999), "Indeterminacy and Sunspots in Macroeconomics," in *Handbook of Macroeconomics*, (J. B. Taylor and M. Woodford, Eds.), North-Holland, Amsterdam, ch. 6, 387-448.
- [5] Bosi, S. and T. Seegmuller (2005), "Animal Spirits in Woodford and Reichlin Economies: The Representative Agent Does Matter," EPEE Working Paper 05-01, Evry, France.
- [6] Bosi, S. and T. Seegmuller (2006), "Optimal Cycles and Social Inequality: What Do We Learn from the Gini Index?," *Research in Economics*, 60, 35-46.
- [7] Cazzavillan, G., T. Lloyd-Braga and P. Pintus (1998), "Multiple Steady States and Endogenous Fluctuations with Increasing Returns to Scale in Production," *Journal of Economic Theory*, 80, 60-107.
- [8] Cazzavillan, G. and P. Pintus (2004), "Robustness of Multiple Equilibria in OLG Economies," *Review of Economic Dynamics*, 7, 456-475.
- [9] Cazzavillan, G. and P. Pintus (2006), "Capital Externalities in OLG Economies," *Journal of Economic Dynamics and Control* (forthcoming).
- [10] Duffy, J. and C. Papageorgiou (2000), "A Cross-Country Empirical Investigation of the Aggregate Production Function Specification," *Journal of Economic Growth*, 5, 87-120.
- [11] Ghiglino, C. (2005), "Wealth Inequality and Dynamic Stability," Journal of Economic Theory, 124, 106-115.
- [12] Ghiglino, C. and M. Olszak-Duquenne (2001), "Inequalities and Fluctuations in a Dynamic General Equilibrium Model," *Economic Theory*, 17, 1-24.
- [13] Ghiglino, C. and M. Olszak-Duquenne (2005), "On the Impact of Heterogeneity on Indeterminacy," *International Economic Review*, 46, 171-188.
- [14] Ghiglino, C. and G. Sorger (2002), "Poverty Traps, Indeterminacy, and the Wealth Distribution," *Journal of Economic Theory*, 105, 120-139.
- [15] Ghiglino, C. and M. Tvede (1995), "Endowments, Stability and Fluctuations in OG Models," *Journal of Economic Dynamics and Control*, 19, 621-653.
- [16] Ghiglino, C. and A. Venditti (2006), "Wealth Inequality, Preference Heterogeneity and Macroeconomic Volatility in Two-sector Economies," *Journal* of Economic Theory (forthcoming).

- [17] Grandmont, J.-M., P. Pintus and R. de Vilder (1998), "Capital-labour Substitution and Competitive Nonlinear Endogenous Business Cycles," *Journal* of Economic Theory, 80, 14-59.
- [18] Lloyd-Braga, T., C. Nourry and A. Venditti (2006), "Indeterminacy in Dynamic Models: When Diamond Meets Ramsey," *Journal of Economic The*ory (forthcoming).
- [19] Seegmuller, T. (2004), "Capital-labor Substitution and Endogenous Fluctuations: A Monopolistic Competition Approach with Variable Mark-up," mimeo.
- [20] Sorger, G. (1994), "On the Structure of Ramsey Equilibrium: Cycles, Indeterminacy, and Sunspots," *Economic Theory*, 4, 745-764.
- [21] Woodford, M., (1986), "Stationary Sunspot Equilibria in a Finance Constrained Economy," *Journal of Economic Theory*, 40, 128-137.