

Norm Enforcement in Social Dilemmas. An Experiment with Police Commissioners

David Dickinson, David Masclet, Marie Claire Villeval

▶ To cite this version:

David Dickinson, David Masclet, Marie Claire Villeval. Norm Enforcement in Social Dilemmas. An Experiment with Police Commissioners. 2014. halshs-00996511

HAL Id: halshs-00996511 https://shs.hal.science/halshs-00996511

Preprint submitted on 26 May 2014

HAL is a multi-disciplinary open access archive for the deposit and dissemination of scientific research documents, whether they are published or not. The documents may come from teaching and research institutions in France or abroad, or from public or private research centers. L'archive ouverte pluridisciplinaire **HAL**, est destinée au dépôt et à la diffusion de documents scientifiques de niveau recherche, publiés ou non, émanant des établissements d'enseignement et de recherche français ou étrangers, des laboratoires publics ou privés.

GROUPE D'ANALYSE ET DE THÉORIE ÉCONOMIQUE LYON - ST ÉTIENNE



WP 1416

Norm Enforcement in Social Dilemmas An Experiment with Police Commissioners

David L. Dickinson, David Masclet, Marie Claire Villeval

May 2014

GATE Groupe d'Analyse et de Théorie Économique Lyon-St Étienne

93, chemin des Mouilles 69130 Ecully – France Tel. +33 (0)4 72 86 60 60 Fax +33 (0)4 72 86 60 90

6, rue Basse des Rives 42023 Saint-Etienne cedex 02 – France Tel. +33 (0)4 77 42 19 60 Fax. +33 (0)4 77 42 19 50

Messagerie électronique / Email : gate@gate.cnrs.fr

Téléchargement / Download : http://www.gate.cnrs.fr - Publications / Working Papers

Norm Enforcement in Social Dilemmas

An Experiment with Police Commissioners

David L. Dickinson, David Masclet, Marie Claire Villeval

Abstract: Do individuals trained in law enforcement punish or reward differently from typical student subjects? We analyze norm enforcement behavior of newly appointed police commissioners in both a Voluntary Contribution Mechanism game and a Common Pool Resource game. Our experimental design includes treatments where a reward or sanction institution is exogenously imposed, as well as treatments with endogenous selection of the norm enforcement institution. Compared to a standard student-subject pool, police commissioners cooperate significantly more in both games. With exogenous institutions, police commissioners bear a higher burden of punishment costs than non-police subjects. When the norm enforcement institution is endogenous, all subjects vote more in favor of rewards over sanctions, but police subjects with some work experience are more likely to vote for sanctions. Police subjects also reward and sanction more than the others when the institution results from a majority vote.

Keywords: Norm enforcement, Common Pool Resources, Voluntary Contribution Mechanism, Police officers, Experiment

JEL Classifications: C92, H41, D63

Contact: David L. Dickinson, Appalachian State University, Department of Economics, Boone, NC 28608, USA; E-mail dickinsondl@appstate.edu. David Masclet, CREM, CNRS, University of Rennes, 7 place Hoche, 35000 Rennes, France, and CIRANO, Montreal, Canada. E-mail: david.masclet@univ-rennes1.fr. Marie Claire Villeval, Université de Lyon, Lyon, F-69007, France; CNRS, GATE Lyon Saint-Etienne, 93 Chemin des Mouilles, 69130, Ecully, France; IZA, Bonn, Germany. E-mail: villeval@gate.cnrs.fr.

We are particularly grateful to the Ecole Nationale Supérieure de la Police (ENSP) and in particular H. Martini and D. Lambert who helped make these experiments possible. We thank E. Priour for programming the experiment and E. Derigo and Z. Dai for valuable research assistance. The financial support of ANR (National Research Agency) for the CONFLICT program is gratefully acknowledged (ANR_jc25-02-08). This research was performed within the framework of the LABEX CORTEX (ANR-11-LABX-0042) of Université de Lyon, within the program "Investissements d'Avenir" (ANR-11-IDEX-007) operated by the French National Research Agency (ANR). The usual disclaimer applies and the authors are solely responsible for the content of this analysis.

1. Introduction

When a police officer pulls you over, it is usually bad news. However, that was not the case for some drivers recently stopped in Sandy, Utah. The Sandy Police Department has implemented a new program that consists of handing out movie tickets to virtuous motorists who drive safely. A similar program has been recently tested in the south of France during the 2014 New Year's celebrations. In this case, police could reward drivers found to be below the blood alcohol driving limit by offering them a 20 euro gasoline ticket. These two examples provide insightful illustrations of how rewards could be used by police officers to encourage good behavior. But such examples go against the old paradigm of the corrective policing model (Becker, 1968). Police almost exclusively resort to sanctions. While both sanctions and rewards are commonly used in several other fields, it is not the case in the realm of law enforcement.

An obvious reason why police almost exclusively use sanctions is that it is not natural to reward those who simply comply with the law—it makes more sense to reward those who outperform a norm.³ Apart from this, there may be three additional reasons in the specific context

_

¹ Other similar programs such as the "Pops from Cops" program implemented by the Decatur Police Department, Illinois are targeted toward youth. These reward programs consist of giving out coupons for free food, movie tickets or entrance to something fun to reward young people for doing something good—wearing a helmet while biking or skateboarding, using the crosswalks, skateboarding in designated areas, getting to school on time, speaking respectfully, etc. According to a law enforcement officer involved in such program, there may exist several positive externalities associated with such programs. According to him: "What's most important is that the ticket is a positive event, and when the youth sees the officer the next time, it will start off on a positive note. The ticket is the gateway to the relationship. If you reward good behavior, your return on investment will be more good behavior." (http://herald-review.com/news/local/pops-from-cops-coupons-allow-police-to-rewardyouthsgood/article_b19d94ec-2b1a-11e3-90eb-0019bb2963f4.html).

² For instance, several kinds of rewards including financial rewards or promotions have long been used in organizations to motivate workers towards greater productivity (see Lazear, 1995). Firms also commonly use models that combine both rewards and sanctions such as the "up or out" model that implies that employees who succeed in achieving a certain level of performance are promoted while those who fail to do so must leave the organization.

³ While it may be natural to consider as virtuous those employees who outperform the norm (i.e. exert more effort than the norm), it is unclear what it means to reward individuals who outperform the law (or help enforce it) in the public domain.

of norm enforcement to explain why the use of sanctions may be preferred by the police to the use of sanctions. Firstly, there may exist a pure framing effect: "destructive" contexts may favor sanctions compared to "constructive" contexts. The intuition is that norm violations involving destruction may trigger more negative emotions than norm violations that are apparently more passive. Secondly, sanctions may be more efficient than rewards at norm enforcement when norm violation involves the destruction of wealth. Finally, one may also conjecture the existence of a pure police-specific effect. Specifically, police officers are more exposed to destructive contexts and disorderly elements of society. As such, police may have a stronger preference for sanctions compared to other individuals because such exposure may induce a bias in favor of sanctions (Skolnick, 1995).

In this paper, we study norm enforcement (rather than law enforcement) by means of social dilemma games, and we analyze whether a population trained in law enforcement behaves differently in these decision environments. In particular, we study whether social dilemmas framed in a common resource, rather than public goods, context bias individuals towards punishment of norm violators, rather than rewarding of non-violators. Social dilemmas are popular for studying cooperation and social norms because group welfare is at odds with the dominant strategy of selfish free riding behavior in these environments. Early laboratory experiments have shown that initial contributions in Voluntary Contribution Mechanism (VCM) games are substantially above the Nash prediction, but decline steadily as the game is repeated (Isaac *et al.*, 1984; Andreoni, 1988; Ledyard, 1995). However, cooperation can be sustained in

_

⁴ For example, if a social norm is that public goods be maintained, violation of that norm may be viewed differently if it involves destroying an existing public good than if it involves the more passive failure to assist in its provision.

⁵ This idea is well illustrated by the comments of a police officer who was recently involved in the "Pops for Cops" program. He said: "Like many professional law enforcement officers, I brought a certain mentality to the job. I wanted to hunt down criminals – chase bad guys, kick in doors, get the bust. It was hunter v hunted... I can't escape the realities of my job – I have to hunt down criminals. But could I also work on the other end of the spectrum? Could I build positive relationships strong enough to keep youth out of trouble?"

the long run when punishment is available (Yamagishi, 1986; Fehr and Gächter, 2000).6 This finding is robust to various environmental conditions (Masclet *et al.*, 2003; Bochet *et al.*, 2006; Anderson and Putterman, 2006; Carpenter, 2007). Other studies have attempted to investigated the effectiveness of reward mechanisms to enforce the norm of cooperation (Dickinson, 2001; Andreoni *et al.*, 2003; Walker and Halloran, 2004; Sefton *et al.*, 2007; Rand *et al.*, 2009; Sutter *et al.*, 2010; Dugar, 2013). Most of these results show that rewards are somewhat less effective than sanctions in enforcing cooperation.

The originality of our paper is threefold. First, we investigate the effectiveness of both punishment and reward institutions not only in the VCM game, but also in the more destructive context of a Common Pool Resource game (CPR). In the CPR game, non-cooperation involves active withdrawals from the common pool, whereas in the VCM game non-cooperation involves failure to contribute to the public good (Ostrom *et al.*, 1992). While the effect of sanctions and rewards is well documented in the VCM game, their effectiveness is less well-established when the social dilemma takes the form of a CPR. Some find that sanctions improve cooperation (Ostrom et al., 1992; Casari and Plott, 2003; van Soest and Vyrastekova, 2006), but others find the opposite result (Janssen et al., 2010; Cason and Gangadharan, 2013). In the same vein, the use of rewards to enforce cooperation in a CPR context has received less attention (exceptions include Vyrastekova and Van Soest, 2008; Stoop *et al.* 2013), even though its relevance to the real world is clear. In our design, we run all of our norm enforcement treatments in both CPR and VCM contexts to test this framing effect.

The second originality of our paper is that we use a nonstandard subject-pool by enrolling a representative sample of new French police commissioners to complement participants from a

⁶ Punishment is typically directed at those individuals who violate the norm of cooperation given by the mean group contribution level.

standard subject-pool, mainly composed of engineering and business students. Indeed, our aim is to analyze whether police commissioners behave differently, in terms of institutional choices and norm enforcement. This population is perfectly suited for our study because police commissioners have self-selected in a 'mission-oriented' occupation in a particular destructive context of deterrence of crime and because their training and core function is in law enforcement (Besley and Ghatak, 2005). Additionally, some of our police commissioners had completed their training two years prior to our experiments, while others had just completed their training. This allows us to measure whether some experience with crime and enforcement affects behavior in our games with norm enforcement options. Our intuition is that police commissioners may have a stronger preference for sanctions because they self-select into an occupation that is exposed to destructive contexts and/or once enrolled they are explicitly trained to favor sanctions over rewards (Raganella and White, 2004; Wu et al., 2004).

Finally a third contribution of our experiment is to vary the way the enforcement institutions are implemented (either exogenously or endogenously) so that we can test whether, as government agents, police commissioners are more willing to utilize an institution when it results from a democratic choice. Specifically, in some treatments the enforcement institution is

-

⁷ After conducting our experiments, we became aware of another experimental study of trust and norm enforcement conducted with applicants to the German police by G. Friebel and M. Kosfeld (2013). The two studies differ in several respects. First, their study focuses on how individuals self-select into an occupation based on their behavioral characteristics. Instead, we focus on comparing the use and efficacy of norm enforcement institutions in various environments given that subjects are police or non-police. We do not try to determine whether the behavior of police subjects is due to behavioral self-selection into the occupation or whether it results from the training in law enforcement they receive. Second, their subject-pool consists of students in the final year of the high school, who are may apply to the police. Instead, French police commissioners have higher education and are expected to manage large teams. Third, their design is based on a trust game with a third-party and individuals can use both rewards and sanctions in the same periods (in ours it is one or the other), and their study does not include endogenous institutions. Our studies are therefore complementary.

⁸ Prendergast (2007) shows that among public employees, if social workers are more likely to be biased in favor of their clients, police officers are more likely biased against their clients, i.e. those who break the law. If behavior in law enforcement transposes to norm enforcement, commissioners may be more inclined to sanction than reward.

implemented by the computer, while in other treatments it results from a majority voting procedure.

Our experiment consists of four treatments: Baseline, Reward, Sanction, and Vote. The Baseline treatment is a standard public good game without any enforcement institution. In the Sanction (Reward) treatment, a new stage is added after the contribution stage. After being informed of each other group member's contribution, subjects can sanction (reward) group members at a personal cost. Finally, in the Vote treatment, a preliminary stage is added in which subjects have to vote for their preferred institution (reward or sanction), and the majority vote determines the institution that will be implemented.

To preview our main results, we find that socially desired behavior (i.e., VCM cooperation or CPR non-extraction) is higher in the VCM compared to CPR context, the existence of norm enforcement increases socially desired behavior, and police subjects contribute more (extract less) than non-police subjects. We also find that sanctions are used more frequently in the CPR context, and police subjects enforce norms more than non-police subjects. Though all subjects favor the reward institution when allowed to vote, we also find that police subjects with more experience in the police are more likely to vote for sanctions than other subjects. And finally, we find efficiency is highest with the reward institution and in the VCM context. While police subjects do not have higher payoffs than other subjects, their presence in mixed social dilemma groups raises efficiency (i.e., total group payoff) in that group.

The remainder of this paper is organized as follows. In section 2 we present the experimental design. Section 3 develops the predictions. Section 4 displays the results and section 5 discusses these results.

2. Experimental design

Our design consists of four treatments for each subject: Baseline, Reward, Sanction, and Vote. The Baseline treatment allows us to compare behavior against results established in the literature. The Reward and Sanction treatments add the possibility of assigning costly reward or punishment points, respectively, as a way of enforcing norms of cooperation. Finally, the Vote treatment implements an endogenous enforcement institution by allowing subjects to vote as to whether the reward or sanction institution should be used. These treatments are administered in both VCM and CPR environments, which means we have a 4x2 mixed design (4 treatments within-subjects, and CPR or VCM as between-subjects factors). Subjects were matched using an anonymous partner matching protocol, such that groups were kept constant.

2.1. Treatment parameters

Baseline treatments: In the Baseline VCM treatment, each of five homogenously endowed subjects allocate 20 ECU (*Experimental Currency Units*) to a private or a group account. Payoffs, as a function of the contribution of subject i, x_i , are defined as follows:

$$\pi_i^{VCM} = 20 - x_i + 0.3 \sum_{i=1}^{5} x_i$$
 (1)

In the Baseline CPR treatment, each of the five group members may each withdraw $w_i \in [0,20]$ from the group account. The payoff function of subject i is the following:

$$\pi_i^{CPR} = w_i - 0.3 \sum_{j=1}^{5} (w_j - 100) = w_i + 30 - 0.3 \sum_{j=1}^{5} w_j$$
 (2)

_

⁹ In contrast with Fehr and Gächter (2000), our Baseline treatments provide subjects with feedback regarding each other group member's contributions at the end of each period (thus keeping feedback constant across treatments).

It can be easily seen from eq. (1), and (2) that the two games are equivalent with $w_i = 20 - x_i \ \forall i \in \{1,...,5\}$

Sanction treatments: The sanction institution is implemented exogenously. Each period now consists of two stages. The first stage is similar to the Baseline treatments. In the second stage, the subjects have the opportunity to assign costly sanction points, P, to each other group member. The payoff function, shown in the case of the CPR game, becomes:

$$\pi_i^{CPR} = (w_i + 30 - 0.3 \sum_{j=1}^{5} w_j) - \sum_{j \neq i} cP_{ji} - \sum_{i \neq j} kP_{ij}$$
 (3)

In eq. (3), $\sum_{j\neq i} cP_{ji}$ is the total cost of sanctions assigned by subjects j to subject i, with c

indicating the per-unit cost of each point received (c=2 ECU).¹⁰ $\sum_{i\neq j} kP_{ij}$ is the total cost to subject i

of the sanctions she imposes on all subjects j, with k=1 ECU being the cost to i of each sanction point assigned to any other player. A subject can assign a maximum of 10 sanction points to each other player. The total cost of points received cannot exceed the subject's earnings from the first stage.

Reward treatments: These treatments are similar to the Sanction treatments except that instead of punishing others, each subject can reward them by assigning reward points, R. Each reward point assigned costs k=1 ECU and each reward point received increases one's payoff by c=2 ECU. The payoff function, again shown in the case of the CPR game, is:

$$\pi_i^{CPR} = (w_i + 30 - 0.3 \sum_{j=1}^{5} w_j) + \sum_{j \neq i} cR_{ji} - \sum_{i \neq j} kR_{ij}$$
 (4)

8

¹⁰ In Fehr and Gächter (2000) and in most following studies on sanctions in VCM games, the cost ratio is 1:3. We chose a weaker 1:2 ratio because we wanted to hold this ratio constant for reward and sanction points. We feared that using a higher ratio for reward points would lead subjects to assign points to others not to enforce the cooperation norm, but to create reciprocity and increase payoffs. A lower ratio should, we thought, limit this motivation.

where $\sum_{j\neq i} cR_{ji}$ is the total gain of the rewards assigned by players j to player i and $\sum_{i\neq j} kR_{ij}$ is the

total cost to player *i* of all points assigned to others. A maximum of 10 points can be assigned to each other player and the total gain of points received cannot exceed the subject's earnings from the first stage.

Vote treatments: Here, the sanction or reward institution is implemented endogenously by adding a preliminary stage where subjects vote once for whether the Reward or Sanction institution should apply to the subsequent rounds in the treatment. Voting entails no monetary cost, the majority vote institution is implemented, and there is no feedback on individual votes of others.¹¹

2.2. Experimental procedures

The experiment was programmed using the Z-Tree software (Fischbacher, 2007). All sessions were conducted in the experimental laboratory of GATE (Groupe d'Analyse et de Théorie Economique) in Lyon, France. The experiment consists of nine sessions in total (five CPR and four VCM sessions). Within a session, the Baseline (B) treatment was always played first. The Reward (R) and Sanction (S) treatments were always adjacent (but counterbalanced in order). The Vote (V) treatment was counterbalanced to be either before or after the Reward and Sanction treatments, which allows us to identify how inclinations for either rewards or sanctions were modified by the experience of these institutions. For groups where the Vote treatment occurred prior to the Reward and Sanction treatments, the two institutions were first described to each subject. Table 1 displays the details of the sessions, including treatment orderings administered.

[Insert Table 1 about here]

1

¹¹ Our procedure differs from that used in Sutter *et al.* (2010). In their design, subjects could vote between standard VCM, reward, and punishment by approval voting; voting was costly and voluntary, and voting was repeated until unanimity was achieved.

In a session, subjects played 10 periods in the Baseline and seven periods in each of the three other treatments.¹² It was common knowledge that group member ID numbers were re-matched at the beginning of each period so that it was impossible to reciprocate the action of a specific group member in the previous period.¹³ The final earnings in these tasks were the sum of payoffs from all 31 periods.

Each session involved 20 subjects, 8 to 10 of whom were police commissioners. Participants were not aware of the characteristics of the other participants. This means that, for instance, business and engineering students did not know that they were interacting with police subjects. Upon arrival, and after informed consent was obtained, subjects drew a ticket from an opaque bag assigning them to a specific terminal in the laboratory. The instructions were distributed for each part after completion of the previous part (see Appendix).¹⁴ After reading the instructions aloud, we verified each subject's understanding of the instructions by means of a questionnaire and any questions were answered in private.¹⁵ Sessions lasted two hours on average. The average subject earnings were €26.19 (S.D.=4.39). Subjects were paid their earnings in private in a separate room.

.

¹² Initially, we planned to run 10 periods in each of the four treatments. Unfortunately, and despite a pilot session with our usual subject-pool, we realized during the first session that some subjects were very slow to make decisions. Therefore, we decided to reduce the number of periods to seven after the Baseline treatment. We kept the same structure for the remaining sessions. For comparison, we chose to restrain our data analysis to periods 1 to 7 in the session where we ran 10 periods for all treatments.

¹³ This was done to avoid counter-punishment (Denant-Boemont *et al.*, 2007; Nikiforakis, 2008) or counter-rewarding (Stoop *et al.*, 2011), as it has been shown that this possibility affects greatly the dynamics of groups.

¹⁴ The instructions use the terms « contribution » in the VCM and « withdrawal » in the CPR. Sanctions (rewards) were labeled as "points that decrease (increase) others' payoffs".

¹⁵ At the beginning of the session we elicited risk attitudes using the Holt and Laury (2002) procedure. We found no significant difference between subject pools (the mean numbers of safe choices out of 10 were 5.83 (1.78) and 5.82 (1.71) for police and non-police subjects, respectively (Mann-Whitney test, two tailed, p=0.910). After risk elicitation, participants played a trust game (Berg *et al.*, 1995) in both roles under the strategy method. We found no significant difference between subject pools in trusting behaviors (the mean amounts sent by player A to player B out of 10 were 2.69 (S.D.177) and 2.41 (SD 1.88) for police and non-police subjects, respectively (Mann-Whitney test, two tailed, p=0.448). Results from these two tasks were only given at the end of the session.

2.3. Subject pools

In total, 180 subjects from two different pools participated in this experiment. The regular pool includes 93 subjects who were recruited via the ORSEE software (Greiner, 2004). Most were undergraduate students from the selective local engineering and business schools; the minority are older participants, either employees on the campus or retirees.

The other subject-pool consists of 87 individuals who had recently passed the very competitive national exam of police commissioners. We have two main types of subjects within this pool. The majority (73 of 87) were still studying in the French national school of police commissioners (*Ecole Nationale Supérieure de la Police*, or ENSP), the unique school for police commissioners in France located in the suburbs of Lyon. A minority (14 subjects) had finished training at ENSP two years prior and either had a permanent position as police commissioners or were in internships at the time of our experiments. These subjects participated in our experiment during a post-training return to ENSP, and participation was voluntary. The participants had to commit not to reveal the experimental protocol to other subjects before completion of all the sessions.

Our police sample is representative of the population of French newly appointed police commissioners since each promotion includes 40 students who spend two years at ENSP (meaning that the participation rate for the students at ENSP is above 90%). On average, police subjects are older (mean: 32.82 ± 7.37 year old, min=23, max=48) than the subjects from the other pool (mean: 24.82 ± 9.22 year old, min=18, max=64). Additionally, police subjects are more typically male (79.66% compared to 44.26% males in the other subject pool).

_

¹⁶ Note that we have variation in age across both subject-pools, and we systematically control for age in the analysis.

3. Theoretical predictions

3.1. Standard predictions

We first derive predictions based on rational and selfish money maximizing agents, in which case the predictions are similar for police and non-police subjects. The equilibrium in a negative setting (CPR) is the same as in a positive one (VCM). Thus, we will merely describe predictions as a function of the enforcement institution and not the framing of the social dilemma.

In the Baseline treatments, it can easily be seen from equations (1) and (2) that the dominant strategy Nash equilibrium is for all subjects to place all 20 ECU in their private account ($x_i = 0$) contributing nothing to the public good or, alternatively, extracting all from the common resource ($w_i = 20$). In equilibrium, each subject earns 20 ECU and total group earnings are 100 ECU. In contrast, the strategy leading to the Pareto equilibrium is $x_i = 20$ (or, $w_i = 0$), which generates total group earnings of 150 ECU (or 30 ECU per subject).

In both the Sanction and the Reward treatments, the only subgame perfect equilibrium, whether played once or finitely repeated, is also $x_i = 0$ or $w_i = 20$ for all i and no use of sanctions or rewards because both are costly. In the Vote treatment, purely self-interested individuals should be indifferent between available institutions. Contribution or withdrawal behavior should not be affected by the choice of enforcement institution since sanctions/rewards are not credible.

In sum, with money-maximizing self-interested play, the equilibrium prediction is the same across all enforcement institutions, games, and subject pools. Observed differences must therefore be attributed to behavioral factors resulting from a desire to enforce behavioral norms and/or the psychological impact of a positive vs. negatively framed decision environment.

3.2. Behavioral predictions

Our first set of conjectures concerns the norm of cooperation in the Baseline. Introducing otherregarding preferences might take the form of advantageous inequity aversion (Fehr and Schmidt, 1999), social preferences for fairness and efficiency (Charness and Rabin, 2002), or imperfect conditional cooperation (Fischbacher *et al.*, 2001; Fischbacher and Gächter, 2010). Such theories predict that cooperation may result with sufficient numbers of cooperators in a group, though contributions may still decline over time. One may therefore conjecture that people with other-regarding preferences should contribute positive amounts of their endowment in all treatments.

Regarding subject pool effects, we predict that police commissioners will be more cooperative than others, given their stronger norm of civic cooperation and because they self-selected into a public good oriented occupation where helping others is key motivation (Raganella and White, 2004). Our conjecture is that civil servants, whose job is to serve public interests, might be more cooperative than a standard subject-pool because those in mission-oriented jobs are usually intrinsically motivated agents (Besley and Ghatak, 2005) who place more value on the output of public organizations (François, 2000).¹⁷ This prediction is also based on evidence from cross-cultural studies showing that cooperation in VCM games is lower in countries with weak norms of civic cooperation and weak laws (Herrmann *et al.*, 2008).

Regarding framing effects, based on the previous literature, we also expect to observe framing effects leading to higher cooperation in the VCM game than in the CPR game, despite similar monetary incentives (Andreoni, 1995; Park, 2000; Messer *et al.*, 2007).

We summarize our first set of conjectures as C1:

C1: a) Police subjects will cooperate more than non-police subjects. b) Cooperation is more likely in the VCM than in the CPR game.

¹⁷ Investigations on the motivation for entering the police emphasize the importance of non-monetary dimensions, such as the willingness to help people and social status (Hageman, 1979; Moon and Hwang, 2004; Raganella and White, 2004; Tarng *et al.*, 2008; Wu *et al.*, 2009). Social contribution is also ranked as the first determinant of job satisfaction by police officers (Carlan, 2007).

Our second set of conjectures is related to exogenous norm enforcement institutions. Sutter *et al.* (2010) demonstrate that the use of rewards in equilibrium is predicted by the Charness and Rabin model of social preferences only if there are enough subjects who value social welfare as strongly as their own payoff. Punishment in equilibrium is predicted by the inequity aversion model only under very restrictive conditions. Based on previous evidence, we conjecture that a fraction of the subjects will sacrifice resources to sanction and/or reward and that rewards will be preferred to sanctions because they are more efficient (Sefton *et al.*, 2007; Rand *et al.*, 2009; Sutter *et al.*, 2010). Because their occupation is mission-oriented (Besley and Ghatak, 2005) and also because it requires expertise in law enforcement to fight deviant behavior (Wu *et al.*, 2009), we conjecture that police subjects will be willing to bear a disproportionate burden of the enforcement costs in punishing norm violators. Finally, regarding framing effects, since less cooperation might be observed in the CPR context, we expect to observe relatively more sanctions in the CPR. In addition, we also expect more sanctions in the CPR because norm violation involves active destruction of the resource, which may trigger more negative emotions.

We summarize our second set of conjectures as C2:

C2: a) Police subjects will enforce norms more than non-police, particularly with sanctions and in the CPR context. b) More sanctions (less rewards) will be assigned in the CPR context.

Our last set of conjectures is related to the endogenous norm enforcement institutions. Because police fight crime with threats and sanctions, we conjecture that police commissioners are more inclined to vote in favor of sanctions than the other subjects. We also predict that, as government agents, they use the institution more intensely when it results from a democratic vote. Finally, endogenously selected institutions are expected to better sustain cooperation than exogenously implemented institutions (see Tyran and Feld, 2006; Kosfeld *et al.*, 2009; Sutter *et al.*, 2010).

We summarize our third set of conjectures as C3:

C3: a) Police subjects will vote more in favor of the sanction institution than others. b) Subjects, especially police subjects, will more intensively use enforcement when the institution results from a democratic vote. c) Endogenous institutions will increase cooperation relative to exogenously implemented institutions.

4. Results

4.1. Cooperation

In what follows, 'contribution' refers to the amount *not* extracted from the group account in the CPR game, or the amount placed in the group account in the VCM game. Figures 1 and 2 display mean contributions over time per treatment in the VCM and CPR games, respectively.

[Insert Figures 1 and 2 about here]

Both figures exhibit the standard decay of contributions over time in the Baseline treatments. Focusing first on the exogenous enforcement institutions, we find that mean contributions are significantly higher in the Sanction treatments compared to Baseline treatments (Mann-Whitney test, p=0.0004 and p=0.0247 in the VCM and the CPR games, respectively). Mean contributions are also higher in the Reward treatments compared to Baseline treatments (p=0.0288 and 0.0514). Sanctions tend to outperform Rewards, but the difference is not significant (p=0.2913 and 0.2035). These findings are consistent with previous literature. Figures 1 and 2 also indicate that when a vote resulted in using the Sanction institution, cooperation increases dramatically compared to Baseline (p=0.007 and 0.001, in the VCM and CPR games, respectively). Endogenous sanctions also increase contributions compared to exogenous sanctions in the VCM game (p=0.065), but not in the CPR game (p=0.221). Compared to Baseline, the increase in contributions from endogenous rewards is not statistically significant (p=0.148 and 0.484 in the VCM and the CPR games, respectively), nor is the increase seen with exogenous rewards institutions (p=0.511 and 0.526). Regarding framing effects, our data show that contributions are

higher in VCM compared to CPR, but the differences are not statistically significant. Baseline mean contributions, in terms of ECUs, are 6.49 in VCM and 5.46 in the CPR game (Mann Whitney, p=0.324). In the Sanction treatment they are 13.10 (VCM) compared to 10.91 (CPR) (p=0.347), while in the Reward treatment they are 10.94 (VCM) and 8.32 (CPR) (p=0.156).

We turn next to comparisons across subject-pools. Figure 3 displays average contribution levels for police and non-police subjects, by treatment in the VCM and the CPR games.

[Insert Figure 3 about here]

As shown in Figure 3, in all treatments, police subjects cooperate more on average than the others but the differences are not significant. The lack of a statistically significant subject pool effect is true in all treatments examined (Mann-Whitney, p>0.10 in all cases), except for the Vote-Sanction treatment, where police subjects contribute significantly more than non-police (18.42 vs 17.03 ECU, p=0.088). The fact that most non-parametric tests fail to identify significant effects here is not that surprising since our subject-pools differ on several characteristics not controlled for in the non-parametric data analysis. We therefore appeal to parametric data analysis to further investigate differences across subject pools.

Table 2 reports three random-effects Tobit regressions analyzing the determinants of the contribution decision. Random effects control for the lack of independence of the contributions of a given subject across decision rounds and Tobit models are justified by the fact that contributions are censured both at 0 and 20 ECU. We pool the data from all treatments and we standardize contributions of individual i in period t as the dependent variable by defining contributions in the CPR game as the amount $(20-w_{it})$ that is *not* withdrawn from the common resource. In models (1) to (3) of Table 2, independent variables include a dummy variable for the VCM game and treatment dummies, with the Baseline omitted as the reference treatment. We also include controls for period (1-7) and a dummy for the last period to control for end-game

effects. Model (2) adds a dummy for police subjects (*Police*) and other demographic controls. Model (3) adds a dummy for police commissioners being in an active position after training (*Police in activity*). In models (2) and (3), we also control for trust and political orientation.¹⁸

[Insert Table 2 about here]

Table 2 shows that cooperation is higher when norm enforcement is possible, even more so under the Sanction treatments than under the Reward treatments relative to the Baseline. The coefficient of the Sanction treatment is significantly higher than the coefficient of the Reward treatment. We also find that endogenous sanctions lead to higher contributions than exogenous sanctions. In contrast, the coefficient of the Vote Reward treatment is not different than the coefficient of the Reward treatment. This could result from the fact that a majority vote in favor of sanctions is a clearer signal against free-riders than a vote in favor of rewards. These estimated effects are robust across models. Table 2 also indicates that, once we control for other variables, contributions are significantly higher in the VCM than in the CPR game, which supports C1b.

Table 2 also shows that the police-subjects contribute significantly more than the non-police subjects.¹⁹ This finding supports conjecture C1a. Some experience in police work does not make any significant difference. In an additional estimate (not reported here but available upon request), we also tested whether the framing effect was different across subject pools by including an interaction term "police subject*VCM". This variable is not statistically significant.

These findings are summarized in Result 1.

_

¹⁸ "Trust" corresponds to the amount sent by player A to player B in the trust game. The "political orientation" variable corresponds to the response to the following question in the post-experimental questionnaire: «In politics one usually speaks of right and left. Where do you situate yourself on a scale from 1 on the left to 10 on the right? ». ¹⁹ Gächter *et al.* (2004) also report that non-students contribute more than students but their results are from a one-shot VCM environment as opposed to our finding in a multi-period environment. In what follows, our additional results regarding norm enforcement and preference for punishments over rewards helps us attribute the subject pool effects we report to the special attributes of police officers, as opposed to non-students in general.

Result 1. a) Cooperation is higher when norm enforcement is possible. b) Sanctions are more effective than rewards. c) Endogenous sanctions lead to higher contributions than exogenous sanctions. d) contributions are significantly higher in the VCM than in the CPR game. e) Police subjects contribute significantly more than non-police subjects.

4.2. Sanctions and Rewards

Figures 4 and 5 show the evolution of mean enforcement points assigned across periods in the VCM and CPR contexts, respectively. These figures show that subjects are willing to use both rewards and sanctions to enforce norms, even at personal cost. The use of the enforcement institutions declines over time in both games. It may be the case that enforcement is less necessary once it has been previously used within a group. A notable exception is that endogenous sanctions tend to increase in last 1-2 periods. These figures also show that there is no systematic tendency to more intensively use sanctions relative to rewards, except when the institution is endogenous. In this case, subjects are more willing to reward than punish in the VCM game (Mann-Whitney test, p=0.093), but not in the CPR game (p=0.513).

[*Insert Figures 4 and 5 about here*]

Figure 6 suggests that police subjects enforce norms more intensively than non-police subjects in all treatments, and this difference seems larger in the CPR game. It also shows that the mean number of both sanction and reward points is lower in the VCM than in the CPR game.

[*Insert Figure 6 about here*]

Table 3 analyzes the determinants of norm enforcement by means of random-effects Tobit models to control for censored observations. We removed from this analysis the Baseline treatment. The dependent variable is the number of assigned points (both punishment and reward points) by each player *i* to another player *j*. In model (1) of Table 3, we include controls for the VCM game and for each enforcement institution (Reward treatment is the reference category).

Controls are included for points received in the previous period, period of the game, a dummy for last period, dummies for police-subjects, and other demographics. Model (2) includes several interaction variables to check whether police subjects' decisions differ across treatments.

[Insert Table 3 about here]

Table 3 shows that subjects assign significantly less punishment points than rewards and that the number of points assigned declines over time. It indicates that police subjects are more likely to engage in norm enforcement than the other subjects. Model (2) shows that police subjects are more willing to enforce norms using sanctions. Police subjects also use rewards significantly more as long as the reward institution is endogenously implemented (i.e., by vote).

Tables 4 and 5 analyze the determinants of the number of punishment and reward points a subject assigns to each other group member by estimating random-effects Tobit models. Model (1) includes controls for the VCM game, whether the enforcement institution was endogenous or exogenous, points received in the previous period, and other variables mentioned before. Compared to model (1), model (2) also includes a variable to measure the positive deviation of the contribution of the subject being assigned points from the average of the rest of the group (Pos Dev Avg), as well as a variable to measure the absolute value of a negative deviation from the group average (|Neg Dev| Avg). Note that one's own contribution is included in the group average contribution levels being considered in Pos Dev Avg and |Neg Dev| Avg, and so these models estimate effects while controlling for the subject's contribution level. Avg Contr Others measures the effect of others' contributions (excluding the target's contribution) on one's own decision to assign points. In addition, we control for trust and political orientation. The last two models are similar to (2) but estimate the model separately for exogenous (model (3)) versus endogenous (model (4)) enforcement institutions.

[Insert Tables 4 and 5 about here]

Table 4 shows that subjects are significantly more willing to sanction group members in the CPR than in the VCM game when the sanction institution is implemented exogenously (model (3)). Subjects contributing more (less) than the group average are uniformly less (more) sanctioned, and subjects assign fewer points the higher others in one's group contributed. There is also evidence of blind negative reciprocity and of a declining time trend for norm enforcement via sanctions. Police subjects are more willing to sanction than non-police subjects. The magnitude of this effect is particularly large for newly minted commissioners with no job experience (model (4)). Two-stage Heckit estimations (not reported here but available upon request) show that the difference between subject-pools is due to the extensive margin decision to punish or not, and not to the intensive margin decision to assign more or less punishment points.

Table 5 show that an endogenous reward institution marginally increases the likelihood of rewarding group members (model (2)). Subjects assign more reward points to those contributing more than the group average, and more reward points in general when others contribute more. There is also evidence of blind positive reciprocity and a negative time trend. Police commissioners assign more reward points than other subjects but only when the reward institution results from a majority vote (models (3) and (4)).

To sum up, Tables 3 to 5 reveal three results of particular interest. First, subjects are significantly less willing to punish than reward others and they are less inclined to use sanctions in the VCM than in the CPR game, independent of the lower contribution levels in the CPR context. This may reflect the fact that the negative frame of the CPR context is more likely to generate negative emotions and induce the use of punishment. Secondly, police subjects, especially those in activity, enforce norms with punishment significantly more than non-police subjects. This supports our conjecture C2a. There is also some evidence that novice police commissioners enforce norms with rewards significantly more than others. We attribute these

police subject results to the fact that police work is one where law enforcement is almost entirely by use of sanctions, and experience with punishment and crime in their occupation may train their preferences towards punishment. Third, police commissioners tend to use the institutional norm enforcement more than the non-police subjects when the institution results from a majority vote. This police-specific "democracy effect" might result from the civic values in the occupation of police officers. For the whole sample, an enforcement institution resulting from a majority vote leads to higher norm enforcement, but only when the norm enforcement institution is reward. This is also a novel result in the literature.

Our main findings regarding norm enforcement are summarized in Result 2.

Result 2. a) Police subjects enforce norms significantly more than non-police, especially with sanctions. b) Police enforce norms significantly more when the enforcement institution results from a majority vote, while for the whole subject pool, this democracy effect is only observed for the reward institution. c) More sanctions are used under the CPR than under the VCM.

4.3. Voting on norm enforcement Institutions

Table 6 displays the distribution of votes for the reward and sanction institutions for each pool of subjects in the VCM and CPR games.

[Insert Table 6 about here]

Table 6 indicates that subjects are much more likely to choose the Reward over the Sanction institution. The proportion preferring rewards is significantly higher than the proportion preferring sanctions in both VCM and CPR games (binomial tests; p<0.01 for both), and there is no difference between the two games (X^2 test, p = 0.941). Although the majority of police subjects still voted for Rewards, they were more inclined to vote for Sanctions compared to non-police (32% vs. 24% for CPR and 35.1% vs. 20.9% for VCM). A X^2 -test indicates that the difference is however not statistically significant (p= 0.156 and p=0.373 for VCM and CPR, respectively).

Table 7 investigates the individual determinants of the vote in favor of the sanction institution by estimating Probit models. In model (1), the independent variables include a dummy variable for the VCM game and a control indicating whether the vote occurs after the subjects have experienced both enforcement institutions. Model (2) adds a dummy variable to account for whether the subject is a police commissioner and demographic controls. The last model also controls for whether the police subject already has some experience (i.e., "in activity").

[Insert Table 7 about here]

Supporting conjecture C3a, Table 7 confirms that police subjects exhibit a higher preference for sanctions compared to others. This preference is significant only for commissioners with more experience with the police, suggesting that a longer exposure to crime and punishment reinforces confidence in sanctions. In parallel, a longer experience to possible free riding and with each institution increases the preference for sanctions as shown by the significant coefficient associated to the variable "vote with experience of the game". Sanctions become more appealing after observing the decay of cooperation and the higher impact of sanctions relative to rewards. This leads to our next result regarding the police subjects:

Result 3. Police subjects are more likely to vote for the sanction institution compared to others. This effect is driven by those with work experience as police commissioners.

4.4. Efficiency

Lastly, we investigate the efficiency, as measured by the sum of final payoffs. Table 8 reports the first-stage and final payoffs in all treatments and games. Pooling the data from the VCM and CPR games, the first column indicates that the mean payoffs after the contribution stage (i.e., before enforcement points are subtracted or added) rank as follows: 22.96 ECU in the Baseline, 24.13 in Vote Reward, 24.74 in Reward, 25.94 in Sanction, and 28.91 in Vote Sanction. However, mainly due to the destruction of resources by sanctions, the final payoff ranking

differs: 18.84 ECU in Sanction, 22.96 in Baseline, 24.10 Vote Sanction, 26.65 in Vote Reward, and 26.88 in Reward. Table 8 also indicates that in all treatments the mean first-stage and final payoffs are higher in the VCM than in the CPR game, with the highest efficiency achieved when using rewards in both games and the highest efficiency losses associated with the sanction enforcement institution in the CPR game.

Finally, Table 9 reports the estimations of random-effects Generalized Least Squared models, in which the dependent variable is either the first-stage payoff (models (1) and (2)), or the final payoff (models (3) and (4)). Independent variables are those used in previous regressions, with the addition in models (2) and (4) of a variable indicating the number of police subjects in the group.

[Insert Tables 8 and 9 about here]

Both models (1) and (2) show significant treatment coefficients, indicating that introducing a norm enforcement institution increases first-stage payoffs by encouraging cooperation. The coefficients are particularly high in the Vote Sanction treatments. Models (3) and (4) show that the Reward institution, whether implemented by vote or exogenously, increases efficiency. In contrast, the Sanction institution decreases efficiency, though the magnitude of the loss is small when sanctions are implemented by vote. Interestingly, those in groups with more police subjects make higher payoffs because police subjects tend to cooperate more and bear a higher share of the enforcement costs. This leads to our final result:

Result 4. a) Sanctions increase cooperation the most, but rewards increase overall efficiency. b) Efficiency is systematically higher in the VCM than in the CPR game. c) Police subjects do not earn more than the other subjects, but their presence in a group increases efficiency in the group.

5. Discussion

In this study, we examined norm enforcement using either carrots or sticks in two distinct social dilemmas (VCM and CPR). A field-experiment element in our design was the use of a sample of French police commissioners along with a standard subject pool. We have three main sets of findings.

First, experience with a "destructive" social dilemma context, either in the experiment (i.e., the CPR context versus VCM) or in real life through longer exposure to crime in police work, leads to a stronger use of sanctions. We also find that police subjects with some work experience show more preference for sanctions compared to non-police. These results contribute to our understanding of how police officers behave in social dilemmas. More sanctions are used in the CPR game than in the VCM game, even after controlling for lower contributions in the CPR context. This is possibly because a negative frame may triggers more negative emotions than a positive frame for the social dilemma. Rewards are not used any more frequently in the VCM than in the CPR game and they become less effective than sanctions over time in both games. Our results are also important because they lend some support to the external validity of laboratory games: despite our artificial environment, norm enforcement behavior in the laboratory is correlated with some experience in norm enforcement in real settings such as law enforcement. Finally, a longer exposure to free riding over time in the experimental game also leads subjects to favor sanctions over rewards for norm enforcement.

Secondly, we show that individuals in a mission-oriented occupation responsible for norm enforcement, like police commissioners, are both more cooperative in social dilemmas and they bear more of the costs of the norm enforcement. This is especially true when the enforcement institution uses punishment. This translates into higher earnings for groups populated with more police subjects.

Thirdly, when the choice of the institution depends on voting, a large majority of individuals prefer Rewards over Sanctions in both the CPR and VCM games. This result extends that of Sutter *et al.* (2010) to a wider set of conditions. This preference may be due to a willingness to avoid the loss of efficiency associated with sanctions and/or the perspective of mutual benefits through positive reciprocity within groups. Interestingly, individuals are more likely to enforce norms, in general, when the majority has selected the enforcement institution compared to when it is imposed. This effect is stronger in police commissioners who are particularly sensitive to the democratic implementation of both types of enforcement institutions, possibly because they are more reactive to civic virtues and to intrinsic motivation in general. Finally, we find that the endogenous sanction institution leads to higher contributions compared to the corresponding exogenously imposed institution.

We acknowledge a number of limitations to our study. It would be desirable to recruit more experienced police commissioners. Indeed, this would allow us to better identify whether the police-subject effect is due to intrinsic motivation and self-selection, or whether it is due to the role of experience in law enforcement. Moreover, the low number of periods in our experiment penalizes sanction efficiency because the benefits of sanctions take more time to develop than the benefits of rewards. Despite these limitations, we believe that it is important to expose norm enforcement mechanisms to a large variety of environmental and institutional conditions so as to evaluate their robustness and derive policy implications on institutional design.

References

- Anderson, C.M., Putterman, L. (2006). Do Non-Strategic Sanctions Obey the Law of Demand? The Demand for Punishment in the Voluntary Contribution Mechanism. *Games and Economic Behavior* 54 (1), 1-24.
- Andreoni, J. (1988). Why Free Ride? Strategies and Learning in Public Goods Experiments. *Journal of Public Economics* 37, 291-304.
- Andreoni, J. (1995). Warm-glow versus cold-prickle: the effects of positive and negative framing on cooperation in experiments. *The Quarterly Journal of Economics* 110(1), 1–21.
- Andreoni, J., Harbaugh, W., Vesterlund, L. (2003). The Carrot or the Stick: Rewards, Punishments and Cooperation. *American Economic Review*, 93(3), 893-902.
- Barr A. (2001). Social Dilemmas and Shame-based Sanctions: Experimental results from rural Zimbabwe. Working Paper 2001-11, Centre for the Study of African Economies University of Oxford.
- Becker, G.S. (1968), « Crime and Punishment: An Economie Approach », *Journal of Political Economy*, 76: 169-217.
- Benoit, J.P., Dubra, J. (2004). Why do Good Cops Defend Bad Cops? *International Economic Review*, 45(3), 787-809.
- Bernhard, H., Fehr, E. and Fischbacher, U. (2006). Group affiliation and altruistic norm enforcement. *American Economic Review* 96(2), 217–221.
- Besley, T., Ghatak, M. (2005). Competition and incentives with motivated agents. *American Economic Review* 95(3), 616-636.
- Bochet, O., Page, T., Putterman, L. (2006). Communication and Punishment in Voluntary Contribution Experiments. *Journal of Economic Behavior and Organization* 60 (1), 11-26.
- Carlan, P.E. (2007). The Search for Job Satisfaction: A Survey of Alabama Policing. *American Journal of Criminal Justice* 32(3),74-86.
- Carpenter, J.P. (2007). Punishing Free Riders: How Group Size Affects Mutual Monitoring and the Provision of Public Goods. *Games and Economic Behavior* 60 (1), 31-51.
- Cason, T.N., Gangadharan, L. (2013). Swords without covenants do not lead to self-governance. Krannert School of Management, Purdue University.
- Charness, G., Rabin, M. (2002). Understanding social preferences with simple test. *The Quarterly Journal of Economics* 117, 817–869.
- Cox, J.C., Friedman, D., Sadiraj, V. (2008). Revealed Altruism. *Econometrica* 76, 31-69.
- Cox, J.C., Ostrom, E., Sadiraj, V., Walker, J.M. (2013). Provision versus appropriation in symmetric and asymmetric social dilemmas. *Southern Economic Journal* 79(3), 496-512.
- Cox, J.C., Servátka M., Vadovič, R. (2013). Status Quo Effects in Fairness Games: Reciprocal Responses to Acts of Commission vs. Acts of Omission. *Working Paper* Georgia State University.
- Denant-Boemont, L., Masclet, D., Noussair, C. (2007). Punishment, counterpunishment and sanction enforcement in a social dilemma experiment. *Economic Theory* 31 (1), 145-167.
- Dickinson, D.L. (2001). The Carrot vs. the Stick in Work Team Motivation. *Experimental Economics* 4(1), 107-124.

- Dugar S. (2013) Non-Monetary Incentives and Opportunistic Behavior: Evidence from a Laboratory Public Good Game. *Economic Inquiry*, 51 (2), 1374-1388.
- Fehr, E., Gächter, S. (2000). Cooperation and Punishment. *American Economic Review* 90(4), 980-994.
- Fehr, E., Schmidt, K. (1999). A Theory of Fairness, Competition and Cooperation. *The Quarterly Journal of Economics* 114, 817–868.
- Fischbacher, U. (2007). z-Tree: Zurich Toolbox for Ready-made Economic Experiments. *Experimental Economics* 10 (2), 171-178.
- Fischbacher, U., Gächter, S., Fehr, E. (2001). Are People Conditionally Cooperative? Evidence from a Public Goods Experiment. *Economics Letters* 71 (3), 397-404.
- Fischbacher, U., Gächter, S. (2010). Social Preferences, Beliefs, and the Dynamics of Free Riding in Public Goods Experiments. *American Economic Review* 100(1): 541-56.
- Forsythe R., Horowitz, J.L., Savin, N.E., Sefton, M. (1994). Fairness in simple bargaining games. *Games and Economic Behavior* 6, 347-369.
- François, P. (2000). 'Public service motivation' as an argument for government provision. Journal of Public Economics 78(3), 275-299.
- Friebel G. and M. Kosfeld (2013). "Sorting of Motivated Agents: Evidence from Applicants to the German Police", IZA Workshop on Behavioral Organizational Economics June 17-18th, Bonn.
- Gächter, S., Herrmann, B. (2011). The limits of self-governance when cooperators get punished: Experimental evidence from urban and rural Russia. *European Economic Review*, 55, 193-210.
- Gächter, S., Herrmann, B, Thöni, C. (2004). Trust, voluntary cooperation, and socio-economic background: Survey and experimental evidence. *Journal of Economic Behavior and Organization* 55, 505-531.
- Gächter, M., Savage, D., Torgler, B. (2009). The Relationship between Stress and Social Capital among Police Officers, Working Paper 250, School of Economics and Finance, Queensland University of Technology.
- Greiner, B. (2004). An Online Recruiting System for Economic Experiments. In: Kurt Kremer, Volker Macho (Eds.). Forschung und wissenschaftliches Rechnen 2003. GWDG Bericht 63, Göttingen: Ges. für Wiss. Datenverarbeitung, 79-93.
- Gürerk, O., Irlenbusch, B., Rockenbach, B. (2006). The Competitive Advantage of Sanctioning Institutions. *Science* 312, 108-111.
- Hageman, M.J.C. (1979). Who joins the force for what reasons: An argument for 'the new breed'. *Journal of Police Science and Administration*, 7(2), 206-210.
- Henrich, J., Boyd, R., Bowles, S., Camerer, C., Fehr, E., Gintis, H., McElreath, R. (2001). In search of Homo Oeconomicus: Behavioral experiments in 15 small-scale societies. *American Economic Review* 91(2), 73-78.
- Herrmann, B., Thöni, C., Gächter, S. (2008). Antisocial punishment across societies. *Science* 319, 1362-1367.
- Holt, C.A, Laury, S.K. (2002). Risk Aversion and Incentive Effects. *American Economic Review* 92(5), 1644-1655.

- Isaac, R.M., Walker, J.M., Thomas, S.H. (1984). Divergent Evidence on Free Riding: An Experimental Examination of Possible Explanation. *Public Choice* 43 (2), 113-149.
- Janssen, M., Holahan, R., Lee, A., Ostrom, E. (2010). Lab Experiments for the Study of Social-Ecological Systems. *Science*, 30 April, 328, 613-617.
- Kahneman, D., Tversky, A. (1979). Prospect theory: An analysis of decisions under risk. *Econometrica* 47 (2), 263–291.
- Kosfeld, M., Okada, A., Riedl, A. (2009). Institution Formation in Public Goods Games. *American Economic Review* 99 (4), 1335-1355.
- Lazear E. (1995). Personnel economics. Cambridge Mass MIT Press
- Ledyard, J. (1995). Public Goods: a Survey of Experimental Research. In Kagel, J., Roth, A.E. (Eds.), *Handbook of Experimental Economics*. Princeton, NJ: Princeton University Press, 111-194.
- Masclet, D., Noussair, C., Tucker, S., Villeval, M.C. (2003). Monetary and Non-Monetary Punishment in the Voluntary Contributions Mechanism. *American Economic Review* 93(1), 366-380.
- Messer, K.D., Zarghamee, H., Kaiser, H.M., Schultze, W.D. (2007). New hope for the voluntary contributions mechanism: The effects of context. *Journal of Public Economics* 91, 1783-1799.
- Miguel, E. and Gugerty, M.K. (2005). Ethnic diversity, social sanctions and public goods in Kenya. *Journal of Public Economics* 89, 2325–2368.
- Moon B., Hwang, E. (2004). The reasons for choosing a career in policing among South Korean police cadets. *Journal of Criminal Justice* 32, 223-229.
- Nikiforakis, N. (2008). Punishment and counter-punishment in public-good games: Can we really govern ourselves? *Journal of Public Economics* 92, 91–112.
- Nikoforakis, N., Normann, H. T., (2008). A Comparative Statics Analysis of Punishment in Public-Good Experiment. *Experimental Economics* 11,.358-369.
- Noussair, C., van Soest, D. and Stoop, J. (2011). Punishment, reward, and cooperation in a framed field experiment. Munich Personal RePEc Archive.
- Ostrom, E. (2000). Collective Action and the Evolution of Social Norms. *Journal of Economic Perspectives* 14 (3), 137-158.
- Park, E.S. (2000). Warm-glow versus cold-prickle: a further experimental study of framing effects on free-riding. *Journal of Economic Behavior and Organization* 43, 405-421.
- Prediger, S. (2011). How does income inequality affect cooperation and punishment in public good settings? Philipps-Universität Marburg.
- Prendergast, C. (2007). The motivation and bias of bureaucrats. *American Economic Review*, 97(1), 180-196.
- Putterman L., Tyran, J.R., Kamei, K. (2011). Public Goods and Voting on Formal Sanction Schemes. *Journal of Public Economics* 95(9-10), 1213-1222.
- Raganella, A.J., White, M.D. (2004). Race, gender, and motivation for becoming a police officer Implications for building a representative police department. *Journal of Criminal Justice* 32, 501-513.
- Rand D.G., Dreber A., Ellingsen T., Fudenberg D., Nowak M.A. (2009) Positive interactions promote public cooperation. *Science* 325 (4), 1272-1275.

- Sefton, M., Shupp, R., Walker J. (2007). The Effects of Rewards and Sanctions in Provision of Public Goods. *Economic Inquiry* 45(4), 671-690.
- Skolnick, J. H., Fyfe, J. D. (1995). Community-Oriented Policing Would Prevent Police Brutality. In Winters, P. A. (Ed.) Policing the Police. San Diego: Greenhaven Press. 45–55.
- Stoop, J.T.R., van Soest, D.P., Vyrastekova, J. (2013). A tale of two carrots: the effectiveness of multiple reward stages in a common pool resource game. In List, J.A., Price, M.K. (Eds.), *Handbook of Experimental Economics and the Environment*. Cheltenham: Edward Elgar, 291-318.
- Sutter, M., Haigner, S., Kocher, M. (2010). Choosing the carrot or the stick? Endogenous institutional choice in social dilemma situations. *Review of Economic Studies* 77, 1540-1566.
- Tarng, M., Hsieh, C., Deng, T. (2001). Personal background and reasons for choosing a career in policing: An empirical study of police students in Taiwan. *Journal of Criminal Justice*, 29, 45-56.
- Tyran, J.R., Feld, L.P. (2006). Achieving Compliance when Legal Sanctions are Non-deterrent. *Scandinavian Journal of Economics* 108 (1), 135-156.
- Van Soest, D. Vyrastekova, J. (2006). Peer enforcement in CPR experiments: the relative effectiveness of sanctions and transfer rewards, and the role of behavioural types. In List, J. (Ed.) *Using Experimental Methods in Environmental and Resource Economics*. Cheltenham: Edward Elgar.
- Visser, M., Burns, J. (2006). Bridging the Great Divide in South Africa: Inequality and Punishment in the Provision of Public Goods. Göteborg University Working Paper 219.
- Vyrastekova, J. Van Soest, D. (2008). On the (in)effectiveness of rewards in sustaining cooperation. *Experimental Economics* 11, 53-65.
- Walker, J.M, Halloran, M. (2004). Rewards and Sanctions and the Provision of Public Goods in One Shot Settings. *Experimental Economics* 7, 235-247.
- Wu Y., Sun, I.Y, Cretacci, M.A. (2009). A study of Chinese cadets' motivation to become police officers. *International Journal of Police Science and Management* 11(3), 377-392.
- Yamagishi, T. (1986). The Provision of a Sanctioning System as a Public Good. *Journal of Personality and Social Psychology* 51(1), 110-116.

				Table 1.
 Session	Sequence	Game	Number of subjects	
 1	BRSV	CPR	20	- Description
2	BRSV	VCM	20	of sessions
3	BSRV	CPR	20	
4	BSRV	CPR	20	
5	BVRS	CPR	20	
6	BVSR	CPR	20	
7	BSRV	VCM	20	
8	BVRS	VCM	20	
9	BVSR	VCM	20	

Note: B: Baseline treatment; R: Reward treatment; S: Sanction treatment; V: Vote treatment. CPR: Common Pool Resources; VCM: Voluntary Contribution Mechanism.

Table 2. Determinants of contribution levels

Dependent variable:	Random-effects Tobit models					
•						
Contribution	(1)	(2)	(3)			
Sanction treatment	12.31***	12.31***	12.32***			
	(0.602)	(0.602)	(0.602)			
Reward treatment	6.101***	6.103***	6.104***			
	(0.590)	(0.590)	(0.590)			
Vote Sanction treatment	29.64***	29.63***	29.63***			
TV - D	(1.516)	(1.516)	(1.515)			
Vote Reward treatment	4.379***	4.383***	4.383***			
	(0.639)	(0.639)	(0.639)			
VCM game	5.465***	5.634***	5.207**			
	(2.114)	(2.088)	(2.136)			
Period	-1.369***	-1.368***	-1.368***			
	(0.101)	(0.101)	(0.101)			
Last period	-1.458**	-1.456**	-1.456**			
	(0.697)	(0.697)	(0.697)			
Police		4.270*	4.837**			
		(2.389)	(2.466)			
Police in activity			-3.726			
			(4.148)			
Age		-0.0815	-0.0763			
		(0.130)	(0.129)			
Male		0.689	0.703			
		(2.243)	(2.238)			
Trust		0.649	0.631			
		(0.571)	(0.570)			
Political orientation		0.285	0.251			
		(0.496)	(0.496)			
Constant	5.903***	2.435	2.725			
	(1.531)	(4.651)	(4.651)			
N	5580	5580	5580			
Left-cens. obs.	1903	1903	1903			
Right cens. obs.	1643	1643	1643			
Log-likelihood	-10538.99	-10535.99	-10535.59			

Note: Standard errors are in parentheses. *, **, *** indicate significance at the 0.10, 0.05, and 0.01 levels, respectively for the 2-tailed test. The 5580 observations correspond to the 180 subjects observed in 31 periods of game.

Table 3. Determinants of sanction or reward decisions

Dependent variable Number of	Random-Effects Tol	oit models
reward or sanction points	(1)	(2)
Sanction treatment	-0.385***	-0.610***
	(0.116)	(0.168)
Vote Sanction treatment	-0.830***	-1.384***
	(0.245)	(0.434)
Vote Reward treatment	-0.0397	-0.262
	(0.121)	(0.172)
VCM game	-0.372	-0.366
	(0.402)	(0.402)
Period	-0.310***	-0.310***
	(0.0359)	(0.0359)
Last period	-0.0653	-0.0653
-	(0.177)	(0.176)
Police	0.944**	
	(0.462)	
Police in activity	0.253	0.240
	(0.777)	(0.777)
Police*Sanction treatment		1.075**
		(0.482)
Police*Reward treatment		0.646
		(0.478)
Police*VoteSanction treatment	t	1.511**
		(0.677)
Police*VoteReward treatment		1.078**
Tonce VoteReward treatment		(0.488)
Points received in previous per	riod 0.290***	0.290***
	(0.0119)	(0.0119)
Trust	0.0949	0.0948
	(0.107)	(0.107)
Political orientation	-0.0110	-0.0117
	(0.0933)	(0.0932)
Age	0.0294	0.0293
	(0.0243)	(0.0243)
Male	-0.0168	-0.0225
	(0.421)	(0.420)
Constant	-3.996***	-3.831***
Constant	(0.893)	(0.895)
N	12960	12960

Log-likelihood -11487.28 -11484.12

Table 4. Determinants of sanction decisions

Dependent variable	Random-Effects Tobit models				
Number of	Exogenous and	d endogenous	Exo.	Endo.	
sanction points	institu	ution	institution	institution	
	(1)	(1) (2)		(4)	
Vote Sanction treatment	0.150	0.372	-	-	
	(0.331)	(0.327)			
VCM game	-0.443	-1.548***	-1.809***	1.345	
	(0.645)	(0.600)	(0.605)	(2.069)	
Received points in <i>t</i> -1	0.138***	0.094***	0.067**	0.252***	
	(0.029)	(0.025)	(0.027)	(0.096)	
Pos Dev Avg		-0.116***	-0.109***	-0.639**	
		(0.031)	(0.030)	(0.269)	
Neg Dev Avg		0.499***	0.493***	0.474***	
		(0.022)	(0.026)	(0.060)	
Avg Contr Others		-0.197***	-0.208***	-0.383	
		(0.029)	(0.031)	(0.271)	
Period	-0.357***	-0.331***	-0.298***	-0.309	
	(0.074)	(0.065)	(0.066)	(0.263)	
Last period	1.044***	0.287	0.172	1.241	
	(0.343)	(0.308)	(0.314)	(1.227)	
Police	-0.538	-0.031	-0.144	6.266**	
Tonec	(0.736)	(0.680)	(0.681)	(2.466)	
Police in activity	2.519**	1.882*	1.814*	2.219	
	(1.203)	(1.100)	(1.099)	(2.590)	
Age	0.143***	0.0911***	0.0941***	-0.0146	
	(0.038)	(0.035)	(0.035)	(0.139)	
Male	0.352	0.214	0.482	-4.419**	
	(0.665)	(0.621)	(0.623)	(2.170)	
Trust		0.099	0.049	-0.409	
		(0.155)	(0.156)	(0.421)	
Political orientation		-0.033	-0.063	0.176	
		(0.137)	(0.138)	(0.366)	
Constant	-8.245***	-4.159***	-3.630***	-3.713	
	(1.212)	(1.413)	(1.409)	(6.736)	
N	5280	5280	4320	960	
Left censored obs.	4364	4364	3506	858	
Log-likelihood	-3800.05	-3410.88	-2943.10	-426.05	

Note: Standard errors are in parentheses. *, **, *** indicate significance at the 0.10, 0.05, and 0.01 levels, respectively for the 2-tailed test. The 4320 observations correspond to the decisions of the 180 subjects observed in

6 periods of game (one variable is lagged) for each of their other 4 group members. The 960 observations correspond to 40 subjects' decisions for each of their 4 group members in 6 periods in groups who voted for sanction.						

Table 5. Determinants of reward decisions

Dependent variable:	Random-Effects Tobit models				
Number of	Exogenous and	d endogenous	Exo	Endo	
reward points	institution		institution	institution	
•	(1)	(2)	(3)	(4)	
Vote Reward treatment	0.041	0.181*	-	-	
	(0.099)	(0.093)			
VCM game	-0.224	0.232	0.114	-0.432	
_	(0.465)	(0.438)	(0.494)	(0.525)	
Received points in <i>t</i> -1	0.193***	0.150***	0.133***	0.113***	
	(0.014)	(0.013)	(0.019)	(0.019)	
Pos Dev Avg		0.183***	0.182***	0.162***	
		(0.013)	(0.019)	(0.018)	
Neg Dev Avg		-0.339***	-0.334***	-0.328***	
		(0.016)	(0.023)	(0.022)	
Avg Contr Others		0.199***	0.130***	0.182***	
		(0.015)	(0.023)	(0.024)	
Period	-0.341***	-0.244***	-0.344***	-0.281***	
	(0.037)	(0.034)	(0.048)	(0.049)	
Last period	-0.555***	-0.222	-0.443*	0.035	
	(0.185)	(0.177)	(0.238)	(0.240)	
Police	1.135**	0.657	0.436	1.337**	
	(0.532)	(0.502)	(0.564)	(0.607)	
Police in activity	-0.762	-0.400	-0.0493	0.686	
	(0.909)	(0.852)	(0.946)	(1.098)	
Age	-0.003	0.033	0.0161	0.0124	
	(0.028)	(0.026)	(0.030)	(0.032)	
Male	-0.130	-0.158	-0.011	-0.622	
	(0.480)	(0.456)	(0.512)	(0.547)	
Trust		0.234**	0.217	0.462***	
		(0.118)	(0.132)	(0.149)	
Political orientation		-0.0448	-0.078	-0.049	
		(0.101)	(0.113)	(0.128)	
Constant	-2.019**	-5.428***	-3.651***	-4.203***	
Constant	(0.859)	(1.007)	(1.159)	(1.228)	
N	7680	7680	4320	3360	
Left censored obs.	5590	5590	3170	2420	
Log-likelihood	-7087.22	-6442.95	-3508.05	-2798.25	

Note: Standard errors are in parentheses. *, **, *** indicate significance at the 0.10, 0.05, and 0.01 levels, respectively for the 2-tailed test. The 4320 observations correspond to the decisions of the 180 subjects observed in 6 periods of game (one variable is lagged) for each of their other 4 group members. The 3360 observations correspond to 140 subjects' decisions for each of their 4 group members in 6 periods in groups who voted for reward.

Table 6. Preferences for norm enforcement institution

Game	Vote for institution	All subjects (N=180)	Police subjects (N=87)	Non-police subjects (N=93)	
CPR	Sanction	28.00%	32.00 %	24.00 %	p=0.373
CFK	Reward	72.00 %	68.00 %	76.00 %	
VCM	Sanction	27.50 %	35.14 %	20.93 %	p= 0.156
V CIVI	Reward	72.50 %	64.86 %	79.07 %	p= 0.130

Note: CPR: Common Pool Resources; VCM: Voluntary Contribution Mechanism. The chi2 test whether the proportion voting for sanctions is different across subject pools is the same as the test whether the proportion voting for rewards is different since subjects had only two options.

Table 7. Determinants of the vote for the sanction institution

Dependent variable:		Probit model	
Vote for sanction	(1)	(2)	(3 <u>)</u>
VCM game	0.036	0.053	0.103
	(0.229)	(0.242)	(0.275)
Vote with experience	0.655***	0.656***	0.625***
of the game	(0.194)	(0.181)	(0.171)
Police		0.362*	0.294
		(0.191)	(0.206)
Police in activity			0.398**
			(0.193)
Age		-0.006	-0.006
		(0.012)	(0.013)
Male		-0.051	-0.055
		(0.093)	(0.084)
Trust		-0.007	-0.004
		(0.009)	(0.014)
Political orientation		0.024	0.028
		(0.026)	(0.024)
Constant	-1.002***	-1.107***	-1.122***
	(0.283)	(0.163)	(0.156)
N	180	180	180
Log-likelihood	-101.38	-99.97	-99.45

Note: Robust standard errors in parentheses. *, **, *** indicate significance at the 0.10, 0.05, and 0.01 levels, respectively for the 2-tailed test.

Treatments	First-stage payoffs	Final payoffs	First-stage payoffs		Final payoffs	
	all games	all games	CPR	VCM	CPR	VCM
Baseline	22.96	22.96	22.73	23.24	22.73	23.24
treatment	(5.96)	(5.96)	(6.18)	(5.66)	(6.18)	(5.66)
Sanction	25.94	18.84	25.45	26.55	17.33	20.72
treatment	(5.61)	(11.62)	(6.54)	(4.09)	(12.95)	(9.39)
Reward	24.74	26.88	24.16	25.47	26.23	27.70
treatment	(6.79)	(8.95)	(7.24)	(6.11)	(9.61)	(7.99)
Vote Sanction	28.91	24.10	28.53	29.54	22.18	27.31
treatment	(5.27)	(7.41)	(6.01)	(3.71)	(7.85)	(5.24)
Vote Reward	24.13	26.65	23.68	24.64	26.28	27.08
treatment	(6.38)	(9.56)	(6.79)	(5.85)	(10.79)	(7.91)

Table 8. First-stage and final payoffs per treatment

Note: Standard errors in parentheses.

Table 9. Determinants of payoffs

GLS models								
Dependent variables	First-stage payoff (1)	First-stage payoff (2)	Final payoff (3)	Final payoff (4)				
Sanction treatment	2.587***	2.587***	-4.493***	-4.493***				
	(0.195)	(0.195)	(0.287)	(0.287)				
Reward treatment	1.386***	1.386***	3.549***	3.549***				
	(0.195)	(0.195)	(0.287)	(0.287)				
Vote Sanction treatment	4.687***	4.669***	-0.986*	-1.005*				
	(0.360)	(0.360)	(0.529)	(0.529)				
Vote Reward treatment	1.022***	1.028***	3.820***	3.826***				
	(0.213)	(0.213)	(0.314)	(0.314)				
VCM game	0.907*	0.908*	1.628**	1.489**				
	(0.501)	(0.510)	(0.685)	(0.696)				
Period	-0.272***	-0.272***	-0.271***	-0.271***				
	(0.033)	(0.033)	(0.048)	(0.048)				
Last period	-0.249	-0.249	-0.726**	-0.726**				
1	(0.227)	(0.227)	(0.334)	(0.334)				
Police	0.485	-0.001	0.371	-0.018				
	(0.575)	(0.642)	(0.786)	(0.876)				
Police in activity	, ,	-0.733		-2.114				
,		(0.990)		(1.350)				
Number of police subjects		0.638**		0.758**				
in the group		(0.266)		(0.363)				
Age	-0.117***	-0.118***	-0.197***	-0.197***				
	(0.031)	(0.031)	(0.042)	(0.042)				
Male	0.016	0.223	0.056	0.307				
_	(0.538)	(0.539)	(0.735)	(0.736)				
Trust	-0.175	-0.185	-0.032	-0.050				
Political orientation	(0.136) 0.039	(0.135) 0.051	(0.187) 0.268	(0.184) 0.270				
1 Ontical offentation	(0.119)	(0.119)	(0.163)	(0.162)				
Constant	27.398***	26.018***	27.784***	27.406***				
	(1.125)	(1.270)	(1.541)	(1.473)				
N	5580	5580	5580	5580				
Wald Chi ²	496.27	501.40	1057.57	1062.47				
\mathbb{R}^2	0.10	0.10	0.15	0.15				

Note: Baseline treatment in the CPR game is the reference category. Standard errors are in parentheses. *, **, *** indicate significance at the 0.10, 0.05, and 0.01 levels, respectively for the 2-tailed test. The 5580 observations correspond to the 180 subjects observed in 31 periods of game.

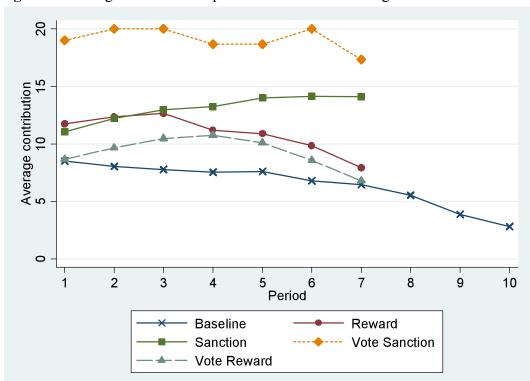


Figure 1: Average contributions per treatment in the VCM games

Figure 2: Average contributions per treatment in the CPR games

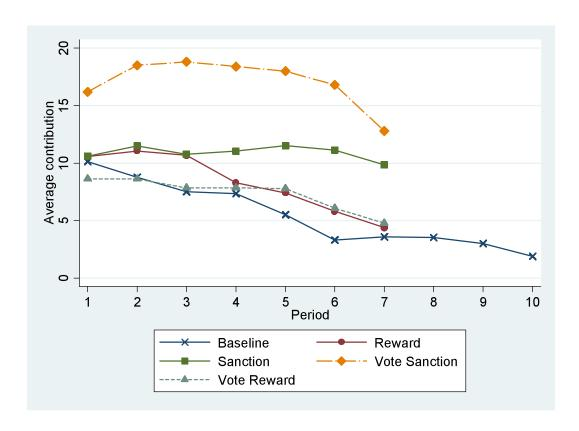


Figure 3: Average contributions (i.e., amount relative to efficient outcome), in ECU

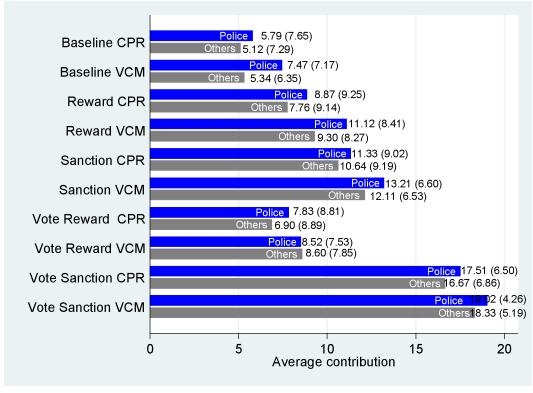


Figure 4. Average assigned enforcement points per treatment in the VCM games

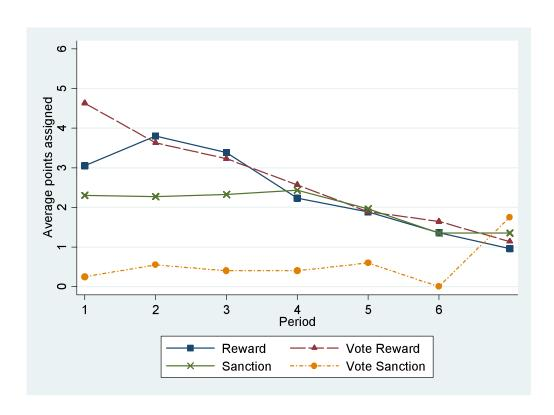


Figure 5. Average assigned enforcement points per treatment in the CPR game

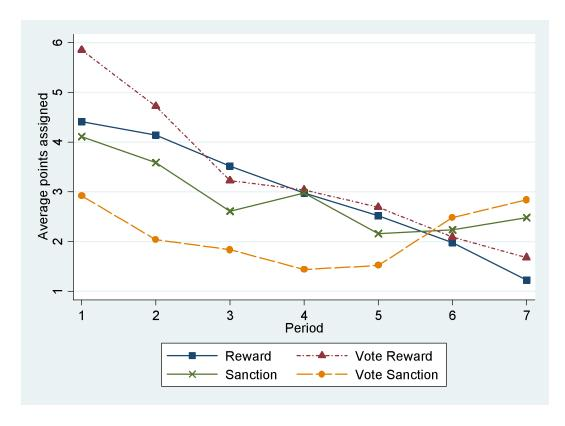


Figure 6: Average enforcement points assigned

