

7th Gesture Conference Paris, 2016

# Instructional Use of Multimodal Resources in Explanations During a Scientific Café

Claire POLO (claire.polo@ens-lyon.fr) Kristine LUND Jean-Marc COLLETTA









# **1. THEORETICAL ORIENTATIONS**



## Multimodality at the heart of cognitive processes

'strong' tradition of research (Kita & Ozyurek, 2003, McNeill, 1992, 2000, Kendon, 2004)

#### Metaphor of the multi-channel message achieving a global meaning

≻Nature of each 'mode' et affordances (Gibson, 1979, Gerwing & Allison, 2009)

Matters of interdependency and redundancy (e. g. Bavelas, Beavin, Chovil, Lawrie, Wade, 1992, Goldin-Meadow, 2003)

#### Each mode may contribute to the 3 interactional goals of

 Coordinating the communication
 Displaying social affiliation
 Building semantic structures through the building of reference

 - primary referential construction (e. g. Chui, 2005)
 - secondary (Chui, 2008, Emmorey & Casey, 2001, Gerwing & Allison, 2009, Holler & Beattie, 2003)



## Focus on students' gestures playing a referential function

#### **Representational gestures**

Provide embodied images of the referent

Depict a concrete physical referent by drawing in space / locating parts of it or tracing its trajectory / miming actions (Colletta et al., 2010, Cosnier & Vaysse, 1997, Kendon, 2004, McNeill, 1992, Streeck, 2009)

> Or visual metaphors for abstract concepts (Calbris, 2011, Cienki & Muller, 2008, McNeill, 1992)

Can be sequentially organized

#### **Pointing gestures**

"a communicative bodily movement which projects a vector whose direction is determined, in the context, by the conceived spatial location, relative to the person performing the gesture, of a place or thing relevant to the current utterance" (Enfield, Kita, de Ruiter, 2007: 1724)

#### Concrete / abstract



## Varying the modes of representation for teaching-and-learning

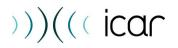
#### **Multimodality in teachers' discourse: empirical studies**

Experienced teachers make a greater use of multimodal combinations (Neill & Caswell, 1993)

Gesturing improves the efficiency of teaching discourse (Alibali et al., 2013, Cook, Duffy, Fenn, 2013, Perry, Berch & Singleton, 1995, Singer & Goldin-Meadow, 2005, Tellier, 2008, Valenzeno, Alibali, Klatzky, 2003)

#### Interpretation

> A multimodal teaching discourse **provides the students with multiple explanations** of the same concepts through the use of diverse representations (Singer & Goldin-Meadow,, 2005)

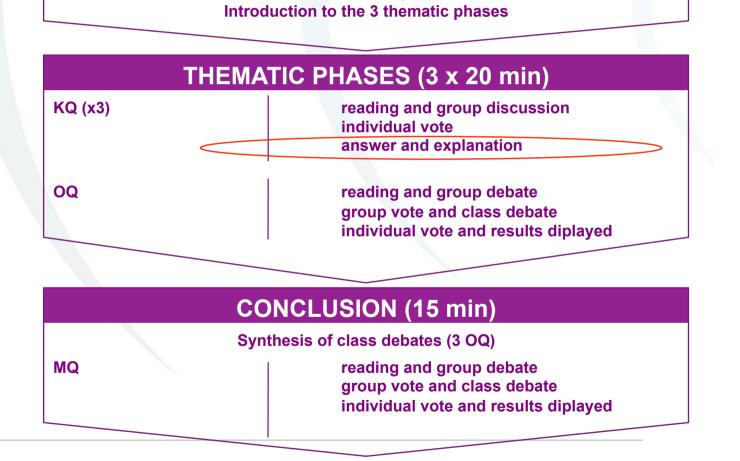


# 2. DATA & INSTRUCTIONAL CONTEXT



## The 'scientific café' extracurricular activity (90-120 min)

- Instructors: volunteer, especially trained students aged 15-17
- Audience: students aged 12-14
- At school
- International environmental education project about drinking water management (E.U., Mexico, France)



**INTRODUCTION (10 min)** 

Game rules Main Question (MQ) First Individual Anonymous Vote

# )))(((icar

9. Among the following products, which requires the most water, pound for pound, for its production?

(A) Wheat			· · ·		
B Beef					
C Rice					
D <u>Coffee</u>	Informa	Information Desk			
Microchips			tion Desk		
F Apples	Desiduati	Water footprint	Water footprint	Pound per pound,	
_YOUTALK !	Product	world average (litres/kg)	USA (litres/kg)	worldwide, coffee production uses on	
	1 kg of wheat	1334	849	average the most water.	
	1 kg of beef	15,497	13,193	The water footprint of a	
	1 kg of rice	2291	1275	product varies between	
	1 kg of coffee	17,373	4864	countries due to different production practices and	
	1 kg of microchips	16,000		local climates.	
	1 kg of apples	700			

)))(((icar

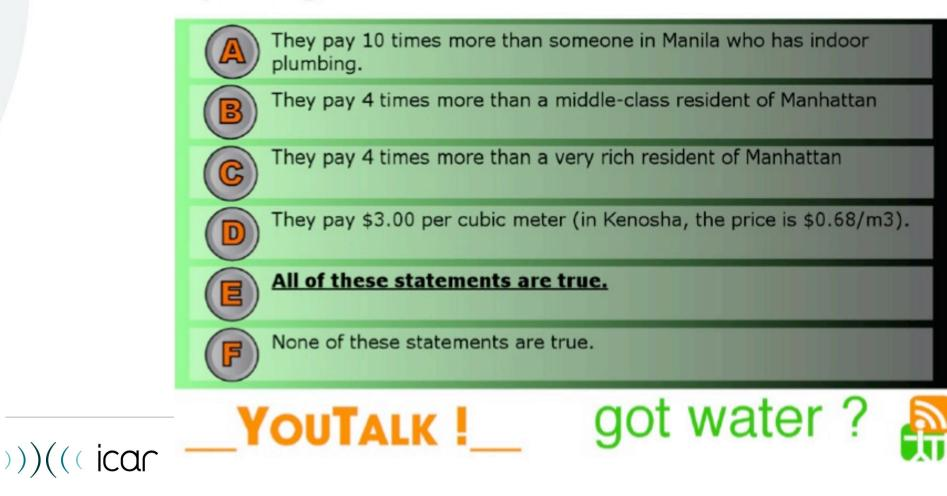
**SOURCE**: Statistics taken from the scientific journal *Water Resource Management*, "Water footprints of nations: Water use by people as a function of their consumption pattern" by A. Y. Hoekstra and A. K. Chapagain, 2006. The article is available through the waterfootprint.org website at http://www.waterfootprint.org/Reports/Hoekstra\_and\_Chapagain\_2007.pdf

Q1 (English version)

water ?

#### Q2 (English version)

12. Which of these statements is true for people living in a shantytown in Manila (Philippines) without indoor plumbing?



#### **Q2: explanatory slide**



#### All of these statements are true.

Relatively little information is available on the household budgets of the poorest people on the planet. Nevetheless, the studies that are available tend to show that :

- people living in shantytowns in the developing world buy their drinking water at the highest price in the world, from tank trucks and from street vendors
- in cities, there can be very sharp differences in prices depending on whether one is connected to local water networks or not
- drinking water in shantytowns costs even more than it does in the world's richest countries, where people have greater access to local water networks.
- In general, once one is connected to local water networks, household users all pay the same price, regardless of whether they are rich or poor.

**SOURCE**: Kevin Watkins (dir.) United Nations Development Programme, « Beyond scarcity: Power, poverty and the global water crisis », Human Development Report, 2006



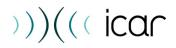
### not water ? 🔊

## Data

		Instructor	Question	Time spent on the slide	Time of explanation
	USA	Cathy	Q1 Q2	1 min 26 2 min 16	50.1 sec 1 min 25
		Marlene	Q1 Q2	1 min 46 2 min 40.4	45.6 sec 1 min 34.4
		Iris	Q1 Q2	26 sec 1 min 02	26 sec 48.7 sec
	FRANCE	Sylvie	Q1 Q2	2 min 53.4 1 min 48	44.8 sec 48.3 sec
		Océane	Q1 Q2	1 min 30 2 min 24	1 min 01.6 1 min 30.8
		Total		18 min 12 sec	9 min 55.2 sec

# )))(((icar

# 3. METHODOLOGY



#### **Research questions**

- 1. How do instructors use multimodal resources to mediate the concepts that they have to explain to the students?
- 2. What are the effects of the multimodal combinations that they use regarding the referential construction of the involved concepts and the information provided to the students?
- 3. Are there any major cross-individual differences or styles in their multimodal explanation performance that may have instructional effects across languages?



## Analyzing instructors' performance of mediation

Mediation: explanatory discourse supplementing the 'information desk' slide in order to help the students understand the concepts

#### 3 types of semiotic resources:

- 1) Data written on the slide (text & table)
- 2) Speech: addition of wordings and verbal mediation of the slide content
- 3) Gestural behavior (using ELAN):
  - attention focus (gaze & head orientation)
  - representational gestures
  - pointing gestures

Co-occurring with a mediating verbal sequence

 Characterizing instructional explanatory practice as a multimodal performance combining a diversity of semiotic resources (case studies)

# )))(((icar

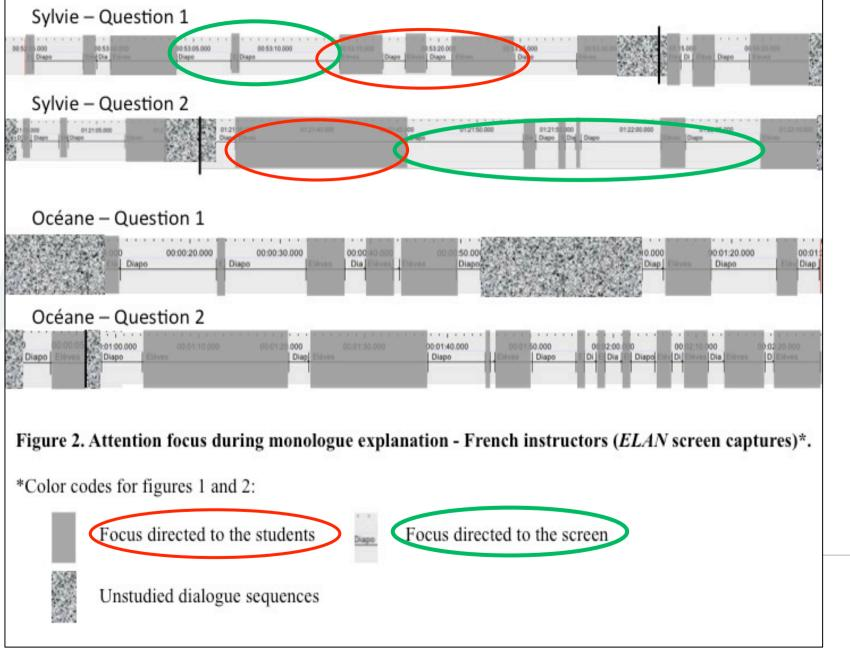
## **Classification of the 91 verbal sequences of mediation**

Type of mediating verbal element	Rewording (32)	Elucidation (23) Addition (	
Definition	No new information. Rephrasing the information presented on the slide in the instructor's own words.	Relating two pieces of information from the slide. OR (Interpretative) inferences based on the slide informational content.	Providing new pieces of information that cannot be inferred from the slide. An addition may consist of an example, justification, impliication, etc. of a fact mentioned on the slide.
Examples from explanations about Q2 (appendix 3)	so the way they get their water is they have to buy it from er: tank trucks and street vendors\	the reason that it's more expensive is because they don't have access to: like a network of: of plumbing\ and su- and supplies like that\	like in kenosha it doesn't matter if you're richer or if you don't have as much money you guys are all paying the same for your water\
Initial text provided visually (slide reproduced in appendix 4)	people living in shantytowns in the developing world buy their drinking water at the highest price in the world, from tank trucks and street vendors	in cities, there can be very sharp differences in prices depending on whether one is connected to local water networks or not	in general, once one is connected to local water networks, household users all pay the same price, regardless of whether they are rich or poor

# **4. RESULTS**



## Pattern of attention focus alternation : screen / students



# Ex from the French data

# Gesture (pointing/representation) and attention focus



# Figure 3. Correlation between the attention focus and the type of gesture – Cathy and Océane (ELAN screen captures)\*.

\*Color code for figure 3 :

Focus directed to the students

## **Case 1: Use of representational gestures facing the students**



## **Case 1: Use of representational gestures facing the students**

	Speech	Representational gesture	Picture
1	Because most of our: er: coffee beans	Two hands : - parallel in conduit metaphor > quite a big thing/quantity - palms to herself > hers	2
2	and everything	Keeping the parallel hands of the conduit metaphor > thing /quantity + abstract pointing on the right > another, different	13
3	are not grown in the us\ so then	Hands pointing down, with beats on 'not', 'grown' and 'us' > ground, land, here	
4	the production em: as far as we would see it	Polysign mainly using the right hand - claw shape: to take - moving up: to grow - cyclic trajectory: process > to cultivate, to harvest	17
5	here	Two hands pointing down > this land, the usa + on the right > getting closer to the slide	

## Case 2: Establishing bridges between a variety of semiotic modes



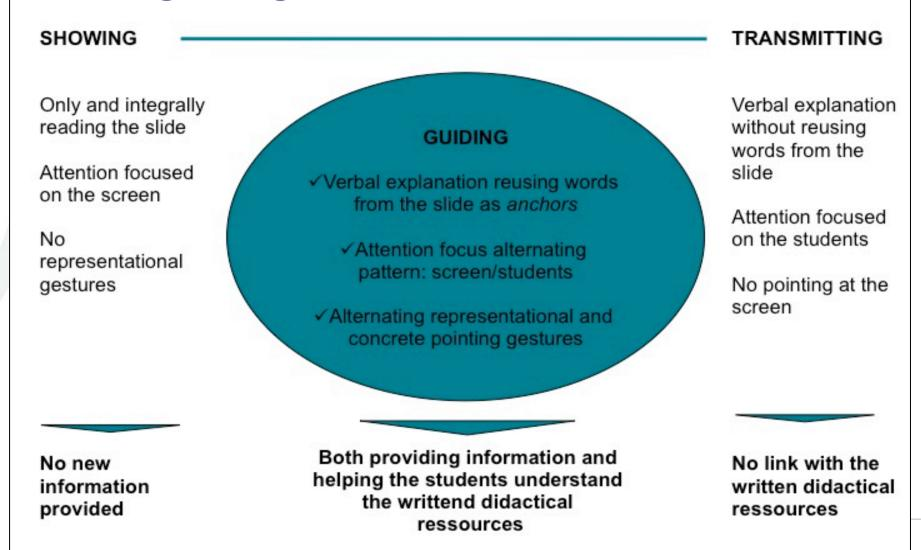
## **Case 2: Establishing bridges between a variety of semiotic modes**

	Speech	Focus	Gesture	Picture
1	so that		Representational, two-hand: abstract pointing to the right> causality	R
2	<u>might be why</u>	Students	Hands' trajectory transformed into a concrete pointing at the slide	-2-
3	<u>ours</u> is		Concrete pointing: right hand index finger pointing at the slide, as referring to a precise point on the screen	-
4	lower\	Screen	Representational, right hand: - moving down: <b>smaller</b> - flat line shape: <b>level</b> > <b>low level</b>	

# **5. DISCUSSION**

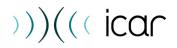


# Model for a multimodal approach to explanatory practice in teaching settings



# Thank you for your attention !

Contact author: claire.polo@ens-lyon.fr



#### **REFERENCES (1/2)**

- Alibali, Martha W., Andrew G. Young, Noelle M. Crooks, Amelia Yeo, Matthew S. Wolfgram, Iasmine M. Ledesma, Mitchell J. Nathan, Ruth Breckinridge Church, Eric J. Knuth (2013). Students learn more when their teacher has learned to gesture effectively. *Gesture* 1(2), 210–233.
- Bavelas, Janet Beavin, Nicole Chovil, Douglas A. Lawrie, Allan Wade (1992). Interactive gestures. *Discourse Processes* 15 (4), 469 489.
- Calbris, Geneviève (2011). *Elements of Meaning in Gesture*. Amsterdam/Philadelphia: John Benjamins Publishing Company.
- Caswell, Chris, & Sean Neill. (1993). Body language for competent teachers. Routledge.
- Chui, Kawai (2005). Topicality and Gesture in Chinese Conversational Discourse. *Language and Linguistics*, 6(4), 635-654.
- Chui, Kawai (2008). Complementary Gestures and Information Types. Language and Linguistics, 9(1), 1-22.
- Cienki, Alan & Cornelia Müller, eds. (2008). *Metaphor and Gesture*. John Amsterdam/Philadelphia: John Benjamins Publishing Company.
- Colletta, Jean-Marc, Olga Capirci, Carla Cristilli, Susan Goldin-Meadow, Michèle Guidetti & Susan Levine (2010). *Multimodal Data Transcription and Annotation with ELAN. Coding Manual*, ANR "Multimodality", ANR-05-BLANC-0178-01 & -02, Lidilem, University of Grenoble Alpes. <u>http://lidilem.u-grenoble3.fr/IMG/pdf/anrmultimodalityresearch-codingmanual.pdf</u>
- Cook, Susan Wagner, Ryan G.Duffy, Kimberly M. Fenn (2013). Consolidation and transfer of learning after observing hand gesture. *Child Development*, 84(6), 1863–1871.
- Cosnier, Jacques & Jocelyne Vaysse (1997). Sémiotique des gestes communicatifs. *Nouveaux Actes Sémiotiques*, 9, 52-53-54 : 7-28.
- Emmorey, Karen & Shannon Casey (2001). Gesture, thought and spatial language. *Gesture* 1(1), 35–50.
- Enfield, Nick J., Sotaro Kita, Jan P. de Ruiter (2007). Primary and secondary pragmatic functions of pointing gestures. *Journal of Pragmatics*, 39, 1722–1741.

#### **REFERENCES (2/2)**

- Gerwing Jennifer & Meredith Allison (2009). The relationship between verbal and gestural contributions in conversation: a comparison of three methods. *Gesture* 9(3), 312-336.
- Gibson, James Jerome (1979). The Ecological Approach to Visual Perception. Houghton Mifflin.
- Goldin-Meadow, Susan (2004). Gesture's role in the learning process. *Theory into practice*, 43(4), 314-321.
- Goldin-Meadow, Susan (2003). *Hearing gesture: How our hands help us think.* Cambridge, MA: Harvard University Press.
- Kendon, Adam (2004). *Gesture: Visible action as utterance.* Cambridge University Press.
- Kita, Sotaro & Asli Özyürek (2003). What Does Cross-Linguistic Variation in Semantic Coordination of Speech and Gesture Reveal? Evidence for an Interface Representation of Spatial Thinking and Speaking, *Journal of Memory and Language*, 48 (1), 16-32.
- McNeill, David (1992). *Hand and Mind: What Gestures Reveal about Thought.* University of Chicago Press.
- McNeill, David (2000). Language and Gesture. Cambridge University Press.
- Perry, Michelle, Denise B. Berch, Jenny L. Singleton (1995). Constructing shared understanding: The role of nonverbal input in learning contexts. *Journal of Contemporary Legal Issues*, 6, 213-235.
- Singer, Melissa A. & Susan Goldin-Meadow (2005). Children learn when their teacher's gestures and speech differ. *Psychological Science*, 16(2), 85-89.
- Streeck, Jurgen (2009). *Gesturecraft. The manu-facture of meaning.* Amsterdam/Philadelphia: John Benjamins Publising Company.
- Tellier, Marion (2008). The effect of gestures on second language memorisation by young children. *Gesture*, 8(2), 219-235.
- Valenzeno, Laura, Martha W. Alibali, Roberta Klatzky (2003). Teachers' gestures facilitate students' learning: A lesson in symmetry. *Contemporary Educational Psychology*, 28(2), 187-204.

## **Proportion of gesturing time in explanations**

Instructor	Question	Pointing (%)	Representational gestures (%)
Cathy	Q1	38,9	27
	Q2	29,7	30,1
Marlene	Q1	14,9	27,9
	Q2	9,8	<b>45,8</b>
Iris	Q1	<b>0</b>	28,4
	Q2	1,8	<b>12,9</b>
Sylvie	Q1	22,3	25,3
	Q2	<b>57,6</b>	19,6
Océane	Q1	42,3	22,4
	Q2	30,6	43,8

