Challenges of E-mobility and the grids

Yannick Perez

Florence School of Regulation RSCAS-EUI And

CentraleSupélec, U. Paris Saclay

Yannick.perez@centralesupelec.fr

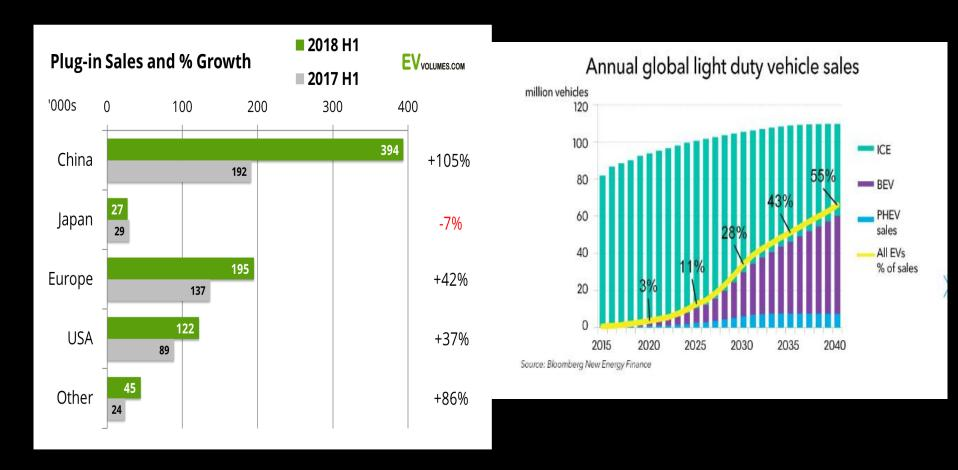
Outline of the presentation

- Why Electromobility is starting?
- Why is it promising for Grids ?
- Why is it promising for Users?

Outline of the presentation

- Why Electromobility is starting?
- Why is it promising for Grids ?
- Why is it promising for Users?

EV sales for personal cars + Electric buses



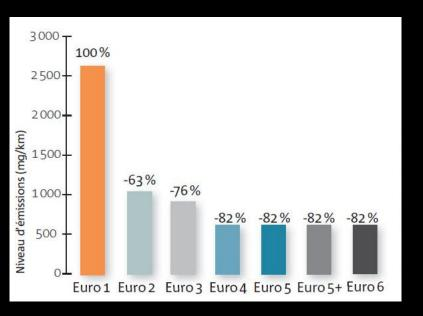
Source: http://www.ev-volumes.com/country/totalworld-plug-in-vehicle-volumes/

Why it is starting?

Public action: Sticks and Carrots Range anxiety decrease Basic infrastructures exist

Sticks and carrots

Sticks: Banning policies @ local level+ emission reductions for cars



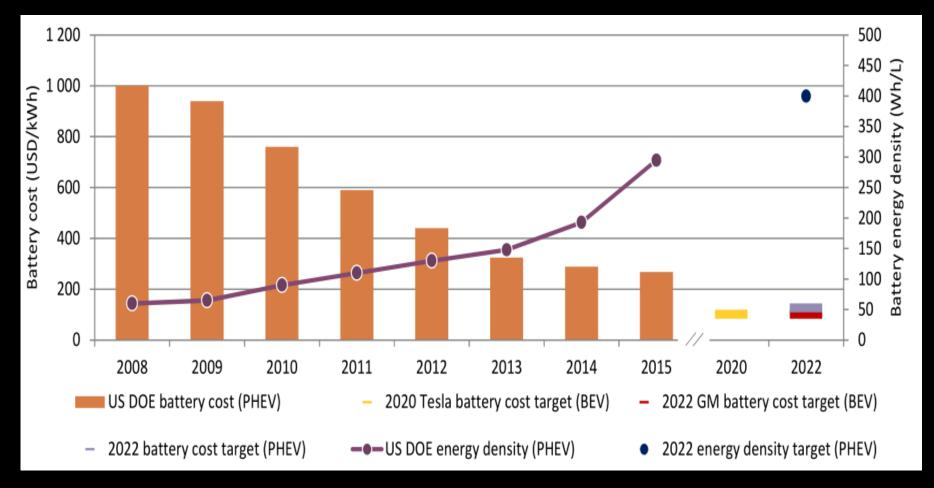
Carrorts

- Public subsidies
 - EV PHEV selling subsidies (State level + local)
 - Charging infrastructure subsidies
 - R&D subsidies

Why it is starting?

Public Subsidies Range anxiety decrease Basic charging infrastructures exist

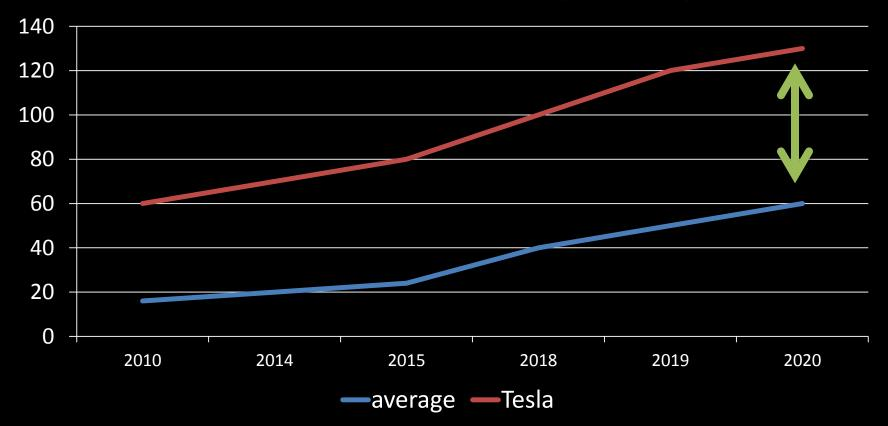
EVs enjoy a Double dynamic: Increase in ENERGY DENSITY & decrease of COST



Source: IEA Global EV Outlook 2016

Less costs => More capacity / car => less range anxiety

Evolution of the size of the battery in kWh per car

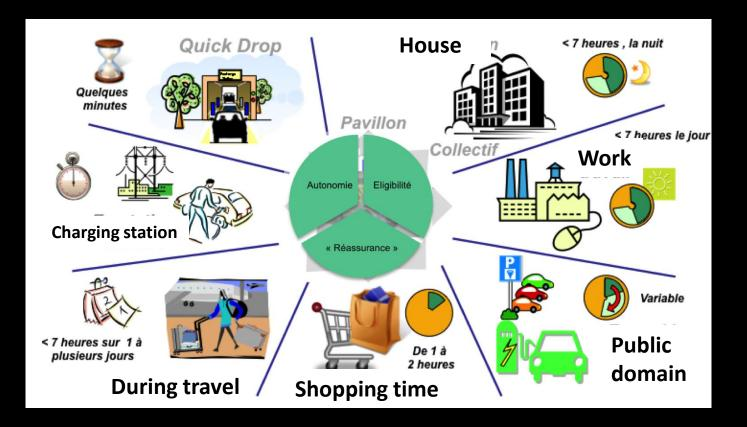


After 2020 = Cost reduction will normaly used to reduce the cost of the EVs

Switching from « range anxiety » to « charging anxiety »

Where and when I can charge?

Minimum charging infrastructures allows to start equipment



7 logical options to charge but 95% of the charging is made at home but a lot seems to be needed elsewhere to secure the EV buyer

Business models and Data to "explore" for infrastructure charging deployment

Place Characteristics	Home	Work	Fast charge	Tesla Supercharger Charging stations	Ionity Charging stations
Power	3-7 kW	3-22kW	22-50 kW	50-150 kW	350 kW
Time to charge	8-24h	1-3h	40 min 200km	30 min 400km	20 min 500 km
Usages	Commuting trips	Commuting trips	All usages	All usages	All usages
Investment cost per charger	200-500€	500-3k€	15k€-25k€	35-60k€	?
Cost of recharge	2-3€/ 100 km	4€	5 -7€	10-15€	50-80€

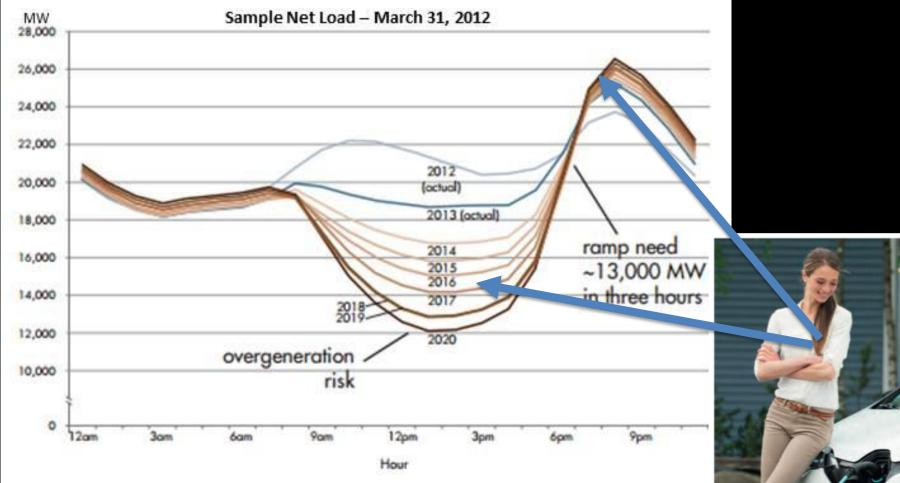
Outline of the presentation

- Why Electromobility is starting?
- Why is it promising for Grids ?
- Why is it promising for Users?

Why is it promising for TSO?

EV killing duck curve?

The duck curve shows steep ramping needs and overgeneration risk



(from the California Independent System Operator)

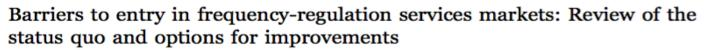
Problem... Rules are inadapted



Contents lists available at ScienceDirect

Renewable and Sustainable Energy Reviews

journal homepage: www.elsevier.com/locate/rser





Olivier Borne^{a,1}, Klaas Korte^b, Yannick Perez^{c,d,*,1}, Marc Petit^{a,1}, Alexandra Purkus^b

^a GeePs, CNRS UMR 8507 CentraleSupélec, UPSud and UPMC, 91192 Gif-sur-Yvette, France

^b Department of Economics, Helm holtz Centre for Environmental Research – UFZ, Permoserstr. 15, 04318 Leipzig, Germany

^c Réseaux Innovation Territoire et Mondialisation Université Paris-Sud, 91400 Orsay, France

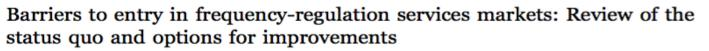
^d LGI CentraleSupélec, 3 rue Joliot Curie, 91192 Gif-sur-Yvette, France



Contents lists available at ScienceDirect

Renewable and Sustainable Energy Reviews

journal homepage: www.elsevier.com/locate/rser





Olivier Borne^{a,1}, Klaas Korte^b, Yannick Perez^{c,d,*,1}, Marc Petit^{a,1}, Alexandra Purkus^b

^a GeePs, CNRS UMR 8507 CentraleSupélec, UPSud and UPMC, 91192 Gif-sur-Yvette, France

^b Department of Economics Helm holtz Centre for Environmental Research – IJEZ. Permoserstr. 15. 04318 Leinzia. Germanu

Energy Policy 119 (2018) 140-148



Contents lists available at ScienceDirect

Energy Policy

journal homepage: www.elsevier.com/locate/enpol

Market integration or bids granularity to enhance flexibility provision by batteries of electric vehicles



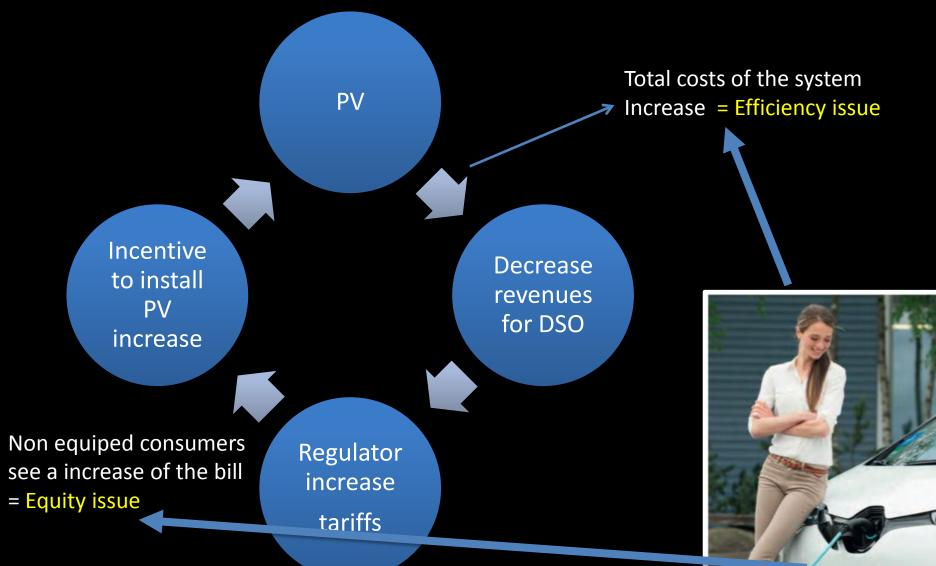
ENERG

Olivier Borne^{a,*}, Yannick Perez^b, Marc Petit^a

^a GeePs, CNRS UMR 8507 CentraleSupélec, UPSud and UPMC, 91192 Gif-sur-Yvette, France ^b RITM Université Paris-Sud, and LGI, CentraleSupélec, 91192 Gif-sur-Yvette, France

Why is it promising for DSO?

EV solving « Death Spiral » for DSO revenues?

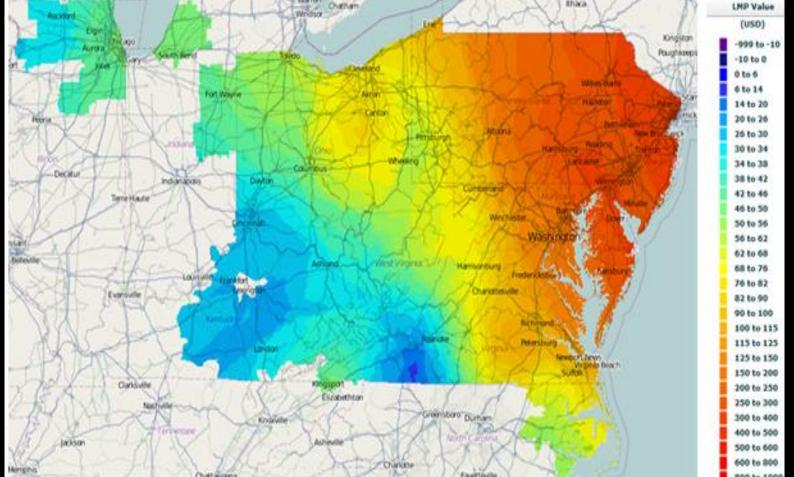


Network tariffs need to be redesigned for decentralised storage solutions

But how?

Decentralised – time consistent- market based – transparent - solution for charging-discharging

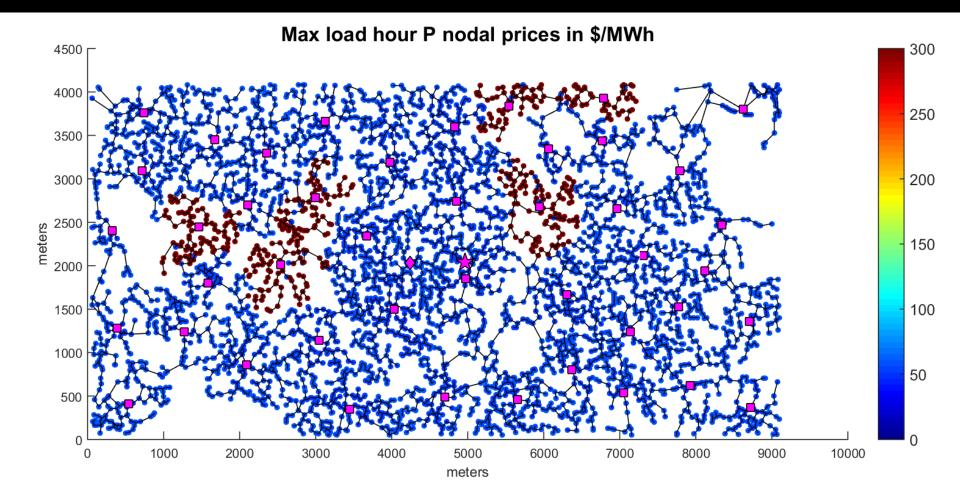
 Decentralized = price signals per node per time: 3 informations : Where / When / Prices associated



Decentralised – time consistent- market based – transparent solution for chargingdischarging

- Decentralized = price signals per node :
 - -3 informations :
 - Where
 - When
 - Prices associated for
 - Charging
 - Discharging
 - Per services offered

Simulation results for PJM



German exemple of DSO's issues



MITei MIT Energy Initiative

UTILITY OF THE FUTURE

An MIT Energy Initiative response to an industry in transition



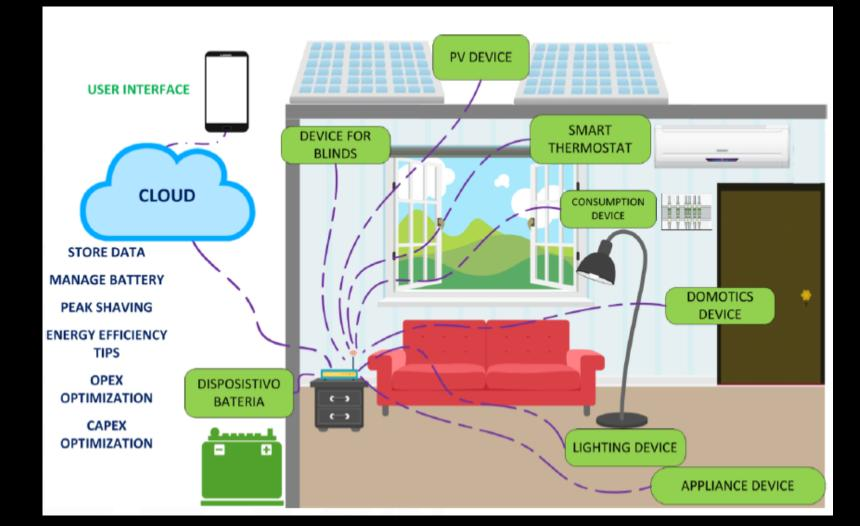


Hii

Outline of the presentation

- Why Electromobility is starting?
- Why is it promising for Grids ?
- Why is it promising for Users?

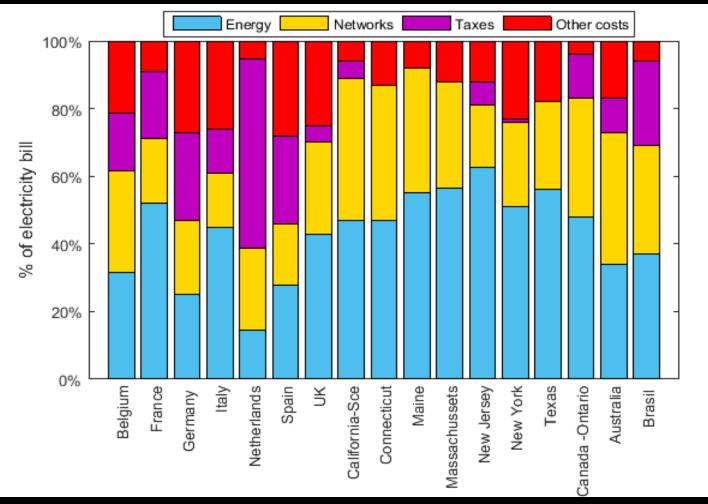
EVs reduce opex of Building / house by savings Connexion charge (W) and Consumption (Wh)



Empowering consumers Off grid, cutting taxes, networks charges...



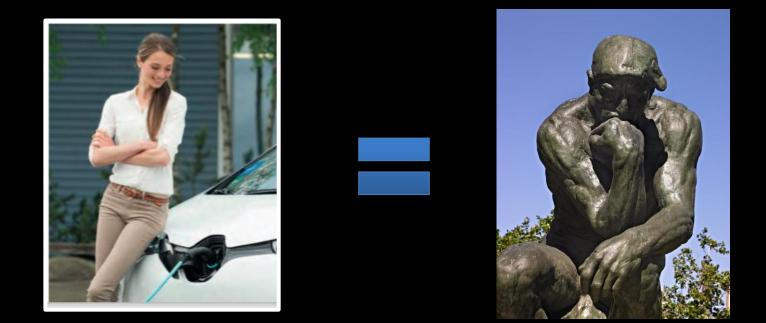
Energy-Networks-taxes-other "costs" => looking for savings with "Behind the meter solutions"



Breakdown of residential electricity bills in different jurisdictions in 2014-2015

Conclusions

Who EVs are going to help?



Energy Markets / grids / Behind the meter uses?

Depends on regulators decisions...

- 1. Energy market for EV: Need to change the rules
- 2. Vehicle to Transmission grid : Need to change the rules
- 3. Vehicle to Distribution grid : Need to change the rules
- 1. Vehicle to buildings = VtoB : Out of regulators scope
- 2. Vehicle to Home = VtoH : Out of regulators scope
- 3. Vehicle to Load = VtoL: Out of regulators scope

To help this process Florence School of Regulation will open soon an Electromobility Area



Selected Literature

- Ramírez Díaz Alfredo, Marrero Gustavo, Ramos-Real Francisco, Perez Yannick, 2018 Willingness to pay for the electric vehicle and their attributes in Canary Islands, RSER Vol 98, December 2018, Pages 140-149.
- Hoarau Quentin and Perez Yannick, **2018**, *Interactions Between Electric Mobility And Photovoltaic Generation: A Review*, **RSER** 94 (2018) 510–522.
- Rodríguez Brito Maria Gracia, Ramírez-Díaz Alfredo Jesús, Ramos-Real Francisco J., Perez Yannick, 2018, *Psychosocial traits characterizing EV adopters' profiles: The case of Tenerife* (*Canary Islands*), Sustainability 2018, 10, 2053.
- Borne Olivier, Yannick Perez and Marc Petit 2018, Market integration or bids granularity to enhance flexibility provision by batteries of Electric Vehicles, Energy Policy, Volume 119, August 2018, Pages 140–148.
- Borne Olivier, Korte Klaas, Perez Yannick, Petit Marc and Purkus Alexandra 2018, Barriers to entry in Frequency-Regulation Services Markets: Review of the status quo and options for improvements, RSER. Volume 81, Part 1, January 2018, Pages 605–614.
- Codani Paul, Perez Yannick and Petit Marc 2016, *Financial Shortfall for Electric Vehicles:* economic impacts of Transmission System Operators market designs, Energy, Volume 113, pp 422-431.
- Eid Cherrelle, Codani Paul, Perez Yannick, Reneses Javier, Hakvoort Rudi, 2016, Managing electric flexibility from Distributed Energy Resources: A review of incentives for market design, RSER, Volume 64, pp 237–247.