Workshop on Webcam Sex Platforms – University of Amsterdam June 18, 2021

Cannot see the wood for the trees

A mixed-method analysis of broadcaster typology in an online exam platform*

Jean Finez, Jingyue Xing, Pierre Brasseur, Jean-Marc Francony and Anne-Sophie Béliard





^{*} This research was developed in the framework of the Grenoble Alpes Data Institute, supported by the French National Research Agency under the 'Investissements d'avenir' program (ANR-15-IDEX-02).

Introduction

What is webcaming and what it is not?

- Heterosexual men paying women but not only
- Broadcasting sexual shows for money but not only.

Who are the broadcasters?

In terms of gender, sexual orientation or age

What are their broadcasting practices?

Length of broadcast, frequency of broadcasting, audience...

What are their motivations?

Money, pleasure, leisure...

A mixed-method analysis

Quantitative Data

Web scraping from the Live4Desire platform (Cam4.fr).

- Automated data recovery every 10 minutes for one week on all connected users
- 13,100 shows streamed by 4,274 broadcasters declared as being from France.

Three categories of data

- self-reported data: age, nationality, gender, and sexual orientation
- Platform profile data: date of registration on the site,' awards', self-presentation, presence of photos, use of social networks...
- Broadcasting activity data: duration and time of broadcast, audiences, payment...

Qualitative Data

40 semi-directive interviews with broadcasters, providing biographical data and information on broadcasting practices

The issue of our study

Analysing the variety of broadcasters' practices, success and motivations

- Beyond the sociology of female professional broadcasters
- Differences by gender
- Disparity of earnings and audience

Mapping groups of broadcasters using statistical methods

We use Multiple Correspondence Analysis (MCA)

Enhancing the quantitative results with qualitative interviews

Giving meaning to statistics in line with mixed-method approach.

Exam platforms as social fields

Platforms operate as 'social fields' [Bourdieu, 1984]

- 'Agents' (the broadcasters) struggle to attract scarce resources (the viewers)
- A competition to be visible, to attract viewers or to get tips from viewers

The notion of 'social field' rather than those of 'market'

- The issue is to stress both the economic, social, and symbolic dimensions of the supply
- A relational perspective: what gathers and what opposes the different agents?

The results

1. Socio-demographic characteristics of broadcasters

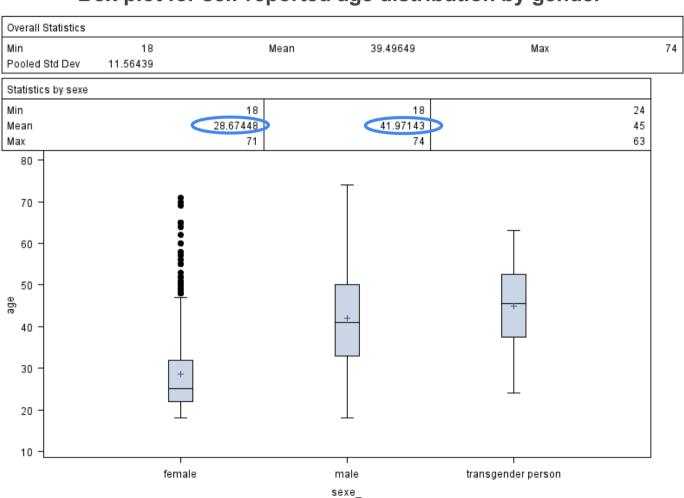
A predominant number of male broadcasters

Among the 13,100 shows observed:

- 79% were broadcast by men
- 19% by women
- 2% by trans

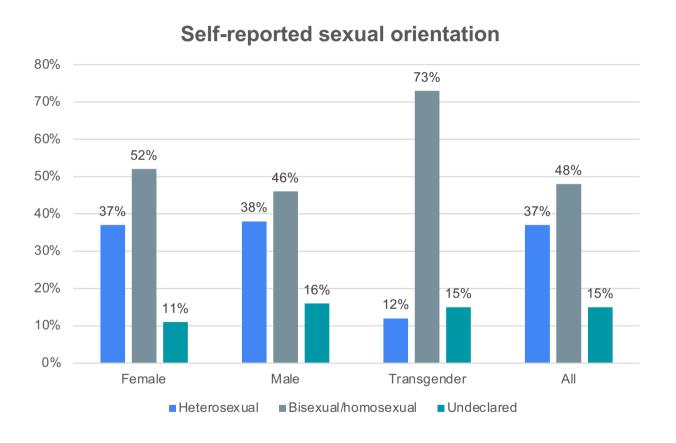
1. Socio-demographic characteristics of broadcasters

Box plot for self-reported age distribution by gender



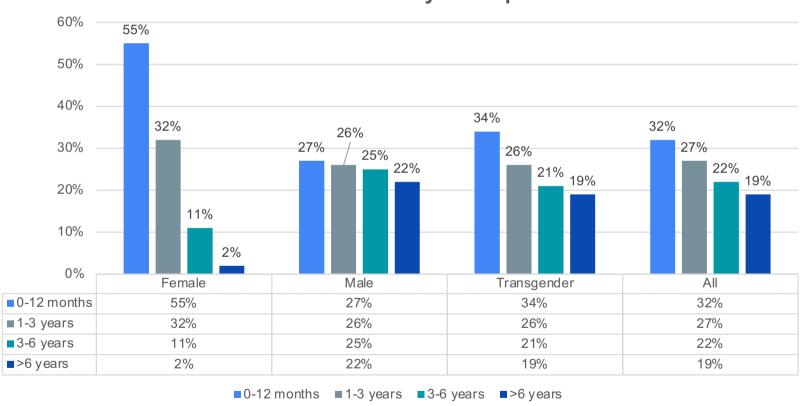
Young women vs. older men?

1. Socio-demographic characteristics of broadcasters



2. Social practices differentiated by gender



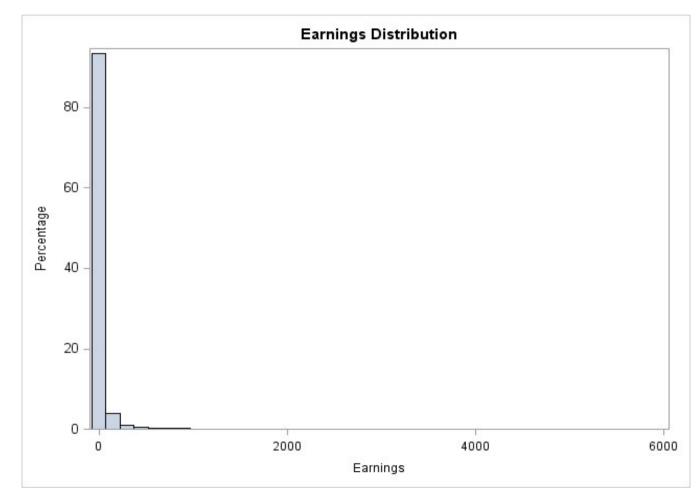


2. Social practices differentiated by gender

	Number of shows broadcast	Duration	Set a monetary
	during the study period	(minutes)	target for their
Female	8	85	S\$127W.
Male	3	54	11%
Transgender	3	71	15%

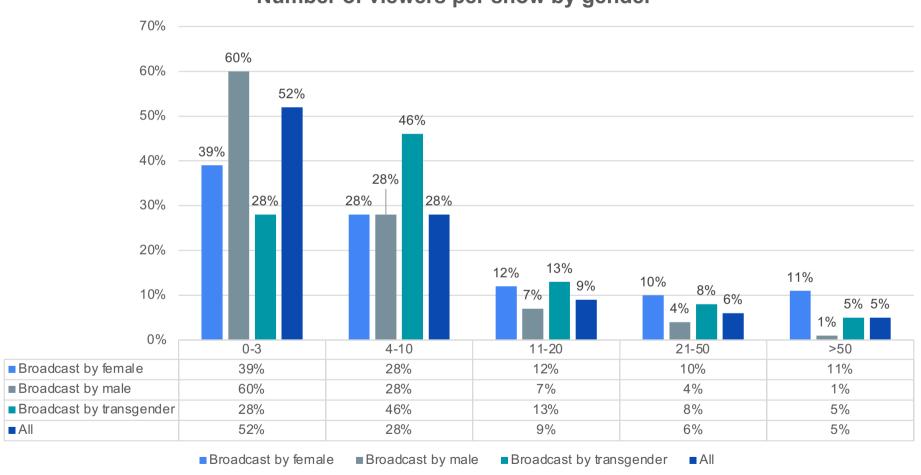
	Have a section	Have a photo on the	Have a social media link
	'about me".	profile page.	on the profile page.
Female	58%	56 %	20%
Male	27%	37%	4%
Transgender	54%	63%	10%
All	33%	40%	7%

3. The success: A significant disparity in terms of audience and earnings



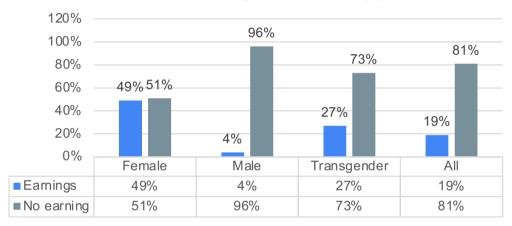
4. Gender and age effect on broadcasters' success





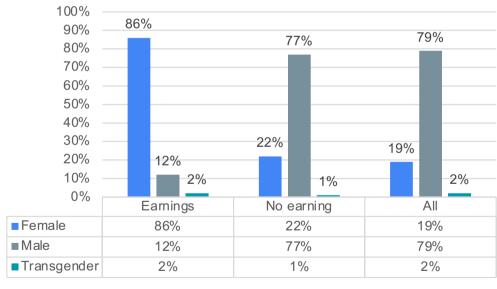
4. Gender and age effect on broadcasters' success

Sex cam earnings distribution (1)



■ Earnings ■ No earning

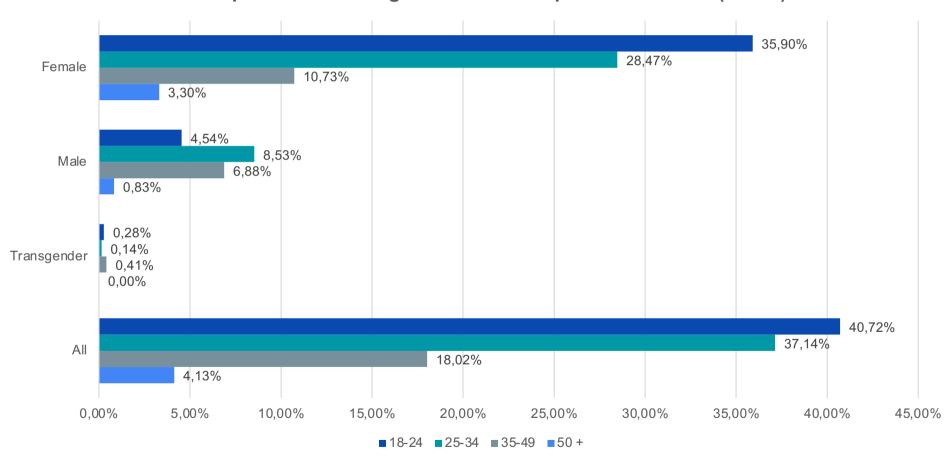
Sex cam earnings distribution (2)



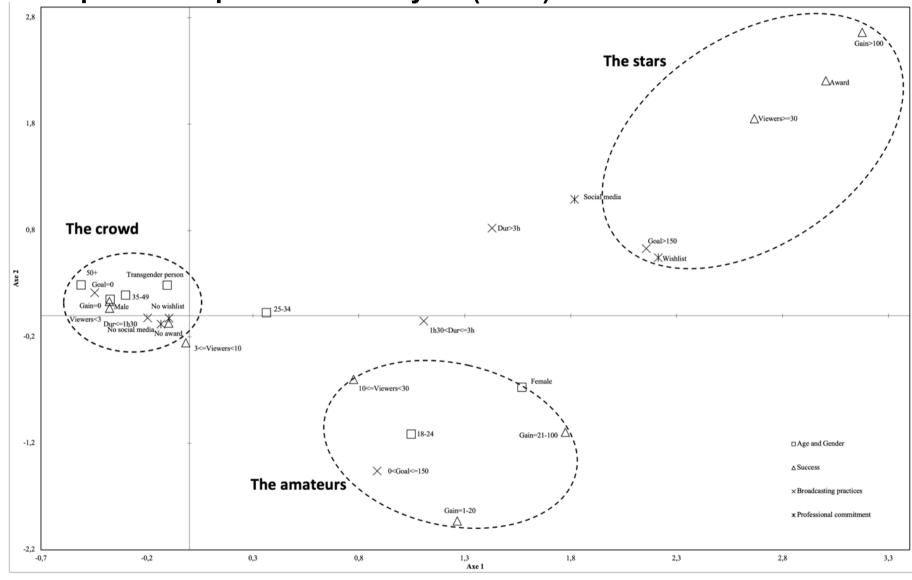
■Female ■Male ■Transgender

4. Gender and age effect on broadcasters' success

Self-reported sex and age distribution of paid broacasters (n=727)



5. Multiple Correspondence Analysis (MCA)



6. Three sex came patterns

		The stars	The amateurs	The crowd	All the broadcasters
Group size		57 (1.3%)	144 (3.4%)	2,262 (52.9%)	4,274 (100%)
Female		83%	66.7%	` 5% ´	19%
Male		14.4%	32.6%	94.3%	79.4%
Transgender		3.5%	0.7%	0.7%	1.6%
Age (years)		31.1	30.7	43.1	39.5
Orientation	Female bi	75%	58%	34%	52%
	Female hetero	21%	36%	51%	37%
	Non-declared	4%	6%	15%	11%
	Male bi+gay	75%	59%	40%	46%
	Male hetero	25%	30%	42%	38%
	Non-declared	0%	11%	18%	16%

6. Three sex came patterns

	The stars	The amateurs	The crowd	All the broadcasters
Set a monetary target (goal).	100%	100%	7.6%	24.5%
Profile Description	80.7%	66.7%	26.7%	33.5%
Social media	63.2%	18.7%	3%	6.8%
Wishlist	36.8%	15.3%	1.1%	4.1%
Number of shows during the study period	6.9	5.9	3.7	4.3
Broadcasting duration	139 min	88 min	38 min	52 min
Seniority on the platform	25 months	24 months	40 months	36 months

Discussion

First result: plurality of modes of 'presence' on platforms

- Broadcasting practices (time spent online, frequency of shows), monetary gains, and media success depend mainly on gender. The other variables seem to play a less decisive role.
- Exam is a 'traditional' market and social field:
 - For women, the functions of care (Tronto, 1998), emotional labour (Hochschild, 1979), and sex work for men who pay them for their services (Weitzer, 2009).
 - o To the male broadcasters: the privilege of taking purely sexual pleasure with other men or women.
- Hypothesis: This gendered division of labour can undoubtedly be related to the sociotechnical devices and algorithms that promote it and the gender of those who manage the platforms.
- => Part of our upcoming survey work

Discussion

Second result: an invitation to think of sexcamming as a social space

- Webcam platforms are part of a set of social spaces (a less rigid notion than that of the field):
 - The populations studied circulate (the social space of the exhibition, the social space of professional production of pornographic content, the social space of amateur content, etc.).
 - To each social space and to each group of actors that relates to it correspond to specific platforms and media devices, public (Twitter, Snapchat, Tiktok) or not (Snapchat, Skype...), putting in interactions with the actors involved (content producers, spectators, platform managers, etc.).
- It is then a question of identifying and studying them to highlight their overlap and their non-overlap.
- Difficulty = these spaces are dynamic: recompositions are permanent, as shown by the recent development of OnlyFans.

Discussion

Third result: The specificities of platforms promoting sexual content?

- Do we observe a gendered opposition of practices and motivations that is so structuring?
- Such an approach would also make it possible to question the typology of content producers developed here to see to what extent it could be operational in other platforms.
 - Are there equivalents to exhibitionists, i.e. content producers who escape the platform model?