

# Environmental conditions in the Massif Central during the Upper Palaeolithic using stable isotope tracking (<sup>13</sup>C, <sup>15</sup>N) of bone collagen from large herbivores

Dorothée G Drucker, Laure Fontana

# ► To cite this version:

Dorothée G Drucker, Laure Fontana. Environmental conditions in the Massif Central during the Upper Palaeolithic using stable isotope tracking  $(^{13}C, \, ^{15}N)$  of bone collagen from large herbivores. Journal of Quaternary Science, In press, 10.1002/jqs.3617 . halshs-04525378

# HAL Id: halshs-04525378 https://shs.hal.science/halshs-04525378

Submitted on 28 Mar 2024  $\,$ 

**HAL** is a multi-disciplinary open access archive for the deposit and dissemination of scientific research documents, whether they are published or not. The documents may come from teaching and research institutions in France or abroad, or from public or private research centers. L'archive ouverte pluridisciplinaire **HAL**, est destinée au dépôt et à la diffusion de documents scientifiques de niveau recherche, publiés ou non, émanant des établissements d'enseignement et de recherche français ou étrangers, des laboratoires publics ou privés.

# QS Journal of Quaternary Science



ISSN 0267-8179. DOI: 10.1002/jqs.3617

# Environmental conditions in the Massif Central during the Upper Palaeolithic using stable isotope tracking (<sup>13</sup>C, <sup>15</sup>N) of bone collagen from large herbivores

DOROTHÉE G. DRUCKER<sup>1</sup>\* <sup>[D]</sup> and LAURE FONTANA<sup>2</sup>

<sup>1</sup>Department of Geosciences, Senckenberg Centre for Human Evolution and Palaeoenvironment, University of Tübingen, Tübingen, Germany

<sup>2</sup>CNRS-UMR 7041, Environmental Archaeology, Nanterre, France

Received 21 July 2023; Revised 27 February 2024; Accepted 28 February 2024

ABSTRACT: The environmental conditions experienced by hunter-gatherers during the second part of the Upper Palaeolithic (ca. 28 000-15 000 cal BP) are poorly known in the mid-elevation volcanic mountains of the Massif Central in southern France. The stable isotope ratios of carbon and nitrogen  $({}^{13}C/{}^{12}C$  and  ${}^{15}N/{}^{14}N$  expressed as  $\delta^{13}C$ and  $\delta^{15}N$  values) in bone collagen of large herbivores can track their diet and habitat, reflecting local abiotic conditions (temperature, aridity, altitude). Due to poor preservation of skeletal organic matter in the region, new radiocarbon dating was conducted on a limited number of quality-controlled collagen samples, based on a minimum carbon content of 30%. They document three main phases of occupation corresponding to the Final Gravettian, the Badegoulian and the Magdalenian, each of which is represented in different regions of the Allier and Loire valleys. Over time, a decrease in horse 8<sup>15</sup>N values, the best documented species of large herbivores, is found between the Final Gravettian (ca. 26 700–25 600 cal BP), around the Last Glacial Maximum and the Badegoulian (ca. 21 900–19 200 cal BP), followed by an increase in  $\delta^{15}$ N and  $\delta^{13}$ C values during the Magdalenian (ca. 19 100–16 600 cal BP). During the Badegoulian, the  $\delta^{15}$ N values of the horses were lower than those of their counterparts in southwestern France, testifying to harsh climatic conditions favourable to a tundra-like landscape, also reflected in the higher horse and reindeer  $\delta^{13}$ C values in the Allier valley compared to those in southwestern France. The relatively high  $\delta^{13}$ C and low  $\delta^{15}N$  values of a Final Gravettian wolf from the Allier valley suggests reindeer as a preferred prey, in line with their high abundance in the archaeological sites. Game access, rather than climatic conditions or lithic resources, seems to have motivated human groups to occupy the Massif Central during the Upper Palaeolithic. © 2024 The Authors. Journal of Quaternary Science Published by John Wiley & Sons Ltd.

KEYWORDS: environment; horse; ibex; reindeer; south-central France

#### Introduction

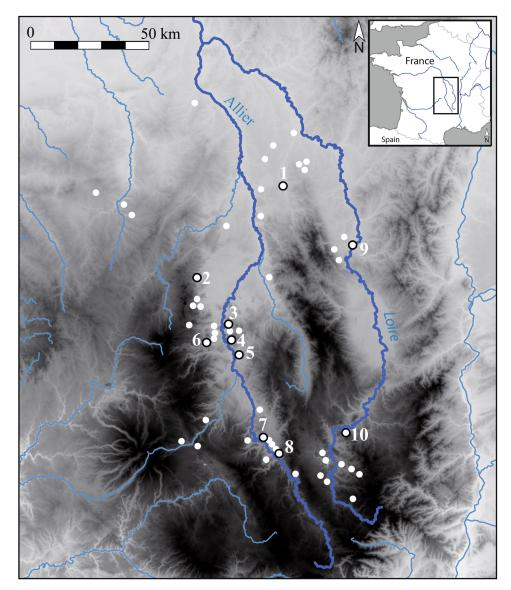
The Upper Palaeolithic societies of the Massif Central are unique in France in that they procured flint raw material from a region more than 250 km away, whereas elsewhere in France most of the lithic resources were of local origin (Masson, 1981). In addition, little is known about the settlement pattern of this large area, since sites dating before the Upper Magdalenian (16 000 cal BP) are rare despite reduced volcanic activity between ca. 29 000 and 13 500 cal BP (Raynal and Daugas, 1984; Vernet, 2013), and most of them have been identified as resulting from shortterm occupations, unlike sites in southwestern France or in the Pyrenees. Upper Palaeolithic groups occupied the middle and upper valleys of the Loire and Allier rivers (Figure 1), as indicated by the distribution of the archaeological sites (sheltered, cave and open-air), never located above 820 m elevation in a context of mid-elevation volcanic mountains (300-1800 m asl). An integrated study of the exploitation of animal resources (e.g. hunting seasons based on teeth and antler study) has demonstrated the

absence of winter occupation, linked to the absence of humans and/or reindeer during the cold season (Fontana, 2022, 2005; Fontana et al., 2009). The same research demonstrated the absence of sites where hunting weapons and tools were manufactured from large reindeer antlers from male adults, although such remains have been identified at a few sites. Procurement and exploitation of antler material would have taken place during the seasonal occupation of territories outside the Massif Central. The lithic raw material originated primarily from the south of the Paris Basin (e.g. Masson, 1981; Delvigne et al., 2018), a potential winter territory for the Gravettian and Magdalenian groups. These data have made it possible to propose a pattern of nomadic cycles and group mobility quite different from those of other regions south of the Loire (Fontana, 2017, 2022; Fontana et al., 2018). This raises several questions related to the exploited environments from the plain in the northern Allier to the southern Loire and Allier valleys. More specifically, could these contexts be inhospitable for human or even animal settlement during the last cold period of the Pleistocene, thus explaining the absence of winter occupations observed so far?

The environments of the Late Pleistocene remain poorly known in the Massif Central mountains (reaching 1885 m asl) and knowledge is based on palynological analysis of data

© 2024 The Authors. Journal of Quaternary Science Published by John Wiley & Sons Ltd.

This is an open access article under the terms of the Creative Commons Attribution-NonCommercial-NoDerivs License, which permits use and distribution in any medium, provided the original work is properly cited, the use is non-commercial and no modifications or adaptations are made.



**Figure 1.** Maps with locations of the selected sites in the Massif Central. 1 = Grotte des Fées, 2 = Blanzat, 3 = Pont de Longues, 4 = Lépétade-Chabasse, 5 = Le Bay, 6 = Thônes-Auzary, 7 = Le Blot, 8 = Abri du Rond, 9 = Vigne-Brun, 10=Cottier. [Color figure can be viewed at wileyonlinelibrary.com]

obtained in peaty, marshy and lacustrine contexts in sites located in the centre and south of the Massif. These data have documented an evolution of the vegetation cover, from 20 000 cal BP onwards, as in other French regions, with certain particularities such as the delay in development of tree cover during the Younger Dryas (Reille & de Beaulieu, 1988). However, little if anything is known regarding the difference between the environments of the northern Limagne plain and the southern high valleys, and more generally between the Massif Central and other documented regions, such as the southwestern border area, the mid-mountain region of French Jura and the northern Iberian Peninsula. Were these environments less suitable to human and animal settlement than other regions, and to what extent? To address these questions, we aimed to document the environmental conditions experienced by large animals in the middle and high valleys of the Loire and Allier rivers through their isotopic values obtained from bone collagen. Radiocarbon dating was conducted to decipher a more precise chronological framework and to establish to what extent isotopic differences or similarities could be associated with geographical (North vs South, altitude) and/ or climatic contrasts. Finally, we consider how the environmental conditions reflected by large herbivores in the Massif Central differ from those of other isotopically documented

areas, such as the near southwestern region in France, and the mid-mountain region of the French Jura and northeastern Iberian Peninsula.

## Materials and Methods

Collagen isotopic tracking of diet components and habitat conditions has been extensively applied to large herbivores and carnivores of the late Pleistocene in Europe (reviews in Bocherens, 2015; Drucker, 2022). In brief, the carbon and nitrogen stable isotope ratios (expressed as  $\delta^{13}$ C and  $\delta^{15}$ N values) in tissues of a vertebrate depend on those that are present in their diet. The source of carbon for plants is atmospheric CO<sub>2</sub>. Thus, the  $\delta^{13}$ C values of plants depend on the amounts of <sup>13</sup>C in the atmosphere as well as assimilation of atmospheric CO<sub>2</sub> through the process of photosynthesis (reviewed in Kohn, 2010; Diefendorf et al., 2010). In the open landscape and cold context of the late Pleistocene in northwestern Europe, the  $\delta^{13}$ C values of the plants are expected to be positively correlated with aridity and water use efficiency, the latter increasing with decreasing temperature and atmospheric  $pCO_2$  (e.g. Beerling et al., 1993).

Most plants obtain their nitrogen from the soil and their  $\delta^{15}N$  values depend on the nitrogen source (inorganic or organic

nitrogen), nitrogen uptake pathway (direct or mediated through mutualistic association), nitrogen availability (demand vs. supply) and pedogenic parameters (e.g. enhanced nitrogen cycling process) (reviewed in Amundson et al., 2003; Craine et al., 2009). In the context of limited nitrogen supply, plants benefiting from an association with mycorrhizae, such as shrubs and trees, have lower  $\delta^{15}$ N values than those that obtain their nitrogen without mutualistic assistance, as it is the case for graminoids (e.g. Högberg, 1997). Temperature and aridity should also influence the plants'  $\delta^{15}N$  values through their impact on soil nitrogen cycling, since microbial activity promotes nitrogen transformation that leads to <sup>15</sup>N enrichment of the residual substrates finally available to plants (e.g. Högberg 1997, Craine et al., 2009). As a result, increasing mean annual precipitation and decreasing mean annual temperature result in decreasing plant  $\delta^{15}N$  values (Amundson et al., 2003). Hence, the  $\delta^{13}$ C and  $\delta^{15}$ N values in herbivore collagen reflect their habitat and local environment. Collagen  $\delta^{13}$ C and  $\delta^{15}$ N values of predators give information on the origin of diet protein and their trophic level, when considering the trophic isotopic enrichment of ca. 1% in  $^{13}C$ and ca. 3-5‰ in <sup>15</sup>N (e.g. Minagawa and Wada, 1984; Bocherens and Drucker, 2003).

We sampled faunal remains from the occupations of 10 Upper Palaeolithic sites in the Massif Central: Vigne-Brun in the Loire Valley (Digan, 2003; Digan et al., 2008), Grotte des Fées (Delporte, 1955; Zilhão et al., 2008), Blanzat (Pomerol, 1888; Surmely et al., 2008), Le Bay (Surmely, 2000; Angevin and Surmely, 2013), Pont de Longues (Surmely, 1998; Fontana, 2000a), Lépétade-Chabasse (Angevin and Surmely, 2013) and Thônes-Auzary (Delporte, 1970; Surmely, 2000) in the Limagne plain in the Allier river valley, Abri du Rond (Boule and Vernière, 1899; Delporte and Virmont, 1983; Fontana et al., 2018; Delvigne et al., 2019) and Le Blot (Delporte, 1966; Bosselin, 1992; Chauvière and Fontana, 2005; Surmely and Hays, 2011; Delvigne et al., 2019) further south in the Allier river valley, and, at a comparable latitude, Cottier (Evin, 1976; Lafarge, 2014) in the Loire river Valley (Figure 1). We selected bone and tooth samples of reindeer (Rangifer tarandus, n = 25), horse (Equus sp., n = 49), ibex (Capra ibex, n = 6) and wolf (Canis lupus, n = 2) from the occupation levels attributed to the Châtelperronian, Early and Final Gravettian, Badegoulian and Magdalenian cultural periods (Table 1).

Preference was given to the compact part of long bones for reindeer and ibex, for two main reasons. First, in these sites, as in Palaeolithic sites in general, dental remains are far less numerous than bone remains (with a few exceptions, such as open-air sites where the organic remains are very poorly preserved). Furthermore, selecting a dental sample is problematic in that it damages the tooth, while it is a crucial element for determining the age of the specimen and even the hunting season of the game. Note that tooth roots were sampled in the case of horse due to the long-term growth of their hypsodont teeth, providing a time range record comparable to bone collagen. Moreover, for the wolf (Le Blot), two pieces of the same specimen were considered, one from the root of a canine and the other from the associated mandible.

Collagen preparation and isotopic measurements were conducted at Institut des Sciences de l'Evolution (ISEM) of Montpellier 2 University (France). Prior to extracting collagen, elemental analysis was applied to the crushed samples on a CHN-elemental analyser (Eurovector). The nitrogen content of modern and thus non-altered bones is  $4.3 \pm 0.6\%$  (Bocherens et al., 2005). As nitrogen is derived primarily from collagen in skeletal remains, we considered the threshold of 0.4% nitrogen content (ca. 1/10th of the organic matter), below which the sample was not further processed (Bocherens et al., 2005). The analytical precision of the N content measurement was  $\pm 0.1\%$ .

Collagen extraction was performed following the acidbase-acid method protocol inspired from Longin (1971) and modified by Bocherens et al. (1997). In brief, the extraction procedure includes an initial step of demineralization in 1 M HCl, a subsequent soak in 0.125 M NaOH at room temperature to remove humic contaminants (e.g. Guiry and Szpak, 2021) and solubilization in diluted HCl solution (pH 2) at 100 °C before the freeze-drying process. For the Le Blot site, some collagen samples were not obtained using the ISEM facilities but from the Radiocarbon Dating Laboratory at the University of Lyon before accelerator mass spectrometry (AMS) measurement at the Centre for Isotope Research (CIO) at the University of Groningen. These samples correspond to those dated with the double GrA (AMS) and Ly (collagen preparation) references.

Elemental analyses ( $C_{coll}$ ,  $N_{coll}$ ) and isotopic measurements ( $\delta^{13}C_{coll}$ ,  $\delta^{15}N_{coll}$ ) were performed on a CHN-elemental analyser (Eurovector) coupled to a VG-Optima continuous-flow ratio mass spectrometer. The isotopic ratios are expressed in permil (‰) using the " $\delta$ " (delta) value as follows:

$$\delta^{13}C = [({}^{13}C/{}^{12}C)_{\text{sample}}/({}^{13}C/{}^{12}C)_{\text{standard}} - 1]$$

 $\delta^{15}N = [({}^{15}N/{}^{14}N)_{sample}/({}^{15}N/{}^{14}N)_{standard} - 1]$ 

The measurements were calibrated in reference to the international standards (V-PDB for carbon and AIR for nitrogen) using cane sucrose ( $\delta^{13}C = -11.0\%$ ), urea ( $\delta^{15}N = -0.33\%$ ) and alanine ( $\delta^{13}C = -23.5\%$ ,  $\delta^{15}N = -0.44\%$ ), as well as in-house reference materials (collagen of modern camel,  $\delta^{13}C = -16.0\%$ ,  $\delta^{15}N = +7.7\%$ ). Analytical error, based on within-run replicate measurement of laboratory standards (egg albumin, keratin, alanine amino acid, modern collagen), was  $\pm 0.1\%$  for  $\delta^{13}C$  and  $\pm 0.2\%$  for  $\delta^{15}N$ . The repeatability error for the amounts of C and N in collagen was less than 2%.

Quality control of collagen was estimated by screening the collagen yield following the minimum of 1% recommended by van Klinken (1999). For all samples, the chemical composition of collagen was considered, with C/N atomic ratio (C:N<sub>coll</sub>) ranging from 2.9 to 3.6 (DeNiro, 1985) and percentages of C<sub>coll</sub> and N<sub>coll</sub> above a conservative limit of 13% and 5% respectively (Ambrose, 1990). To select collagen for new radiocarbon dating, we exclusively considered samples with a carbon content  $\geq$ 30% (van Klinken, 1999; van der Plicht and Palstra, 2016). Secured collagen samples were sent to the AMS radiocarbon facility of the Centre for Isotope Research at the University of Groningen. Results were calibrated using OxCal v.4.4 according to the IntCal20 calibration dataset (Reimer et al., 2020).

#### Results

#### Collagen preservation

The elemental analysis on bone and dentine revealed a large range of N content from 0.0 to 3.8% (Table 2). At La Vigne-Brun, none of the tested horse dentine samples revealed any N content, and one sample could not be tested since it dissolved during the cleaning treatment (VB7 in Table 2). In the sole site of Le Blot, the N content of bone or dentine (N<sub>bd</sub>) spanned between 0.0 and 2.4%, testifying to the variable quantity of organic matter, primarily collagen, left in the skeletal remains. There is no apparent clear relationship between the geological context and the quantity of collagen preserved. Interestingly, the sites of Pont de Longues, Thônes, Abri du Rond and Cottier

Lab code	Location	Type	Valley	Altitude (m)	Cultural attribution	AMS dating <sup>14</sup> C <sup>BP</sup> (source)	Reindeer	Horse	lbex
Blanzat (2) BLZ	Blanzat. Puv-de-Dôme	RC	Allier	390	Magdalenian	Horse 12 870 + 70 (3)		5 (dentine)	
Le Bay (5) LB	Les-Martres-de-Veyre, Puv-de-Dôme	ΟA	Allier	355	Magdalenian	lbex, niv.1: 13 950 ± 50 (3) Bone niv. 2: 14 250 ± 60 (6)		5 (bone)	
Pont de	Les-Martres-de-Veyre,	ΟA	Allier	340	Magdalenian	Horse, niv.6: 11 920 ± 50 Beta-110598 (2)	5 (bone)	6 (bone)	
Longues (3) PL	Puy-de-Dôme				>	Reindeer, niv.6: 12 290 ± 60 Beta-124232 (2)	2 (2)		
Lépétade-Chabasse (4) LPT	Vic-le-Comte,	ΡO	Allier	345	Magdalenian?	Bone: $14 \ 310 \pm 60 \ (6)$	2 (bone)	4 (dentine)	
	Puy-de-Dôme								
Thônes-Auzary (6) THN	Grandeyrolles, Puv-de-Dôme	RC	Allier	820	Middle Magdalenian	lbex: 13 950 $\pm$ 50; Horse: 15 100 $\pm$ 60 (3)		4 (dentine)	2 (bone)
Abri du Rond (8) AR	Saint-Arcons-d'Allier, Haute-Loire	RC	Allier	540	Final Gravettian?		4 (bone)	1 (bone) 4 (dentine)	
Cottier (10) COT	Retournac, Haute-Loire	CA	Loire	550	Badegoulian	Reindeer, niv II: 17 910 $\pm$ 70 Beta-377946 (7)	1 (bone)		4 (bone)
Le Blot (7) BLO	Cerzat,	RC	Allier	490	Badegoulian	Horse, niv.9: $17850 \pm 80$ GrA-17339 (1)		4 (dentine)	
	Haute-Loire				Badegoullan	Horse, niv.15: 18 000 ± 80 GrA-1/33/ (1)	4 (bone)	Z (dentine)	
					Final Gravettian	Reindeer, niv.22: 21 330 ± 210 GrA-19741 (5)	1 (bone)	1 (bone)	
					Final Gravettian	Reindeer, niv.23: 21 510 ± 220 GrA-19742 (5)	2 (bone)	1 (bone)	
					Final Gravettian	Reindeer, niv.24: 22 030 ± 230 GrA-19744 (5)	1 (bone)	1 (bone)	
					Final Gravettian	Reindeer, niv.27: 22 190 ± 220 GrA-19905 (5)	3 (bone)	2 (bone)	
					Final Gravettian	niv.30 (no data)	1 (bone)	1 (bone)	
					Final Gravettian	Reindeer, niv. 32: 21 870 ± 200 GrA-19745 (5)	1 (bone)		
La Vigne-Brun (9) VB	Villerest, Loire	OA	Loire		Early Gravettian			7 (dentine)	
Grotte des	Châtelperron,	CA	Allier	250	Castelperronian?	Bone, level B5: 39 150 $\pm$ 600 OxA-13622 (4)		1 (bone)	
Fées (1) CHP	Allier				Castelperronian?	Bone, level B5: 39 240±380 OxA-14320 (4)			
					Castelperronian?	Bone, level B5: 40 650±600 OxA-13621 (4)			

Table 1. List of the selected sites with their geographical, archaeological and chronological contexts and samples selected for isotopic study. Calibration (cal BP, 2-sigma) were done using OxCal v.4.4 according to

© 2024 The Authors. Journal of Quaternary Science Published by John Wiley & Sons Ltd.

Calibrated age, cal $_{BP}$ (2 $\sigma$ )				16 290-15 820						17 380-16 970																18 210-17 610	18 750-18 380	18 800-18 290				16 040-15 650				25 990-25 670				26 000-25 680	
Age <sup>14</sup> C <sup>BP</sup> Cali				13 350±70 GrA-27337*						14 090 ± 80 GrA-26870*																14 650 ± 70 GrA-27251*	15 260 ± 70 CrA-27246*	15 310 ± 70 CrA-27245*				13 200 ± 60 GrA-27243*				21 510 ± 110 GrA-27242*				21 530 ± 110 GrA-27237*	
δ <sup>15</sup> Ν <sub>coll</sub> (‰)	na	4.0	3.1	3.0	3.1	na	4.0	4.3	4.7	3.8	(0.2)	na	na	(6.0)	pu	na	(-0.6)	na	na	na	(-1.6)	3.4	4.1	(3.2)	4.0	с. С	3 O	0.0 C K	4.9 6.4	2.9	4.1	3.3	na	4.0	3.5	4.9	na	5.3	(1.2)	9.1 c r	7.4
δ <sup>13</sup> C <sub>col1</sub> (‰)	na	-20.6	-21.0	-21.0	-21.1	na	-20.9	-20.8	-20.7	-21.3	(-22.9)	na	na	(-19.7)	pu	na	(-23.1)	na	na	na	(-17.6)	-21.2	-21.2	(-20.7)	-20.1	-19.5	-201	-20.1	-20.2	-20.4	-19.8	-19.6	na	-18.3	-18.5	-19.3	na	-19.9	(-23.8)	-20.4	-20.2
C:N <sub>coll</sub>	na	3.2	3.1	3.2	3.0	na	3.0	3.0	3.1	3.1	3.2	na	na	3.3	pu	na	pu	na	na	na	3.2	2.9	3.2	3.3	2.9	3.0	3 O	0.0	3.1 3.1	3.3	3.3	3.2	na	3.2	3.1	2.9	na	2.9	<b>5.0</b>	3.2	~
N <sub>yield</sub> (%)	na	28.7	26.9	76.8	56.0	na	29.7	20.0	15.3	21.4	0.4	na	na	1.3	pu	na	pu	na	na	na	1.2	20.5	12.1	7.7	16.4	25.1	ла 30 5	34 B	26.4	24.2	22.5	21.7	na	50.2	52.6	64.1	na	30.8 21.8	25.8	44.0 71 7	
N <sub>coll</sub> (%) N	na	14.7	15.4	16.2	14.8	na	13.6	14.1	14.0	13.4	1.0	na	na	9.1	pu	na	pu	na	na	na	4.3	13.4	13.1	13.0	13.1	14.3	na 157	0.01	15.2	15.1	13.0	15.1	na	15.4	16.2	16.1	na	15.0	17.4	15.4	
C <sub>coll</sub> (%) N <sub>c</sub>	na	40.1	41.1	4.1	38.6	na	34.6	. 0.9	7.4	35.4	2.8	na	na	26.0	pu	na	1.6	na	na	na		33.8					an a			42.9		1.6				40.0	na	37.8		42.7	
Coll yield (%) $C_{co}$	na	2.9 4		8.1 4	3.8 3	na	1.5 3																				2 8 2 8				2.1 3	3.0 4				9.6 4				2.3	
N <sub>bd</sub> (%)	0.3	1.5	1.5	1.7	1.0	0.2	0.7	1.0	1.6	1.5	1.2	0.8	2.0	1.3	1.2	0.7	0.7	0.8	1.0	2.1	1.4	1.2	1.2	0.7		1.3	7.0 1	<u>-</u> - j ~	1.6	0.9	1.2	2.1	0.1	1.1	1.8	2.4	0.3	1.0	0.4	0.0 1.0	^
Excavation reference	63.042-43	63.042-7	63.042-65	63.042-6	63.042-59	No reference	No reference	No reference	No reference	no reference	PDL98H7SERB	PDL98G8C6H5	PDL98H81/4SEC.6	PDL98G8C6H5	PDL98G81/4SOSA	PDL98G8C6H5	PDL98H9INESR4	PDL98H91/4NESR	PDL98H9C6H	PDL98H91/4NESR	PDL98H81/4SE	N.3, niv I-Nord	N.2, niv III	N.5, niv II	N.7, niv II	N.2, niv IV	N.3, NIV II-1 69-15-A	No reference	No reference	No reference	cll I 6	No reference	899.2	899.7	899.8	899.315	899.306	899.307	899.304	899.309	
Piece	Lower tooth	Incisor	Lower tooth	Incisor	Lower tooth	Metatarsal III	Humerus	Long bone	Long bone	Long bone	Phalanx III	Phalanx I	Metatarsa	Phalanx II	Phalanx I	Radius	Metacarpal	Talus	Talus	Scapula	Phalanx II	Lower tooth	Lower tooth	Lower tooth	Lower tooth	Metacarpal	Metatarsal Linner tooth	Upper tooth	Incisor	Lower tooth	Phalanx II	Phalanx II	Jawbone	Tibia	Metatarsal	Metatarsal	Metatarsal	Tooth	Tooth	T ooth	
Species	Horse	Horse	Horse	Horse	Horse	Horse	Horse	Horse	Horse	Horse	Horse	Horse	Horse	Horse	Horse	Horse	Reindeer	Reindeer	Reindeer	Reindeer	Reindeer	Horse	Horse	Horse	Horse	Reindeer	Horse	Horse	Horse	Horse	lbex	lbex	Reindeer	Reindeer	Reindeer	Reindeer	Horse	Horse	Horse	Horse	
Lab code	BLZ-1	BLZ-2	BLZ-3	BLZ-4	BLZ-5	LB1	LB2	LB3	LB4	LB5	PL1	PL2	PL3	PL4	PL5	PL6						LPT1	LPT2	LPT3		LPT5 R		CNHT	THN3	THN4	THN5	THN6					AR5	AR6	AR7	AK8	2×2

1099147, 0, Downloaded from https://onlinelibrary.wiley.com/doi/10.1002/gg.3617 by Cochrane France, Wiley Online Library on [28/03/2024]. See the Terms and Conditions (https://onlinelibrary.wiley.com/terms-and-conditions) on Wiley Online Library for rules of use; OA articles are governed by the applicable Creative Commons License

COT3	lbex	Phalanx II	64.45.47	3.8	10.6	38.8	14.5	40.6	3.1	-19.6	2.6	15 910 ± 80 GrA-27250*	19 450-18 980
COT4	lbex	Phalanx I	64.45.22	1.3	pu	35.6	13.7	pu	3.0	-19.2	5.2		
COT5	lbex	Metatarsal	64.45.43	3.1	9.3	39.7	15.1	45.3	3.1	-19.5	4.8		
	Horse	Upper tooth	B67 J4 100, niv.9	1.0	1.7	34.8	13.4	23.4	3.0	-20.3	2.3		
BLO2	Horse	Upper tooth	B68 J4 168, niv.9	1.1	0.2	na	na	na	na	na	na		
BLO3	Horse	Upper tooth	B67 14 64, niv.9	0.6	1.3	35.8	13.4	29.3	3.1	-20.4	2.1		
BLO9	Horse	Tooth	B67 K4 11, niv.9	pu	pu	29.9	10.9	pu	3.2	-20.9	1.5	17 850 ± 80 GrA-17339	21 970-21 400
BLO4	Horse	Upper tooth	B70 K6 116, niv.15	0.9	0.8	32.4	12.7	11.3	3.0	(-21.2)	(1.3)		
BLO10	Horse	Tooth	B70 J8 15 41, niv.15	pu	pu	29.5	11.0	pu	3.1	-20.9	1.4	18 000 ± 80 GrA-17337	22 160-21 460
BLO5	Reindeer	Metacarpal	B81 l4 802, niv.15	2.3	0.3	25.9	9.2	1.2	3.3	(-19.5)	(3.0)		
BLO6	Reindeer	Talus	B82 J4 1994-48, niv.15	2.4	0.8	35.0	12.1	3.8	3.4	(-19.6)	(5.1)		
BLO7	Reindeer	Metatarsal	B81 L3 1561, niv.15	0.1	pu	na	na	na	na	na	na		
BLO8	Reindeer	Metatarsal	B80 H2 823, niv15	1.6	0.0	na	na	na	na	na	na		
BLO25	Horse	Ulna	B68 H2 81, niv.22	1.1	1.5	38.2	14.1	19.0	3.2	-20.6	2.2		
BLO27	Reindeer	Long bone	B68 I2, niv.22	pu	pu	40.4	16.0	pu	2.9	-18.5	2.9	21 330 ± 210 GrA-19741	25 980-25 200
BLO20	Horse	Calcaneus	B69? 74, niv.23	0.5	1.1	37.3	14.2	29.4	3.1	-20.2	3.1		
BLO28	Reindeer	Long bone	B69 I1 69, niv.23	pu	pu	34.2	15.9	pu	2.5	(-18.7)	(-0.2)	21 510 ± 220 GrA-19742	26 290-25 300
BLO21	Reindeer	Metacarpal	B69 F3 2, niv.23	2.0	4.3	42.4	15.6	33.5	3.2	-19.7	4.4		
BLO26	Horse	Long bone	B70 l4 209, niv.24	1.4	1.4	39.7	14.9	14.8	3.1	-20.0	3.7		
BLO29	Reindeer	Long bone	B70 l1 196, niv.24	pu	pu	33.1	12.2	pu	3.2	-18.9	3.9	22 030 ± 230 GrA-19744	26 930-25 890
BLO22	Horse	Long bone	B96 H0 115, niv.26sol27	0.2	na	na	na	na	na	na	na		
BLO24	Reindeer	Metatarsal	niv.26sol27	2.2	3.8	43.1	15.8	27.8	3.2	-19.2	4.1		
BLO19	Horse	Radius	B70 K3 27 344, niv.27	0.0	na	na	na	na	na	na	na		
BLO30	Reindeer	Long bone	B70 J3 490, niv.27	pu	nd	30.7	11.1	pu	3.2	-18.9	3.7	22 190 ± 220 GrA-19905	27 030-25 960
BLO23	Reindeer	Metatarsal	B75 13 27 1150, niv.27	1.5	1.4	40.3	15.0	14.2	3.1	-18.8	3.5		
BLO14	Reindeer	Radius/ulna	B77 K4 30 732, niv.30	1.1	1.6	35.4	12.8	18.2	3.2	-19.3	4.3		
BLO15	Horse	Femur	B76? 831, niv.30	0.4	0.4	31.8	12.3	11.4	3.0	(-21.3)	(1.8)		
BLO31	Reindeer	Long bone	B77 J13 1718, niv.32	pu	pu	27.4	10.1	pu	3.2	-18.8	3.6	21 870 ± 200 GrA-19745	26 780-25 780
BLO16	Wolf	Jawbone	B76 K3 804, niv.30	1.0	1.6	41.9	15.2	24.0	3.2	-18.7	7.6		
BLO17	Wolf	Canine root	B76 K3 804, niv.30	1.4	4.5	39.8	14.6	46.6	3.2	-18.7	9.5		
	Horse	Upper tooth	VB78 P16 220	0.0	na	na	na	na	na	na	na		
	Horse	Lower tooth	VB O16 290	0.0	na	na	na	na	na	na	na		
	Horse	Lower tooth	VB J18 95, str.KL19	0.0	na	na	na	na	na	na	na		
	Horse	Lower tooth	VB78 L18 258, str.KL19	0.0	na	na	na	na	na	na	na		
	Horse	Lower tooth	VB80 J20 103, str.KL19	0.0	na	na	na	na	na	na	na		
	Horse	Lower tooth	mand Q9, str.OP10	0.0	na	na	na	na	na	na	na		
	Horse	Upper tooth	P10 312, str.OP10	pu	na	na	na	na	na	na	na		
	Horse	Tibia	B5	2.1	2.6	37.6	13.7	16.8	3.2	-20.2	6.3	40 030 ± 500 GrA-27247*	44 230-42 670
CHP1	Horse	Tibia	B5	2.1	2.6	37.6	13.7	16.8	3.2	-20.2	6.3	40 030 ± 500 GrA-27247*	44 23(

6

© 2024 The Authors. Journal of Quaternary Science Published by John Wiley & Sons Ltd.

7

are those with a minimum N content of 2% in bone or dentine, while differing in altitude, geological context, and being either open air, rockshelter or cave. Cottier is the only site where N<sub>bd</sub> content above 2.5% was measured, while its altitude (550 m asl) is not that different from most of the others (250–540 m asl), except for Thônes (820 m asl), and therefore does not point toward a positive effect of higher elevation on organic matter preservation in animal remains. Altogether, 15 bone or dentine samples did not contain the minimum of 0.4% N considered necessary for collagen extraction. Moreover, three bone samples from Pont de Longues did not yield collagen despite a N content above 0.4%.

The collagen carbon and nitrogen content ranged from 1.6 to 44.1% and 1.0 to 17.4% respectively (Table 2). It is noteworthy that one reindeer from Pont de Longues with a  $C_{coll}$  content below 2% could not be analysed for  $N_{coll}$ . One horse bone from Pont de Longues delivered the extract with the lowest  $C_{coll}$  and  $N_{coll}$  of 2.8 and 1.0% respectively. For all the samples from this site (n = 11), despite an  $N_{bd}$  content above 0.4%, the extraction yield (Coll <u>yield</u>) was not greater than 0.5%, leading to collagen in too low quantity to be further analysed (n = 4).

Regarding the C:N<sub>coll</sub> ratio, all extracts gave results between 2.9 and 3.4 except for one sample from Le Blot (2.5) and one sample from Abri du Rond (2.0) (Table 2). Interestingly, the sample from Le Blot corresponds to one of the previously dated samples (GrA-19742). If no clear pattern appeared when plotting the C<sub>coll</sub> and N<sub>coll</sub> content against the bone or dentine N content, a decreasing exponential trend appeared below 1% of extracted collagen when they were plotted against the extraction yield (Supporting Information Fig. S1A). We thus considered the extraction yield as a valuable quality control in our case study, in addition to the C<sub>coll</sub> and N<sub>coll</sub> content and atomic ratio.

We also explored the possibility of expressing the quantity of nitrogen in the extracted collagen in comparison to the expected quantity that should be retrieved based on the elemental measurement in bone and dentine. For this, we applied the following equation:

#### $N_{yield} = (N_{coll} \times Coll_{yield})/N_{bd}$

A distinction was revealed for  $N_{yield}$  between sites, with open area sites delivering lower  $N_{yield}$  (0.4–29.7%, 14.3 ± 9.8% on average) compared to rockshelter and cave sites (1.2–76.8%, 31.0 ± 17.9% on average; Table 2, Supporting Information Fig. S2C). No such differences were found when considering the bone or dentine N content or collagen C content (Supporting Information Fig. S2A and S2B). Indeed, a poorer state of preservation that may be expected in a context of less protection from environmental conditions seems to be best reflected in N<sub>vield</sub>.

When  $C_{coll}$  and  $N_{coll}$  were plotted against  $N_{yield}$ , the logarithmic correlation was even more robust than when plotted against  $Coll_{yield}$ . Below a threshold of  $N_{yield}$  of 10%, the chemical composition of collagen showed some alteration (Supporting Information Fig. S2C). On the other hand, if the sample with an out-of-range C:N ratio (2.0) was plotted among the samples delivering less than 1%  $Coll_{yield}$  (Fig. S1B), it clustered with samples with an  $N_{yield}$  above 10% (Fig. S1D). Hence,  $N_{yield}$ , which may have captured the process of collagen diagenesis, was a less good predictor of contamination than the extraction yield.

Based on the extraction yield (minimum of 1%), we ruled out one further sample from Pont de Longues, a site for which we finally had no reliable isotopic results, one horse from Lépétade-Chabasse, one horse from Abri du Rond, one ibex from Cottier, and three horses and two reindeer from Le Blot. In the case of Abri du Rond, the excluded horse had a collagen containing 30.2% C but provided isotopic results obviously out of the range of other values found in the Massif Central for this species. For other specimens that we ruled out based on very low extraction yield, the isotopic data may have appeared consistent with those found for the same species in the same region, but they were nevertheless discarded from the interpretation for the sake of consistency. Altogether, we had a total of 46 collagen samples that met our quality control criteria.

## Radiocarbon dating

Altogether, eight new radiocarbon dates were obtained after a careful check of the collagen quality. For the sites where radiocarbon measurement had already been performed on bone collagen, the new results were consistent with the previous AMS data, as illustrated at Blanzat, Le Bay, Lépétade-Chabasse and Grotte des Fées (Tables 2 and 3; Figure 2; Supporting Information Fig. S3). At Thônes, the two additional dates on horse gave identical results to those obtained on the same species (late Greenland Stadial 2.1b; ca. 18 000-17 500 cal BP), while the new radiocarbon date on ibex extends the chronology of the site further in GS-2.1a (ca. 17 500-14 800 cal BP). At Cottier, the newly dated reindeer and ibex indicated occupation as late as the GS-2.1b (ca. 20 000-17 500 cal BP), while a previous dating on reindeer fitted the previous GS-2.1c (ca. 22 800-20 000 cal BP), still preceding the Magdalenian occupation of Thônes and Le Bay as expected from the cultural diagnosis. Finally, we obtained the first radiocarbon dates on animal remains at Abri du Rond, which confirmed an age contemporaneous to levels 22 and 23 of Le Blot, and consistent with attribution to the Final Gravettian (previously called Protomagdalenian). The exceptional stratigraphy of Le Blot allowed us to illustrate the GS-3 period (ca. 27 500-23 300 cal BP), together with the nearby site of Abri du Rond, and from after GS-3 to the first part of GS-2.1b, including the site of Cottier located in the adjacent Loire Valley for this last chrono-period. For the second part of GS-2-1b and GS-2.1a, we dealt with the northern part of the Allier Valley. Direct comparison between the north and south of the Massif Central was thus not possible.

#### Stable isotopes

From the retained collagen, the horse  $\delta^{13}$ C and  $\delta^{15}$ N values ranged between -21.3 to -19.9‰ and from +1.4 to +6.3‰ respectively (Tables 2 and 3). The reindeer exhibited higher  $\delta^{13}$ C values than those of horse, ranging from -19.7 to -18.3‰, while their  $\delta^{15}$ N values clustered in the range of horse values, from +2.8 to +4.9‰. The  $\delta^{13}$ C and  $\delta^{15}$ N values of the ibex clustered in comparable ranges to those of the reindeer, varying from -19.8 and -19.2‰ and from +2.6 to +5.2‰ respectively. The wolf from Le Blot exhibited the same  $\delta^{13}$ C value in the jawbone and the canine root (-18.7‰) but a higher  $\delta^{15}$ N value in the canine (+9.5‰) than in the mandible (+7.6‰).

When considering the sites located in the southern part of the Massif Central, the horse exhibited a decrease in  $\delta^{15}$ N values and, to a lesser extent, in  $\delta^{13}$ C values, between the Final Gravettian and the Badegoulian (Figure 3a and 3b; Supporting Information Fig. S4). This decrease in horse values was shown along the stratigraphy of Le Blot itself,  $\delta^{13}$ C and  $\delta^{15}$ N values ranging from -20.6 to -20.0‰ and +2.2 to +3.7‰, respectively, during the Final Gravettian and from -20.9 to -20.3‰ and +1.4 to +2.3‰ during the Badegoulian. The horse specimens from the neighbouring site of Abri du Rond in the Allier Valley confirmed relatively high  $\delta^{13}$ C values and dispersed  $\delta^{15}$ N values (-20.4 to -19.9‰ and +1.9 to +5.3‰; Figure 3a).

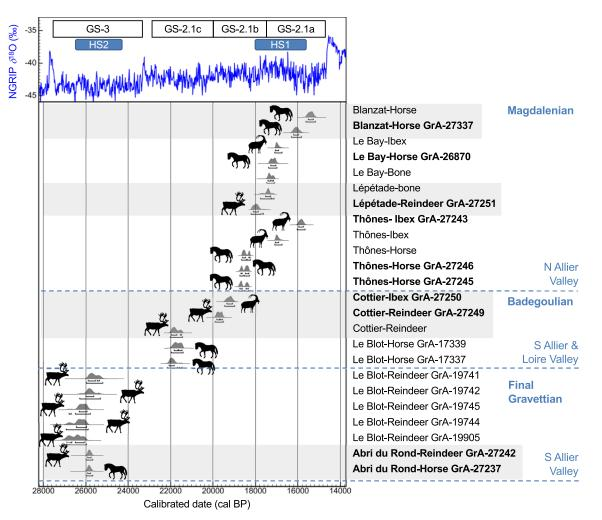


Figure 2. Calibrated radiocarbon ages (cal BP, 2-sigma) for the dated animal bones from Abri du Rond, Le Blot, Cottier, Thônes-Auzary, Lépétade-Chabasse, Le Bay and Blanzat using OxCal v.4.4 according to the IntCal20 calibration dataset (Reimer et al., 2020) (dates in bold are from this study; see Tables 1, 2 and 3 for details). [Color figure can be viewed at wileyonlinelibrary.com]

The reindeer revealed comparable isotopic ranges between both sites, with  $\delta^{13}$ C and  $\delta^{15}$ N values varying from -19.7 to -18.5‰ and from +2.9 to +4.3‰ at Le Blot, and from -19.3 to -18.3‰ and from +3.5 to +4.9‰ at Abri du Rond (Tables 2 and 3), respectively. The unique reindeer from the Badegoulian, during the early GS-2.1b, showed relatively low  $\delta^{13}$ C and  $\delta^{15}$ N values (-19.7‰ and +2.8‰, respectively; Figure 3b). This specimen comes from Cottier, a site at the same latitude as Le Blot and Abri du Rond but in the Loire Valley. However, it is difficult to infer local environmental conclusions based on the data from this one individual.

More recent phases were represented in the Magdalenian sites of Blanzat, Le Bay, Lépétade-Chabasse and Thônes all located in the northern part of the Massif Central. The horse samples from these sites showed the same range of  $\delta^{13}$ C values as the horse samples of Le Blot in the Badegoulian (–21.3 to –20.1‰), but they exhibited higher  $\delta^{15}$ N values (+2.9 to +4.9‰) (Figure 3c). With a  $\delta^{13}$ C of –19.5‰ and a  $\delta^{15}$ N of +3.3‰, the reindeer from Lépétade-Chabasse clustered in the range of values found in the southern part of the Massif Central during previous periods. The  $\delta^{13}$ C and  $\delta^{15}$ N values of the ibex from Thônes (from –19.8 to –19.6‰ and from +3.3 to +4.1‰, respectively) also clustered close to the one observed at Cottier in the Badegoulian for the same species (from –19.6 to –19.2‰ and from +2.6 to +5.2‰, respectively).

If we consider the results independent of their specific location, a decrease in the  $\delta^{15}N$  values of horse was observed after the Final Gravettian (ca. 27 000–25 000 cal BP) during

GS-3 with the Badegoulian contemporaneous to GS-2.1c and GS-2.1b (ca. 22 000–19 000 cal BP), before the values increased again during the Magdalenian over GS-2.1b and GS-2.1a (ca. 19 000–16 000 cal BP). However, these last  $\delta^{15}N$  values did not reach the one exhibited by the early Upper Palaeolithic horse from Grotte des Fées (ca. 43 450 cal BP,  $\delta^{15}N$ : +6.3‰). It contrasted with the relative stability of the  $\delta^{13}C$  values that showed a clear dietary partitioning between the horse on the one hand and the reindeer and ibex on the other.

## Discussion

#### Collagen preservation

Organic matter preservation of skeletal remains found in the Upper Paleolithic sites of the Massif Central is generally challenging. Bone and dentine collagen show a general poor condition of preservation both in quantity and in quality. None of the samples displayed more than half of the initial amount of organic matter, and, in most cases, less than half of the remaining organic matter could be retrieved as collagen during the extraction process (Table 2). Finally, the chemical composition of some extracted collagen does not meet the quality control criteria, as systematically found in the site of Pont de Longues. This is consistent with the poor macroscopic preservation of skeletal remains described from sites of the Massif Central (e.g. Fontana et al., 2018). Thus, particular

	Culture	AMS dating ( <sup>14</sup> C <sup>BP</sup> ) (source)	<sup>14</sup> C species	۵ <sup>13</sup> C range (‰)	δ <sup>13</sup> C mean (‰)	δ <sup>15</sup> N range (‰)	ð <sup>15</sup> N mean (‰)	<sup>13</sup> C, <sup>15</sup> N species	Z
Blanzat (BLZ)	Magdalenian	12 870 ± 70 (2) 15 610–15 160 cal BP	Horse	-21.1 to -20.6	$-20.9 \pm 0.2$	+3.0 to +4.0	$+3.3 \pm 0.5$	Horse	4 (dentine)
		$13\ 350 \pm 70\ \text{GrA} - 27337\ (7)$	Horse						
Le Bay (LB)	Magdalenian	$13 \ 950 \pm 50 (2)$	lbex						
		14 090 ± 80 GrA-26870 (7)	Horse	-21.3 to -20.7	$-20.9 \pm 0.3$	+3.8 to +4.7	$+4.2 \pm 0.4$	Horse	4 (bone)
		$17\ 380-16\ 970$ $14\ 250\pm 60\ (5)$	nd						
	-							-	c
Pont de Longues (PL) Lépétade-Chabasse	Magdalenian? Magdalenian?	niv.6: no collagen preserved $14 310 \pm 60 (5)$	nd	na –21.2 to –20.1	na −20.8±0.6	na +3.4 to +4.1	na +3.8±0.4	Horse, reindeer Horse	0 3 (dentine)
(LPT)		17.760 - 17.120 14.650 ± 70 GrA-27251 (7)	Reindeer	-19.5	na	+3.3	na	Reindeer	1 (bone)
Thônes-Auzary (THN)	Magdalenian?	$10 \times 210 - 17 \times 010$ 13 200 ± 60 GrA-27243 (7)	lbex	-19.8 to -19.6	$-19.7 \pm 0.1$	+3.3 to +4.1	$+3.8 \pm 0.6$	lbex	2 (bone)
		$16\ 040-15\ 650$ $13\ 950\pm 50\ (2)$ $17\ 100-16\ 730$	lbex						
		$15 100 \pm 60 (2)$	Horse	-20.4 to -20.1	$-20.2 \pm 0.1$	+2.9 to +4.9	$+3.5 \pm 0.9$	Horse	4 (dentine)
		15 260 + 70 GrA-220	Horse						
		18 750-18 280							
		$15 \ 310 \pm 70 \ \text{GrA} - 27245 \ (7)$	Horse						
Abri du Rond (AR)	Final Gravettian?	$21510 \pm 110$ GrA-27242 (7)	Reindeer	-19.3 to -18.3	$-18.7 \pm 0.5$	+3.5 to +4.9	$+4.1 \pm 0.7$	Reindeer	3 (bone)
		21 530±110 GrA-27237 (7)	Horse	-20.4 to -19.9	$-20.2 \pm 0.3$	+1.9 to +5.3	$+3.8 \pm 1.7$	Horse	3 (dentine)
· ·		26 000–25 680							
Cottier (COT)	Badegoulian	15 910±80 GrA-27250 (7) 19 450-18 980	lbex	-19.6 to -19.2	$-19.5 \pm 0.2$	+2.6 to +5.2	$+4.2 \pm 1.4$	lbex	3 (bone)
		16 310±80 GrA-27249 (7) 19 900-19 500	Reindeer	-19.7	na	+2.8	na	Reindeer	1 (bone)
		17 910 ± 70 Beta-377946 (6) 22 020-21 440	Reindeer						
Le Blot (BLO)	Badegoulian	$17\ 850 \pm 80\ \text{GrA} - 17339\ (1)$	Horse	-20.9 to -20.3	$-20.6 \pm 0.3$	+1.4 to +2.3	$+1.8 \pm 0.4$	Horse	4 (dentine)
	Badegoulian	18 000 ± 80 GrA-17337 (1)	Horse	па	na	na	na	Reindeer	0
	Final Gravettian	21 330±210 GrA-19741 (4)	Reindeer	-20.6 to -20.0	$-20.3 \pm 0.3$	+2.2 to +3.7	$+3.0 \pm 0.8$	Horse	3 (bone)
	Final Gravettian	$21 510 \pm 220 \text{ GrA-19742}$ (4)	Reindeer	-19.7 to -18.5	$-19.0 \pm 0.4$	+2.9 to +4.4	$+3.8 \pm 0.5$	Reindeer	8 (bone)
	Final Gravettian	26 290–25 300 22 030 ± 230 GrA-19744 (4)	Reindeer						
									(Continued)

J. Quaternary Sci., 1–16 (2024)

Table 3. (Continued)									
Site (Lab code)	Culture	AMS dating ( <sup>14</sup> C <sup>BP</sup> ) (source)	<sup>14</sup> C species	δ <sup>13</sup> C range (‰)	δ <sup>13</sup> C mean (‰)	$\delta^{15}$ N range (‰)	ô <sup>15</sup> N mean (‰)	<sup>13</sup> C, <sup>15</sup> N species	z
		26 930-25 890							
	Final Gravettian	22 $190 \pm 220$ GrA-19905 (4) 27 030-25 960	Reindeer						
	Final Gravettian	21 $870 \pm 200$ GrA-19745 (4) 26 780-25 780	Reindeer						
La Vigne-Brun (VB)	Early Gravettian	No collagen preserved	na	na	na	na	na	Horse	0
Grotte des Fées	Castelperronian?	$39\ 150 \pm 600\ \text{OxA-1}3622\ (3)$	pu	-20.2	na	+6.3	na	Horse	1 (bone)
		43 880-42 230							
(CHP)		39 240 ± 380 OxA-14320 (3)	pu						
		43 160-42 380							
		40 030 ± 500 GrA-27247 (7)	Horse						
		44 230-42 670							
		40 650 ± 600 OxA-13621 (3)	pu						
		44 600-42 870							
Abbreviation: na, not applicable; nd, not determined. 1 = https://www.arar.mom.fr/banadora/; 2 = Surmely, 7	pplicable; nd, not det m.fr/banadora/; 2 = S	Abbreviation: na, not applicable; nd, not determined. 1 = https://www.arar.mom.fr/banadora/; 2 = Surmely, 2000; 3 = Gravina et al., 2005; 4 = Surmely and Hays, 2011; 5 = Angevin and Surmely, 2013; 6 = Lafarge, 2014; 7 = this work.	2005; 4 = Surmel	y and Hays, 2011; 5	i = Angevin and Surr	mely, 2013; 6 = Lafar	ge, 2014; 7 = this wo	ork.	
-					)				

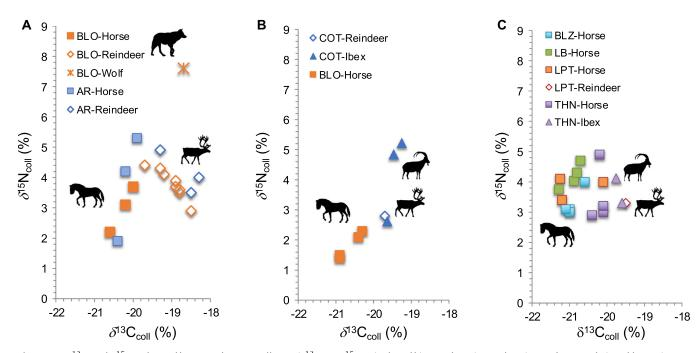
attention is required in the selection of samples for radiocarbon dating. Beyond the C:N ratio, the content of C and N in collagen should be scrutinized as well as the extraction yield which have served here as relevant quality indicators.

# Chronological trend for reindeer (ca. 40 000–14 000 cal BP)

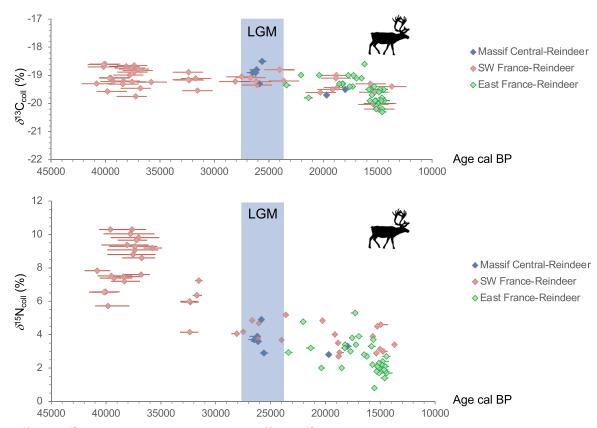
In some cases, the mediocre state of preservation of bone collagen may impact the reliability of previous radiocarbon dating, as in the site of Le Blot where one dated specimen of the Final Gravettian displays a C:N ratio of less than 2.9. In contrast, the high chemical quality of the dated collagen from Abri du Rond (C content >30%, C:N ratio of 2.9 and 3.2) secures the attribution of the occupation to the Final Gravettian (also named Protomagdalenian), a chrono-culture that has been identified in a limited number of sites in France (Le Blot in the Massif Central, Abri Pataud, Laugerie-Haute Est and Les Peyrugues in southwestern France; reviewed in Rigaud, 2008). Our new data corpus reflects the human subsistence activity in the northern part and southern part of the Massif Central, essentially along the Allier Valley, following diachronic periods during and after GS-3. We consider here GS-3, from ca. 27.5 to 23.3 ka according to the NGRIP record (Lowe et al., 2008), as equivalent to the Last Glacial Maximum (LGM) following the definition of Hughes and Gibbard (2015), in contrast to the LGM period between ca. 26.5 and 20-19 ka as defined by Clark et al. (2009).

The dated reindeer from the Massif Central can be added to the set of dated specimens of southwestern France (Aquitaine Basin; reviewed in Drucker, 2022) and eastern France (French Jura and northwestern Alps; Drucker et al., 2009, 2012). The dramatic change in  $\delta^{15}N$  values over time contrasts with the relative stability of the  $\delta^{13}$ C values (Figure 4). The highest  $\delta^{15}$ N values are reached in southwestern France between ca. 40 800 and 35 700 years cal BP, at the site of Castanet (+7.6 to +10.3‰) and Abri Pataud (+5.7 to +7.8‰) for reindeer found in an early Aurignacian context. Then, a decrease can be assumed by a more limited number of samples before the  $\delta^{15}N$  values stabilize between +2.7 and +5.2‰ during the LGM (or GS-3) and later. Possible reasons for the relatively higher  $\delta^{15}N$  values during the pre-LGM Palaeolithic are discussed in Bocherens et al. (2014), among which higher aridity could be the main driving factor. Finally, the more limited amount of data for the Massif Central reindeer suggests higher  $\delta^{13}$ C values than in southwestern France for comparable  $\delta^{15}$ N values during the LGM. This could be an indication of the higher aridity and/or lichen availability (e.g. lacumin et al., 2000; Drucker et al., 2011), reflecting more tundra-like conditions, in the Massif Central.

In eastern France, the available record is limited to the post-LGM period during the phase of animal and human recolonization after retreat of the mountain glaciers (reviewed in Cupillard et al., 2015). The decrease in  $\delta^{15}N$  values is interpreted to be the result of habitat extension to territories recently freed from glaciers and the impact of permafrost (Drucker et al., 2012). Low nitrogen availability and limited microbial activity in recently exposed soils, as well as low mycorrhization of plants close to the glacier front lead to <sup>15</sup>N-depleted soils and plants (e.g. Hobbie et al., 2005). Relatively lower  $\delta^{13}$ C values by the end of GS-2.1a, around 15 000 cal BP, is attributed to lower lichen availability and/or increased browsing, since both lichen and grasses display higher  $\delta^{13}C$  values than other plants in modern peri-arctic ecosystems (reviewed in Drucker, 2022). The corpus of directly dated reindeer data in the Massif Central is still too limited to infer comparable habitat re-extension and/or change in the foraging habits after the LGM on a precise chronological basis.



**Figure 3.**  $\delta^{13}$ C and  $\delta^{15}$ N values of bone or dentine collagen ( $\delta^{13}$ C<sub>coll</sub>,  $\delta^{15}$ N<sub>coll</sub>) of: wolf (*Canis lupus*), reindeer (*Rangifer tarandus*) and horse (*Equus* sp.) from Le Blot (BLO) and Abri du Rond (AR) during the Final Gravettian (A); reindeer (*Rangifer tarandus*), horse (*Equus* sp.) and ibex (*Capra ibex*) from Cottier (COT) and Le Blot (BLO) during the Badegoulian (B); and reindeer (*Rangifer tarandus*), horse (*Equus* sp.) and ibex (*Capra ibex*) from Blanzat (BLZ), Lépétade-Chabasse (LPT) and Thônes (THN) during the Magdalenian (C). [Color figure can be viewed at wileyonlinelibrary.com]



**Figure 4.**  $\delta^{13}$ C and  $\delta^{15}$ N values of bone or dentine collagen ( $\delta^{13}$ C<sub>coll</sub>,  $\delta^{15}$ N<sub>coll</sub>) directly dated from reindeer (*Rangifer tarandus*) from the Massif Central (this work), southwestern (SW) France (reviewed in Drucker, 2022) and East France (Drucker et al., 2009, 2012). [Color figure can be viewed at wileyonlinelibrary.com]

#### Cultural phases in comparison with southwestern France and northeastern Iberian Peninsula

During the early Upper Palaeolithic, the relatively high  $\delta^{15}N$  values of the horse from Grotte des Fées (+6.3‰) are comparable with those found for the same species in south-western France (from +4.2 to +6.5‰; Table 2; Supporting

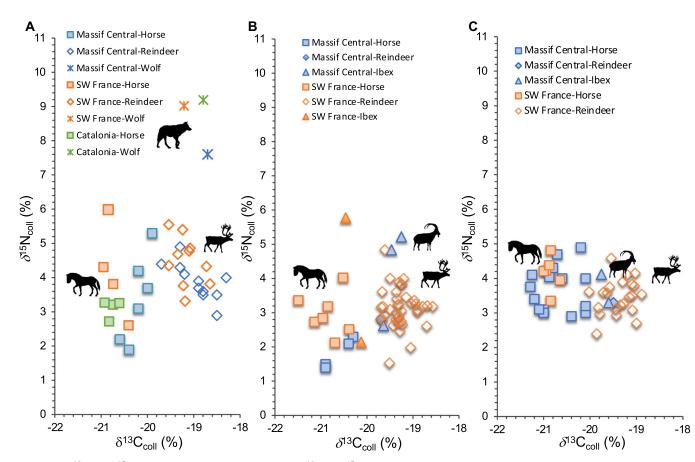
Information Fig. S5). These values are consistent with <sup>15</sup>N-enriched collagen of large mammals observed during the pre-LGM in comparison with the LGM and late Pleniglacial periods in several regions of northwestern Europe, such as southwestern France ( $\delta^{15}N > +6\%$ ; Drucker et al., 2003; Drucker, 2022), Germany (Stevens et al., 2008) and British

Isles (Stevens and Hedges, 2004). In contrast, relatively more stable  $\delta^{15}N$  values of large herbivores over time have been observed in southern European regions, such as southern Italy (lacumin et al., 1997) and northwestern Spain (Stevens et al., 2014; Domingo et al., 2015; Jones et al., 2020). Lower  $\delta^{15}N$  values in large herbivores during the LGM in northwestern Europe are attributed to the consequences of the cold conditions on the pedogenic activities of soils (Drucker et al., 2003; Stevens and Hedges, 2004).

During the Final Gravettian (ca. 26 700-25 600 cal BP), the  $\delta^{15}$ N values of horses and reindeer revealed comparable ranges between the Iberian Peninsula (Catalonia; Drucker et al., 2021), southwestern France and the Massif Central despite obvious geographical contrasts (Figure 5a). The more constrained range in  $\delta^{15}$ N values of the Catalonian horse may be due to the small sample size or a higher homogeneity in the ecotypes exploited by equids in the northeastern Iberian Peninsula. If access to variable elevations over relatively small distances may explain the contrasts in  $\delta^{15}N$  values among the Massif Central horses, it is unlikely to be the case in southwestern France (Laugerie-Haute and Abri Pataud sites). Interestingly, the reindeer and horse of the Massif Central show a similar range of  $\delta^{15}N$  values to those of southwestern France, while their  $\delta^{13}$ C are slightly shifted to higher values. This may reflect more arid conditions for the horses and/or greater access to lichen for reindeer, lichen exhibiting higher  $\delta^{13}$ C than those of vascular plants (reviewed in Drucker, 2022). In both cases, more tundra-like environmental conditions would characterize the Massif Central compared to southwestern France.

The wolf from Le Blot in the Massif Central is rather enriched in <sup>13</sup>C compared to the wolf specimen of southwestern France and, to a lesser extent, of Catalonia (Figure 5a). Together with lower  $\delta^{15}N$  values, a diet with a higher reindeer contribution could be hypothesized for this specific specimen wolf from Le Blot. Indeed, reindeer is also the mostly most common found species in the archaeological occupation (more than 80% of the determined remains; Chauvière and Fontana, 2005; Fontana 2022). Their presence year-round as established for southwestern France could not be confirmed based on zooarchaeological evidence. The stable isotope results of this study do not rule out or confirm a migratory behaviour of the reindeer, since bone collagen averaged a long-term dietary record. Further incremental analysis on antler or teeth may help in this regard because it could capture the seasonal variability of foraging conditions and territories.

During the Badegoulian and early Magdalenian (ca. 22 500–19 100 cal <sup>BP</sup>), a general decrease in the  $\delta^{15}N$  values of large herbivores is seen, especially for reindeer in south-western France and horse in the Massif Central (Figure 5b). The GS-2.1 phase is characterized by cold and increasingly arid conditions leading to the regression of glaciers in the Massif Central (Ancrenaz et al., 2022). The relatively lower  $\delta^{15}N$  values of horse could be attributed to a habitat encompassing recently deglaciated areas (Drucker et al., 2012), where pedogenic activity is still low and leads to lower  $\delta^{15}N$  values of the plants (e.g. Hobbie et al., 2005). Alternatively, the Massif Central horse may have experienced more diverse habitat during the LGM linked potentially to greater mobility due to harsh conditions during winter.



**Figure 5.**  $\delta^{13}$ C and  $\delta^{15}$ N values of bone or dentine collagen ( $\delta^{13}C_{coll}$ ,  $\delta^{15}N_{coll}$ ) of: wolf (*Canis lupus*), reindeer (*Rangifer tarandus*) and horse (*Equus* sp.) from the Massif Central (this work), southwestern (SW) France (Drucker et al., 2003; Vercoutère et al., 2014) and Catalonia (Drucker et al., 2021) during the Final Gravettian (A); reindeer (*Rangifer tarandus*), horse (*Equus* sp.) and ibex (*Capra ibex*) from the Massif Central (this work) and southwestern (SW) France (reviewed in Drucker, 2022) during the Badegoulian and early Magdalenian (B); and reindeer (*Rangifer tarandus*), horse (*Equus* sp.) and ibex (*Capra ibex*) from the Massif Central (this study) and southwestern (SW) France (reviewed in Drucker, 2022) during the Badegoulian and early Magdalenian (B); and reindeer (*Rangifer tarandus*), horse (*Equus* sp.) and ibex (*Capra ibex*) from the Massif Central (this study) and southwestern (SW) France (reviewed in Drucker, 2022) during the later phases of the Magdalenian (C). [Color figure can be viewed at wileyonlinelibrary.com]

In the later phases of the Magdalenian (ca. 19 100-16 600 cal BP), the horses from the Massif Central show a similar range in  $\delta^{15}N$  values but a higher variability in  $\delta^{13}C$  values compared to southwestern France (Figure 5c). The altitude effect on plants could explain the higher  $\delta^{13}$ C values of horses from Thônes than in southwestern France and other Massif Central sites (Körner et al., 1991; Männel et al., 2007). As during the earlier part of the Magdalenian, some ibex specimens have  $\delta^{13}$ C and  $\delta^{15}$ N values overlapping with those of reindeer from the Massif Central. The diet of modern ibex is dominated by grasses, in contrast to reindeer which is a mixed feeder (Parrini et al., 2009). However, they also consume leaves of shrubs in winter, as well as mosses and lichen in spring (Parrini et al., 2009) which could explain similar collagen isotopic values to reindeer. Surprisingly, the higher elevation expected for ibex foraging is not reflected by lower  $\delta^{15}$ N values than those of reindeer, but the limited number of data may not capture the elevation differences in the habitat of the two species.

Horses show a comparable pattern in the change of their  $\delta^{15}N$  values over GS-3 and GS2.1 in both the Massif Central and southwestern France: a high variability during GS-3 with values above +5‰, a general decrease with more constrained range during GS-2.1c, and a relative increase during GS-2.1b and 1.a with no values above +5‰. The decrease during GS-2.1c is more pronounced in the Massif Central, leading to an even more dramatic successive increase in the later phases of GS-2. This illustrates the more challenging environmental conditions of this region that were isotopically recorded by horse and reindeer through their diet, testifying to their presence over a substantial part of the year.

### Conclusions

Isotopic study of the bone collagen of large mammal remains from Upper Palaeolithic sites of the Massif Central was undertaken to better decipher the environmental conditions faced by human groups and their prey, mainly reindeer, in the upper and middle valleys of the Allier and Loire rivers. The results presented here indicate that generally harsher conditions prevailed in the southern Allier valley in the Massif Central than in the Dordogne and Lot region in southwestern France, as indicated by higher  $\delta^{13}$ C values of horses and reindeer. The importance of the tundra landscape, with arid conditions and high availability of terrestrial lichens, may have produced a seasonal peak of reindeer occurrence in this mountainous area of the Massif Central, which could have been a calving ground (Fontana, 2022). This may have motivated the human occupation of the Massif Central mountains for hunting purposes from the end of spring to late summer.

The small number and chronological position of the samples mean that it is not possible to identify differences in the environment between the southern high valleys and the northern Limagne plain, where horses were hunted to a greater extent. The overall harsher climatic conditions than in southwestern France may explain the lack of human occupation during winter in the whole Massif Central. However, it is likely that other factors also contributed to the decision to leave this region during the cold season, such as the supply of flint from the south of the Paris Basin and the gathering of large antlers from adult male reindeer (available from October) in adjacent areas (Fontana et al., 2018; Fontana, 2022). Nevertheless, this study demonstrates that the Upper Palaeolithic societies of the Massif Central on the one hand, and those of the Lot and Dordogne on the other, lived in distinct environments in terms of both climate and landscape. This information is fundamental in that it is coupled with a

difference in terms of group mobility and the availability of two key resources in the economic system (reindeer and good quality flint) between the Massif Central and southwestern France. Further isotopic analyses, particularly in the northern part of the Limagne plain, will provide further information on the annual nomadic cycle of human societies in the distinct context of the Massif Central.

Acknowledgments. This work was supported by the ACI programme (Funding No. 67012) 'Environnements et sociétés au Paléolithique supérieur dans le Nord du Massif Central (France)' of the CNRS. Sample preparation and isotopic measurements were conducted with the technical assistance of Issam Moussa (University of Montpellier 2). We thank Peter Tung (Senckenberg HEP, University of Tübingen) for proofreading the manuscript. We are grateful for the constructive comments of two anonymous reviewers. Open Access funding enabled and organized by Projekt DEAL.

#### Data availability statement

The data that support the findings of this study are available from the corresponding author upon reasonable request.

## Supporting information

Additional supporting information may be found in the online version of this article at the publisher's web-site.

**Figure S1.** Carbon and nitrogen contents in bone or dentine collagen ( $C_{coll}$  and  $N_{coll}$ ) plotted against the collagen extraction yield (Coll yield) (A), atomic C:N ratios in bone or dentine collagen ( $C:N_{coll}$ ) plotted against the collagen extraction yield (Coll yield) (B), carbon and nitrogen contents in bone or dentine collagen ( $C_{coll}$  and  $N_{coll}$ ) plotted against collagen extraction yield expressed as quantity of nitrogen obtained as collagen ( $C_{N_{coll}}$ ) and atomic C:N ratios in bone or dentine ( $N_{yield}$ ) (C), and atomic C:N ratios in bone or dentine collagen ( $C:N_{coll}$ ) plotted against collagen extraction yield expressed as quantity of nitrogen dentine collagen ( $C:N_{coll}$ ) plotted against collagen extraction yield expressed as quantity of nitrogen obtained as collagen compared with nitrogen content in bone or dentine ( $N_{vield}$ ) (D).

**Figure S2.** Nitrogen content in bone or dentine  $(N_{bd})$  in rockshelters vs. open air sites (A), carbon content in bone or dentine collagen  $(C_{coll})$  in rockshelters vs. open air sites (B), and collagen extraction yield expressed as quantity of nitrogen obtained as collagen compared with nitrogen content in bone or dentine  $(N_{yield})$  in rockshelters vs. open air sites (C).

**Figure S3.** Calibrated radiocarbon ages for the dated animal bones from level B5 of la Grotte des Fées at Châtelperron using OxCal v.4.4 according to the IntCal20 calibration dataset (Reimer et al., 2020) (dates in bold from this study, others from Gravina et al., 2005; Table 1).

**Figure S4.**  $\delta^{13}$ C and  $\delta^{15}$ N values of bone or dentine collagen ( $\delta^{13}C_{coll}$ ,  $\delta^{15}N_{coll}$ ) directly dated from reindeer (*Rangifer tarandus*) and horse (*Equus* sp.) from in the Massif Central (this work).

**Figure S5.**  $\delta^{13}$ C and  $\delta^{15}$ N values of bone or dentine collagen ( $\delta^{13}$ C<sub>coll</sub>,  $\delta^{15}$ N<sub>coll</sub>) of the horse (*Equus* sp.) from Grotte des Fées (Massif Central; this work) and horse (*Equus* sp.), reindeer (*Rangifer tarandus*), red deer (*Cervus elaphus*), giant deer (*Megaloceros giganteus*) and *Bos*/*Bison* from Roc-de-Combe, Saint-Césaire and Grotte XVI (SW France; Bocherens et al., 2014; Bocherens, 2015) during the early Upper Palaeolithic.

Abbreviations. AMS, accelerator mass spectrometry; AR, abri du Rond – Saint Arcons; BLO, Le Blot; BLZ, Blanzat; CA, cave; C<sub>coll</sub>, carbon content in collagen; C:N<sub>coll</sub>, atomic carbon-to-nitrogen ratio in collagen; CHP, Grotte des Fées- Châtelperron; Coll<sub>yield</sub>, collagen yield; COT, Cottier; <sub>coll</sub>, carbon stable isotope ratio in collagen (expressed as delta values in per mill);  $\delta^{15}N_{coll}$ , nitrogen stable isotope

ratio in collagen (expressed as delta values in per mill); GI, Greenland Interstadial; GS, Greenland Stadial; HS, Heinrich Stadial; LB, Le Bay; LGM, Last Glacial Maximum; LPT, Lépétade-Chabasse; N<sub>bd</sub>, nitrogen content in bone or dentine; N<sub>coll</sub>, nitrogen content in collagen; N<sub>yield</sub>, nitrogen yield; NGRIP, North Greenland Ice Core Project; OA, open air; PL, Pont de Longues; RC, rockshelter; THN, Thônes-Auzary; VB, La Vigne-Brun.

## References

- Ambrose, S.H. (1990) Preparation and characterization of bone and tooth collagen for isotopic analysis. *Journal of Archaeological Science*, 17(4), 431–451.
- Amundson, R., Austin, A.T., Schuur, E.A.G., Yoo, K., Matzek, V., Kendall, C. et al. (2003) Global patterns of the isotopic composition of soil and plant nitrogen. *Global Biogeochemical Cycles*, 17(1), 1031. Available at: https://doi.org/10.1029/2002GB001903
- Ancrenaz, A., Braucher, R., Defive, E., Poiraud, A. & Steiger, J. (2022) Last glacial fluctuations in the southwestern Massif Central, Aubrac (France): First direct chronology from cosmogenic 10Be and 26Al exposure dating. *Quaternary Science Reviews*, 285, 107500. Available at: https://doi.org/10.1016/j.quascirev.2022.107500
- Angevin, R. & Surmely, F. (2013) Le Magdalénien moyen et la trajectoire historique des sociétés du XVIe millénaire av. JC en France centrale. *Comptes rendus Palevol*, 12(1), 57–68. Available at: https://doi.org/10.1016/j.crpv.2012.06.008
- de Beaulieu, J.-L., Pons, A. & Reille, M. (1998) Histoire de la flore et de la végétation du Massif Central (France) depuis la fin de la dernière glaciation. *Cahiers de micropaléontologie*, 3, 5–36.
- Beerling, D.J., Mattey, D.P. & Chaloner, W.G. (1993) Shifts in the  $\delta^{13}$ C composition of Salix herbacea L. leaves in response to spatial and temporal gradients of atmospheric CO<sub>2</sub> concentration. *Proceedings of the Royal Society of London. Series B: Biological Sciences*, 253(1336), 53–60. Available at: https://doi.org/10.1098/rspb.1993.0081
- Bocherens, H. (2015) Isotopic tracking of large carnivore palaeoecology in the mammoth steppe. *Quaternary Science Reviews*, 117, 42–71. Available at: https://doi.org/10.1016/j.quascirev.2015.03.018
- Bocherens, H., Billiou, D., Patou-Mathis, M., Bonjean, D., Otte, M. & Mariotti, A. (1997) Paleobiological implications of the isotopic signatures (<sup>13</sup>C, <sup>15</sup>N) of fossil mammal collagen in Scladina Cave (Sclayn, Belgium). *Quaternary Research*, 48(3), 370–380. Available at: https://doi.org/10.1006/qres.1997.1927
- Bocherens, H. & Drucker, D. (2003) Trophic level isotopic enrichment of carbon and nitrogen in bone collagen: case studies from recent and ancient terrestrial ecosystems. *International Journal of Osteoarchaeology*, 13(1-2), 46–53. Available at: https://doi.org/10. 1002/oa.662
- Bocherens, H., Drucker, D., Billiou, D. & Moussa, I. (2005) Une nouvelle approche pour évaluer l'état de conservation de l'os et du collagène pour les mesures isotopiques (datation au radiocarbone, isotopes stables du carbone et de l'azote). L'Anthropologie, 109(3), 557–567. Available at: https://doi.org/10.1016/j.anthro.2005.06.005
- Bocherens, H., Drucker, D.G. & Madelaine, S. (2014) Evidence for a <sup>15</sup>N positive excursion in terrestrial foodwebs at the Middle to Upper Palaeolithic transition in south-western France: Implications for early modern human palaeodiet and palaeoenvironment. *Journal of Human Evolution*, 69, 31–43. Available at: https://doi.org/10. 1016/j.jhevol.2013.12.015
- Bosselin, B. (1992) Le Protomagdalénien du Blot étude typologique comparée. *Bulletin de la Société préhistorique française*, 89, 82–96.
- Boule, M. & Vernière, A. (1899) L'abri sous roche du Rond près Saint-Arcons-d'Allier (Haute-Loire). L'Anthropologie 10, 385.
- Chauvière, F.X. & Fontana, L. (2005) Modalités d'exploitation des rennes dans le Protomagdalénien du Blot (Haute-Loire, France): entre subsistance, technique et symbolique. Mémoires de la Société Préhistorique Fran, 39, 137–147.
- Clark, P.U., Dyke, A.S., Shakun, J.D., Carlson, A.E., Clark, J., Wohlfarth, B. et al. (2009) The Last Glacial Maximum. *Science*, 325(5941), 710–714. Available at: https://doi.org/10.1126/science.1172873
- Craine, J.M., Elmore, A.J., Aidar, M.P.M., Bustamante, M., Dawson, T.E., Hobbie, E.A. et al. (2009) Global patterns of foliar nitrogen isotopes and their relationships with climate, mycorrhizal fungi, foliar nutrient concentrations, and nitrogen availability. *New*

*Phytologist*, 183(4), 980–992. Available at: https://doi.org/10.1111/j.1469-8137.2009.02917.x

- Cupillard, C., Magny, M., Bocherens, H., Bridault, A., Bégeot, C., Bichet, V. et al. (2015) Changes in ecosystems, climate and societies in the Jura Mountains between 40 and 8 ka cal BP. *Quaternary International*, 378, 40–72. Available at: https://doi.org/10.1016/j. quaint.2014.05.032
- Delporte, H. (1955) Les fouilles des grottes paléolithiques de Châtelperron (Allier). *Gallia*, 13, 79–84.
- Delporte, H. (1966) Le Paléolithique dans le Massif Central: I.-Le Magdalénien des vallées supérieures de la Loire et de l'Allier. *Bulletin de la Société préhistorique française. Études et travaux*, 63(1), 181–207.
- Delporte, H. (1970) Auvergne et Limousin. *Gallia préhistoire*, 13(2), 459–484. Delporte H & Virmont L (1983) Les débuts du Paléolithique
- Delporte, H. & Virmont, J. (1983) Les débuts du Paléolithique supérieur en Auvergne et en Bourbonnais et la séquence périgordienne in Les inédits de la préhistoire auvergnate. Clermont-Ferrand, Musée Bargoin, pp. 129-141.
- Delvigne, V., Fernandes, P., Bindon, P., Bracco, J.P., Klaric, L., Lafarge, A. et al. (2019) Geo-resources and techno-cultural expressions in the south of the French Massif Central during the Upper Palaeolithic: determinism and choices, *Anthropologica et Praehistorica*, 128, pp. 39–55.
- Delvigne, V., Piboule, M., Fernandes, P., Lafarge, A., Primault, J., Aubry, T. et al. (2018) "Principales matières premières lithiques disponibles au Paléolithique entre le Bassin parisien et l'Auvergne: partie 2 – Loir-et-Cher, Indre-et-Loire. Le cas du Turonien inférieur et supérieur" in *Préhistoire de la France centrale, Actes du colloque inter-régional de Montluçon (2016)*, ed O. Troubat (Montluçon: Cercle archéologique de Montluçon et de la région, Études archéologiques, 18), 27–48.
- DeNiro, M.J. (1985) Postmortem preservation and alteration of *in vivo* bone collagen isotope ratios in relation to palaeodietary reconstruction. *Nature*, 317(6040), 806–809.
- Diefendorf, A.F., Mueller, K.E., Wing, S.L., Koch, P.L. & Freeman, K.H. (2010) Global patterns in leaf <sup>13</sup>C discrimination and implications for studies of past and future climate. *Proceedings of the National Academy of Sciences*, 107(13), 5738–5743. Available at: https://doi. org/10.1073/pnas.091051310
- Digan, M. (2003) Le gisement gravettien de la Vigne-Brun (Loire): première étude de l'industrie lithique de l'unité KL19. *Bulletin de la Société. Préhist. fr.* 100(4), 803–806.
- Digan, M., Rué, M. & Floss, H. (2008) Le Gravettien entre Saône et Loire: bilan et apports récents. *Paléo*, 20, 291–304.
- Domingo, L., Pérez-Dios, P., Hernández Fernández, M., Martín-Chivelet, J., Ortiz, J.E. & Torres, T. (2015) Late Quaternary climatic and environmental conditions of northern Spain: An isotopic approach based on the mammalian record from La Paloma cave. *Palaeogeography, Palaeoclimatology, Palaeoecology*, 440, 417–430.
- Drucker, D.G. (2022) The isotopic ecology of the Mammoth Steppe. Annual Review of Earth and Planetary Sciences, 50, 395–418. Available at: https://doi.org/10.1146/annurev-earth-100821-081832
- Drucker, D.G., Bocherens, H. & Billiou, D. (2003) Evidence for shifting environmental conditions in Southwestern France from 33 000 to 15 000 years ago derived from carbon-13 and nitrogen-15 natural abundances in collagen of large herbivores. *Earth and Planetary Science Letters*, 216(1-2), 163–173. Available at: https:// doi.org/10.1016/S0012-821X(03)00514-4
- Drucker, D.G., Bocherens, H. & Billiou, D. (2009) Quelle valence écologique pour les rennes et autres cervidés dans les Alpes du Nord et le Jura? Résultats de l'analyse des isotopes stables (<sup>13</sup>C, <sup>15</sup>N) du collagène. La fin du Paléolithique supérieur dans le nord, l'est de la France et les régions limitrophes, 50, 73–86.
- Drucker, D.G., Bridault, A. & Cupillard, C. (2012) Environmental context of the Magdalenian settlement in the Jura Mountains using stable isotope tracking (<sup>13</sup>C, <sup>15</sup>N, <sup>34</sup>S) of bone collagen from reindeer (*Rangifer tarandus*). *Quaternary International*, 272-273, 322–332. Available at: https://doi.org/10.1016/j.quaint.2012.05.040
- Drucker, D.G., Kind, C.J. & Stephan, E. (2011) Chronological and ecological information on Late-glacial and early Holocene reindeer from northwest Europe using radiocarbon (<sup>14</sup>C) and stable isotope (<sup>13</sup>C, <sup>15</sup>N) analysis of bone collagen: case study in southwestern Germany. *Quaternary International*, 245(2), 218–224.

- Drucker, D.G., Naito, Y.I., Coromina, N., Rufí, I., Soler, N. & Soler, J. (2021) Stable isotope evidence of human diet in Mediterranean context during the Last Glacial Maximum. *Journal of Human Evolution*, 154, 102967. Available at: https://doi.org/10.1016/j. jhevol.2021.10296
- Evin, J. (1976) Les datations <sup>14</sup>C du gisement de Cottier. *Nouvelles archives du Muséum d'histoire naturelle de Lyon*, 14(1), 19–24.
- Fontana, L. (2000a) La faune du Pont-de-Longues (Les Martres-de-Veyre, Puy-de-Dôme): étude archéozoologique d'un site magdalénien de plein-air. *Préhist. Sud-Ouest*, 7(1), 41–58.
- Fontana, L. (2000b) Stratégies de subsistance au Badegoulien et au Magdalénien en Auvergne: *nouvelles données. Mém. Soc. Préhist. Fr*, 28, 59–65.
- Fontana, L. (2005) « Territoires, mobilité et échanges au Magdalénien dans l'Aude et le Massif Central (France): approche comparative, modélisation et perspectives » in Territoires, déplacements, mobilité, échange, Actes du 126è Congrès CTHS (2001), ed J. Jaubert & M. Barbaza (Toulouse : CTHS), 355370.
- Fontana, L. (2022) *Reindeer hunters of the Ice Age in Europe. Economy, Ecology, and the Annual Nomadic Cycle.* Springer Nature
- Fontana, L., Aubry, T., Chauvière, F.-X., Digan, M., Mangado Llach, X., Petit, C. et al. (2018) "Système économique et mobilité des chasseurs-collecteurs du Massif central au paléolithique supérieur: un état de la question" in *Préhistoire de la France centrale, Actes du colloque inter-régional de Montluçon (2016)*, ed O. Troubat (Montluçon: Cercle archéologique de Montluçon et de la région, Études archéologiques, 18), 103–120.
- Fontana, L., Digan, M., Aubry, T., Mangado Llach, M. & Chauvière, F.-X. (2009) « Exploitation des ressources et territoire dans le Massif Central français au Paléolithique supérieur: approche méthodologique et hypothèses » in Le concept de territoires dans le Paléolithique supérieur européen, Actes du XVè Congrès mondial de l'UISPP (2006), ed F. Djindjian, J. Kozlowski, N. Bicho (Oxford: Archaeopress BAR International Series 1938), 201–215.
- Gravina, B., Mellars, P. & Ramsey, C.B. (2005) Radiocarbon dating of interstratified Neanderthal and early modern human occupations at the Chatelperronian type-site. *Nature*, 438(7064), 51–56. Available at: https://doi.org/10.1038/nature04006
- Guiry, E.J. & Szpak, P. (2021) Improved quality control criteria for stable carbon and nitrogen isotope measurements of ancient bone collagen. *Journal of Archaeological Science*, 132, 105416.
- Hobbie, E.A., Jumpponen, A. & Trappe, J. (2005) Foliar and fungal 15
   N: 14 N ratios reflect development of mycorrhizae and nitrogen supply during primary succession: testing analytical models. *Oecologia*, 146, 258–268.
- Högberg, P. (1997) Tansley Review No. 9515N natural abundance in soil-plant systems. *New Phytologist*, 137(2), 179–203.
- Hughes, P.D. & Gibbard, P.L. (2015) A stratigraphical basis for the Last Glacial Maximum (LGM). *Quaternary International*, 383, 174–185. Available at: https://doi.org/10.1016/j.quaint.2014.06.006
- Iacumin, P., Bocherens, H., Delgado Huertas, A., Mariotti, A. & Longinelli, A. (1997) A stable isotope study of fossil mammal remains from the Paglicci cave, Southern Italy. N and C as palaeoenvironmental indicators. *Earth and Planetary Science Letters*, 148(1-2), 349–357.
- Iacumin, P., Nikolaev, V. & Ramigni, M. (2000) C and N stable isotope measurements on Eurasian fossil mammals, 40 000 to 10 000 years BP: herbivore physiologies and palaeoenvironmental reconstruction. *Palaeogeography, Palaeoclimatology, Palaeoecology*, 163(1-2), 33–47.
- Jones, J.R., Marín-Arroyo, A.B., Straus, L.G. & Richards, M.P. (2020) Adaptability, resilience and environmental buffering in European Refugia during the Late Pleistocene: Insights from La Riera cave (Asturias, cantabria, Spain). *Scientific Reports*, 10(1), 1217.
- van Klinken, G.J. (1999) Bone collagen quality indicators for palaeodietary and radiocarbon measurements. *Journal of Archaeological Science*, 26(6), 687–695. Available at: https://doi.org/10. 1006/jasc.1998.0385
- Kohn, M.J. (2010) Carbon isotope compositions of terrestrial C3 plants as indicators of (paleo) ecology and (paleo) climate. *Proceedings of the National Academy of Sciences*, 107(46), 19691–19695. Available at: https://doi.org/10.1073/pnas.1004933107
- Körner, C., Farquhar, G.D. & Wong, S.C. (1991) Carbon isotope discrimination by plants follows latitudinal and altitudinal trends. *Oecologia*, 88, 30–40.

- Lafarge, A. (2014) Entre plaine et montagne: techniques et cultures du Badegoulien du Massif central, de l'Allier au Velay (Doctoral dissertation). Montpellier: Université Paul Valéry-Montpellier III).
- Longin, R. (1971) New method of collagen extraction for radiocarbon dating. *Nature*, 230(5291), 241–242.
- Lowe, J.J., Rasmussen, S.O., Björck, S., Hoek, W.Z., Steffensen, J.P., Walker, M.J.C. & Yu, Z.C., Intimate Group. (2008) Synchronisation of palaeoenvironmental events in the North Atlantic region during the Last Termination: a revised protocol recommended by the INTIMATE group. *Quaternary Science Reviews*, 27(1-2), 6–17. Available at: https://doi.org/10.1016/j. quascirev.2007.09.016
- Männel, T.T., Auerswald, K. & Schnyder, H. (2007) Altitudinal gradients of grassland carbon and nitrogen isotope composition are recorded in the hair of grazers. *Global Ecology and Biogeography*, 16(5), 583–592. Available at: https://doi.org/10.1111/j. 1466-8238.2007.00322.x
- Masson, A. (1981) Pétroarchéologie des roches siliceuses. Intérêt en *Préhistoire (Doctoral dissertation)*. Lyon: Université Lyon I Claude-Bernard).
- Minagawa, M. & Wada, E. (1984) Stepwise enrichment of <sup>15</sup>N along food chains: further evidence and the relation between  $\delta^{15}$ N and animal age. *Geochimica et Cosmochimica Acta*, 48(5), 1135–1140. Available at: https://doi.org/10.1016/0016-7037(84)90204-7
- Parrini, F., Cain, J.W. & Krausman, P.R. (2009) *Capra ibex* (Artiodactyla: Bovidae). *Mammalian Species*, 830, 1–12. Available at: https://doi.org/10.1644/830.1
- van der Plicht, J. & Palstra, S.W.L. (2016) Radiocarbon and mammoth bones: what's in a date. *Quaternary International*, 406, 246–251. Available at: https://doi.org/10.1016/j.quaint.2014.11.027
- Pomerol, F. (1888) L'abri sous roche de Blanzat. 'Association Française pour l'Avancement des Sciences, Compte rendus de la 18<sup>e</sup> Session, Masson, Paris, pp. 637–640.
- Raynal, J.P. & Daugas, J.P. (1984) Volcanisme et occupation humaine préhistorique dans le Massif central francais: quelques observations. *Revue archéologique du Centre de la France*, 1(23), 7–20.
- Reille, M. & De Beaulieu, J.L. (1988) History of the würm and holocene vegetation in western Velay (Massif Central, France): a comparison of pollen analysis from three corings at Lac du Bouchet. *Review of Palaeobotany and Palynology*, 54(3–4), 233–248.
- Reimer, P.J., Austin, W.E.N., Bard, E., Bayliss, A., Blackwell, P.G., Bronk Ramsey, C. et al. (2020) The IntCal20 Northern Hemisphere radiocarbon age calibration curve (0–55 cal kBP). *Radiocarbon*, 62(4), 725–757. Available at: https://doi.org/10. 1017/RDC.2020.41
- Rigaud, J.P. (2008) Les industries lithiques du Gravettien du nord de l'Aquitaine dans leur cadre chronologique. *Paléo*, 20, 381–398.
- Stevens, R.E. & Hedges, R.E.M. (2004) Carbon and nitrogen stable isotope analysis of northwest European horse bone and tooth collagen, 40,000 BP–present: Palaeoclimatic interpretations. *Quaternary Science Reviews*, 23(7-8), 977–991. Available at: https://doi. org/10.1016/j.quascirev.2003.06.024
- Stevens, R.E., Hermoso-Buxán, X.L., Marín-Arroyo, A.B., González-Morales, M.R. & Straus, L.G. (2014) Investigation of Late Pleistocene and Early Holocene palaeoenvironmental change at El Mirón cave (Cantabria, Spain): Insights from carbon and nitrogen isotope analyses of red deer. *Palaeogeography, Palaeoclimatology, Palaeoecology*, 414, 46–60.
- Stevens, R.E., Jacobi, R., Street, M., Germonpré, M., Conard, N.J., Münzel, S.C. et al. (2008) Nitrogen isotope analyses of reindeer (*Rangifer tarandus*), 45,000 BP to 9,000 BP: Palaeoenvironmental reconstructions. *Palaeogeography, Palaeoclimatology, Palaeoecology*, 262(1-2), 32–45.
- Surmely, F. (1998) Découverte d'un important gisement de plein-air du Magdalénien final:" Le Pont-de-Longues" (Les Martres-de-Veyre, Puy-de-Dôme). Bull. Soc. Préhist. Fr, 95(4), 449–456.
- Surmely, F. (2000) Le peuplement magdalénien de l'Auvergne. *Mém. Soc. Préhist. Fr.* 28, 165–175.
- Surmely, F., Boudon, P., Briot, D. & Pin, C. (2008) La diffusion des silex crétacés dans le centre du Massif central durant la préhistoire (Paléolithique, Mésolithique, Néolithique). Contribution à l'étude de la circulation des matières premières lithiques sur de longues distances. *Paléo*, 20, 115–144.

- Surmely, F. & Hays, M. (2011) Nouvelles données sur les industries lithiques des niveaux protomagdaléniens du site du Blot (Cerzat, Haute-Loire). Mém. Soc. Préhist. Fr., 52, 111–127.
- Vercoutère, C., Crépin, L., Drucker, D.G., Chiotti, L., Henry-Gambier, D. & Nespoulet, R. (2014) Deer (*Rangifer tarandus* and Cervus elaphus) remains from the Final Gravettian of the Abri Pataud and their importance to humans. In Baker, K., Carden, R. & Madwick, R., eds *Deer and people*. Oxford: Oxbow Books. pp. 145–158.
- Vernet, G. (2013) La séquence sédimentaire des Gravanches/Gerzat: enregistrement d'événements «catastrophiques» à valeur chronologique en Limagne d'Auvergne (Massif Central, France). *Quaternaire*, 24(2), 99–107.
- Zilhão, J., d'Errico, F., Bordes, J.G., Lenoble, A., Texier, J.P. & Rigaud, J.P. (2008) Grotte des Fées (Châtelperron): History of Research, Stratigraphy, Dating, and Archaeology of the Châtelperronean Type-Site. *PaleoAnthropology*, 2008, 1–42.